

VANECK VECTORS®

Africa Index ETF	$AFK^{\mathbb{R}}$
Brazil Small-Cap ETF	BRF®
Egypt Index ETF	EGPT®
India Growth Leaders ETF	GLIN
Indonesia Index ETF	$IDX^{ ext{@}}$
Israel ETF	ISRA™
Russia ETF	RSX [®]
Russia Small-Cap ETF	RSXJ [®]
Vietnam ETF	VNM^{\otimes}

Principal U.S. Listing Exchange for AFK, BRF, EGPT, GLIN, IDX and ISRA: NYSE Arca, Inc.

Principal U.S. Listing Exchange for RSX, RSXJ and VNM: Cboe BZX Exchange, Inc.

The U.S. Securities and Exchange Commission ("SEC") has not approved or disapproved these securities or passed upon the accuracy or adequacy of this Prospectus. Any representation to the contrary is a criminal offense.

TABLE OF CONTENTS

VanEck Vectors Africa Index ETF	1
VanEck Vectors Brazil Small-Cap ETF	8
VanEck Vectors Egypt Index ETF	14
VanEck Vectors India Growth Leaders ETF	21
VanEck Vectors Indonesia Index ETF	28
VanEck Vectors Israel ETF	34
VanEck Vectors Russia ETF	40
VanEck Vectors Russia Small-Cap ETF	47
VanEck Vectors Vietnam ETF	54
Summary Information about Purchases and Sales of Fund Shares, Taxes and Payments to Broker- Dealers and Other Financial Intermediaries	61
Additional Information About the Funds' Investment Strategies and Risks	62
Tax Advantaged Product Structure	83
Portfolio Holdings	83
Management of the Funds	84
Portfolio Managers	84
Shareholder Information	85
Index Providers	93
MVIS® GDP Africa Index	94
MVIS® Brazil Small-Cap Index	95
MVIS® Egypt Index	96
MarketGrader India All-Cap Growth Leaders Index	97
MVIS® Indonesia Index	98
BlueStar Israel Global Index®	99
MVIS® Russia Index	100
MVIS® Russia Small-Cap Index	101
MVIS® Vietnam Index	102
License Agreements and Disclaimers	103
Financial Highlights	105
Premium/Discount Information	113
General Information	113

SUMMARY INFORMATION

INVESTMENT OBJECTIVE

VanEck Vectors® Africa Index ETF (the "Fund") seeks to replicate as closely as possible, before fees and expenses, the price and yield performance of the MVIS® GDP Africa Index (the "Africa Index").

FUND FEES AND EXPENSES

The following tables describe the fees and expenses that you may pay if you buy and hold shares of the Fund ("Shares").

Shareholder Fees (fees paid directly from your investment)

None

Annual Fund Operating Expenses

(expenses that you pay each year as a percentage of the value of your investment)

Management Fee	0.50%
Other Expenses ^(a)	0.36%
Total Annual Fund Operating Expenses ^(b)	0.86%
Fee Waivers and Expense Reimbursement(a)(b)	-0.07%
Total Annual Fund Operating Expenses After Fee Waivers and Expense Reimbursement ⁽⁵⁾	0.79%

⁽a) Other Expenses and Fee Waivers and Expense Reimbursement have been restated to reflect current fees.

EXPENSE EXAMPLE

This example is intended to help you compare the cost of investing in the Fund with the cost of investing in other funds. This example does not take into account brokerage commissions that you pay when purchasing or selling Shares of the Fund.

The example assumes that you invest \$10,000 in the Fund for the time periods indicated and then redeem all of your Shares at the end of those periods. The example also assumes that your investment has a 5% annual return and that the Fund's operating expenses remain the same (except that the example incorporates the fee waivers and/or expense reimbursement arrangement for only the first year). Although your actual costs may be higher or lower, based on these assumptions, your costs would be:

EXPENSES
\$81
\$267 \$470 \$1,054
\$470
\$1,054

PORTFOLIO TURNOVER

The Fund will pay transaction costs, such as commissions, when it purchases and sells securities (or "turns over" its portfolio). A higher portfolio turnover will cause the Fund to incur additional transaction costs and may result in higher taxes when Fund Shares are held in a taxable account. These costs, which are not reflected in annual fund operating expenses or in the example, may affect the Fund's performance. During the most recent fiscal year, the Fund's portfolio turnover rate was 46% of the average value of its portfolio.

PRINCIPAL INVESTMENT STRATEGIES

The Fund normally invests at least 80% of its total assets in securities that comprise the Fund's benchmark index. The Africa Index includes securities of African companies. African companies generally include local listings of companies that are incorporated in Africa and listings of companies incorporated outside of Africa but that have at least 50% of their revenues/related assets in Africa. Such companies may include small- and medium-capitalization companies. Subject to country and issuer limitations, the country weightings in the Africa Index are based on their relative gross domestic product ("GDP") weights as compared to all other countries represented in the Africa Index. As of December 31, 2019, the Africa Index included 80 securities of companies with a market capitalization range of between approximately \$999.4 million and \$72.8 billion and a weighted average market

1

⁽b) Van Eck Associates Corporation (the "Adviser") has agreed to waive fees and/or pay Fund expenses to the extent necessary to prevent the operating expenses of the Fund (excluding acquired fund fees and expenses, interest expense, trading expenses, taxes and extraordinary expenses) from exceeding 0.78% of the Fund's average daily net assets per year until at least May 1, 2021. During such time, the expense limitation is expected to continue until the Fund's Board of Trustees acts to discontinue all or a portion of such expense limitation.

capitalization of \$14.1 billion. These amounts are subject to change. The Fund's 80% investment policy is non-fundamental and may be changed without shareholder approval upon 60 days' prior written notice to shareholders.

The Fund, using a "passive" or indexing investment approach, attempts to approximate the investment performance of the Africa Index by investing in a portfolio of securities that generally replicates the Africa Index. Unlike many investment companies that try to "beat" the performance of a benchmark index, the Fund does not try to "beat" the Africa Index and does not seek temporary defensive positions when markets decline or appear overvalued. Indexing may eliminate the chance that the Fund will substantially outperform the Africa Index but also may reduce some of the risks of active management, such as poor security selection. Under various circumstances or under certain market conditions, it may not be possible or practicable to purchase all of the securities in the Africa Index or in the weighting of such securities in the Africa Index. In these cases, the Fund may purchase a sample of securities in the Africa Index or underweight or overweight a security in the Africa Index.

The Fund may concentrate its investments in a particular industry or group of industries to the extent that the Africa Index concentrates in an industry or group of industries. As of December 31, 2019, the Fund was concentrated in the financials sector, and each of the basic materials, communication services and consumer discretionary sectors represented a significant portion of the Fund.

PRINCIPAL RISKS OF INVESTING IN THE FUND

Investors in the Fund should be willing to accept a high degree of volatility in the price of the Fund's Shares and the possibility of significant losses. An investment in the Fund involves a substantial degree of risk. An investment in the Fund is not a deposit with a bank and is not insured or guaranteed by the Federal Deposit Insurance Corporation or any other government agency. Therefore, you should consider carefully the following risks before investing in the Fund, each of which could significantly and adversely affect the value of an investment in the Fund.

Special Risk Considerations of Investing in African Issuers. Investments in securities of African issuers, including issuers outside of Africa that generate significant revenues from Africa, involve risks and special considerations not typically associated with investments in the U.S. securities markets. Such heightened risks include, among others, expropriation and/or nationalization of assets, restrictions on and government intervention in international trade, confiscatory taxation, political instability, including authoritarian and/or military involvement in governmental decision making, armed conflict, terrorism, infectious disease outbreak, strained international relations related to border disputes, the impact on the economy as a result of civil war, and social instability as a result of religious, ethnic and/or socioeconomic unrest and, in certain countries, genocidal warfare. Unanticipated political or social developments may result in sudden and significant investment losses. Additionally, Africa is located in a part of the world that has historically been prone to natural disasters, such as droughts, and is economically sensitive to environmental events.

The securities markets in Africa are underdeveloped and are often considered to be less correlated to global economic cycles than those markets located in more developed countries or geographic regions. As a result, securities markets in Africa are subject to greater risks associated with market volatility, lower market capitalization, lower trading volume, illiquidity, inflation, greater price fluctuations, uncertainty regarding the existence of trading markets, governmental control and heavy regulation of labor and industry. There may also be a high concentration of trading volume in a small number of issuers, investors and financial intermediaries representing a limited number of sectors or industries. Moreover, trading on securities markets may be suspended altogether.

Certain economies in African countries depend to a significant degree upon exports of primary commodities such as agricultural products, gold, silver, copper, diamonds and oil. These economies therefore are vulnerable to changes in commodity prices, which in turn may be affected by a variety of factors.

Certain governments in Africa may restrict or control to varying degrees the ability of foreign investors to invest in securities of issuers located or operating in those countries. These restrictions and/or controls may at times limit or prevent foreign investment in securities of issuers located or operating in countries in Africa. Moreover, certain countries in Africa may require governmental approval or special licenses prior to investments by foreign investors and may limit the amount of investments by foreign investors in a particular industry and/or issuer and may limit such foreign investment to a certain class of securities of an issuer that may have less advantageous rights than the classes available for purchase by domiciliaries of those countries and/or impose additional taxes on foreign investors. These factors, among others, make investing in issuers located or operating in countries in Africa significantly riskier than investing in issuers located or operating in more developed countries, and any one of them could cause a decline in the value of the Fund's Shares.

There may be a risk of loss due to the imposition of restrictions on repatriation of capital invested. In addition, certain African countries have currencies pegged to the U.S. dollar. If such currency pegs are abandoned, such abandonment could cause sudden and significant currency adjustments, which could impact the Fund's investment returns in those countries. There may be limitations or delays in the convertibility or repatriation of certain African currencies, which would adversely affect the U.S. dollar value and/or liquidity of the Fund's investments denominated in such African currencies, may impair the Fund's ability to achieve its investment objective and/or may impede the Fund's ability to satisfy redemption requests in a timely manner. For these or other reasons, the Fund could seek to suspend redemptions of Creation Units (defined herein), including in the event that an emergency exists in which it is not reasonably practicable for the Fund to dispose of its securities or to determine its net asset value ("NAV").

The Fund could also, among other things, limit or suspend creations of Creation Units. During the period that creations or redemptions are affected, the Fund's shares could trade at a significant premium or discount to their NAV. In the case of a period during which creations are suspended, the Fund could experience substantial redemptions, which may exacerbate the discount to NAV at which the Fund's shares trade, cause the Fund to experience increased transaction costs, and cause the Fund to make greater taxable distributions to shareholders of the Fund. When the Fund holds illiquid investments, its portfolio may be harder to value.

Risk of Investing in Foreign Securities. Investments in the securities of foreign issuers involve risks beyond those associated with investments in U.S. securities. These additional risks include greater market volatility, the availability of less reliable financial information, higher transactional and custody costs, taxation by foreign governments, decreased market liquidity and political instability. Because certain foreign securities markets may be limited in size, the activity of large traders may have an undue influence on the prices of securities that trade in such markets. The Fund invests in securities of issuers located in countries whose economies are heavily dependent upon trading with key partners. Any reduction in this trading may have an adverse impact on the Fund's investments.

Risk of Investing in Emerging and Frontier Market Issuers. Most African countries are considered to be emerging and/or "frontier" markets. Frontier market countries generally have smaller economies and less developed capital markets than traditional emerging markets, and, as a result, the risks of investing in frontier market countries are magnified. Investments in securities of emerging and frontier market issuers are exposed to a number of risks that may make these investments volatile in price or difficult to trade. Emerging and/or frontier markets are more likely than developed markets to experience problems with the clearing and settling of trades, as well as the holding of securities by local banks, agents and depositories. Political risks may include unstable governments, nationalization, restrictions on foreign ownership, laws that prevent investors from getting their money out of a country and legal systems that do not protect property rights as well as the laws of the United States. Market risks may also include economies that concentrate in only a few industries, securities issues that are held by only a few investors, liquidity issues and limited trading capacity in local exchanges and the possibility that markets or issues may be manipulated by foreign nationals who have inside information.

Foreign Currency Risk. Because the Fund's assets may be invested in securities denominated in foreign currencies, the proceeds received by the Fund from these investments will generally be in foreign currencies. The Fund's exposure to foreign currencies and changes in the value of foreign currencies versus the U.S. dollar may result in reduced returns for the Fund, and the value of certain foreign currencies may be subject to a high degree of fluctuation. Moreover, the Fund may incur costs in connection with conversions between U.S. dollars and foreign currencies.

Risk of Investing in Depositary Receipts. The Fund may invest in depositary receipts which involve similar risks to those associated with investments in foreign securities. Depositary receipts are receipts listed on U.S. or foreign exchanges issued by banks or trust companies that entitle the holder to all dividends and capital gains that are paid out on the underlying foreign shares. Investments in depositary receipts may be less liquid than the underlying shares in their primary trading market and, if not included in the Africa Index, may negatively affect the Fund's ability to replicate the performance of the Africa Index.

Risk of Investing in the Basic Materials Sector. The Fund will be sensitive to, and its performance may depend to a greater extent on, the overall condition of the basic materials sector. Companies engaged in the production and distribution of basic materials may be adversely affected by changes in world events, political and economic conditions, energy conservation, environmental policies, commodity price volatility, changes in exchange rates, imposition of import controls, increased competition, depletion of resources and labor relations.

Risk of Investing in the Communication Services Sector. The Fund will be sensitive to, and its performance may depend to a greater extent on, the overall condition of the communication services sector. Companies in the communication services sector may be affected by industry competition, substantial capital requirements, government regulations and obsolescence of communications products and services due to technological advancement.

Risk of Investing in the Consumer Discretionary Sector. The Fund will be sensitive to, and its performance may depend to a greater extent on, the overall condition of the consumer discretionary sector. Companies engaged in the consumer discretionary sector are subject to fluctuations in supply and demand. These companies may also be adversely affected by changes in consumer spending as a result of world events, political and economic conditions, commodity price volatility, changes in exchange rates, imposition of import controls, increased competition, depletion of resources and labor relations.

Risk of Investing in the Financials Sector. The Fund will be sensitive to, and its performance may depend to a greater extent on, the overall condition of the financials sector. Companies in the financials sector may be subject to extensive government regulation that affects the scope of their activities, the prices they can charge and the amount of capital they must maintain. The profitability of companies in the financials sector may be adversely affected by increases in interest rates, by loan losses, which usually increase in economic downturns, and by credit rating downgrades. In addition, the financials sector has undergone, and may continue to undergo, changes, including continuing consolidations, development of new products and structures and changes to its regulatory framework. Furthermore, some companies in the financials sector perceived as benefiting from government intervention in the past may be subject to future government-imposed restrictions on their businesses or face

increased government involvement in their operations. Increased government involvement in the financials sector, including measures such as taking ownership positions in financial institutions, could result in a dilution of the Fund's investments in financial institutions.

Risk of Investing in Small- and Medium-Capitalization Companies. Small- and medium-capitalization companies may be more volatile and more likely than large-capitalization companies to have narrower product lines, fewer financial resources, less management depth and experience and less competitive strength. In addition, these companies often have greater price volatility, lower trading volume and less liquidity than larger more established companies. Returns on investments in securities of small- and medium-capitalization companies could trail the returns on investments in securities of large-capitalization companies.

Risk of Cash Transactions. Unlike other exchange-traded funds ("ETFs"), the Fund expects to effect its creations and redemptions partially for in-kind securities and partially for cash, rather than wholly for in-kind securities. Therefore, it may be required to sell portfolio securities and subsequently incur brokerage costs and/or recognize gains or losses on such sales that the Fund might not have recognized if it were to distribute portfolio securities in kind. As such, investments in Shares may be less taxefficient than an investment in a conventional ETF.

Equity Securities Risk. The value of the equity securities held by the Fund may fall due to general market and economic conditions, perceptions regarding the markets in which the issuers of securities held by the Fund participate, or factors relating to specific issuers in which the Fund invests. Equity securities are subordinated to preferred securities and debt in a company's capital structure with respect to priority in right to a share of corporate income, and therefore will be subject to greater dividend risk than preferred securities or debt instruments. In addition, while broad market measures of equity securities have historically generated higher average returns than fixed income securities, equity securities have generally also experienced significantly more volatility in those returns, although under certain market conditions fixed income securities may have comparable or greater price volatility.

Market Risk. The prices of the securities in the Fund are subject to the risks associated with investing in the securities market, including general economic conditions, sudden and unpredictable drops in value, exchange trading suspensions and closures and public health risks. These risks may be magnified if certain social, political, economic and other conditions and events (such as natural disasters, epidemics and pandemics, terrorism, conflicts and social unrest) adversely interrupt the global economy; in these and other circumstances, such events or developments might affect companies world-wide. An investment in the Fund may lose money.

Operational Risk. The Fund is exposed to operational risk arising from a number of factors, including, but not limited to, human error, processing and communication errors, errors of the Fund's service providers, counterparties or other third parties, failed or inadequate processes and technology or system failures.

Index Tracking Risk. The Fund's return may not match the return of the Africa Index for a number of reasons. For example, the Fund incurs a number of operating expenses, including taxes, not applicable to the Africa Index and incurs costs associated with buying and selling securities, especially when rebalancing the Fund's securities holdings to reflect changes in the composition of the Africa Index and raising cash to meet redemptions or deploying cash in connection with newly created Creation Units, which are not factored into the return of the Africa Index. Transaction costs, including brokerage costs, will decrease the Fund's NAV to the extent not offset by the transaction fee payable by an Authorized Participant ("AP"). Market disruptions and regulatory restrictions could have an adverse effect on the Fund's ability to adjust its exposure to the required levels in order to track the Africa Index. Errors in the Africa Index data, the Africa Index computations and/or the construction of the Africa Index in accordance with its methodology may occur from time to time and may not be identified and corrected by the Africa Index provider for a period of time or at all, which may have an adverse impact on the Fund and its shareholders. Shareholders should understand that any gains from the Africa Index provider's errors will be kept by the Fund and its shareholders and any losses or costs resulting from the Africa Index provider's errors will be borne by the Fund and its shareholders. When the Africa Index is rebalanced and the Fund in turn rebalances its portfolio to attempt to increase the correlation between the Fund's portfolio and the Africa Index, any transaction costs and market exposure arising from such portfolio rebalancing will be borne directly by the Fund and its shareholders. Apart from scheduled rebalances, the Africa Index provider or its agents may carry out additional ad hoc rebalances to the Africa Index. Therefore, errors and additional ad hoc rebalances carried out by the Africa Index provider or its agents to the Africa Index may increase the costs to and the tracking error risk of the Fund. In addition, the Fund may not be fully invested at times either as a result of cash flows into the Fund or reserves of cash held by the Fund to meet redemptions or pay expenses. In addition, the Fund may not invest in certain securities included in the Africa Index, or invest in them in the exact proportions in which they are represented in the Africa Index. The Fund's performance may also deviate from the return of the Africa Index due to legal restrictions or limitations imposed by the governments of certain countries, certain listing standards of the Fund's listing exchange (the "Exchange"), a lack of liquidity on stock exchanges in which such securities trade, potential adverse tax consequences or other regulatory reasons (such as diversification requirements). Additionally, the Fund may not invest in certain securities included in the Africa Index due to limitations or delays in the convertibility or repatriation of local currencies. The Fund may value certain of its investments and/or other assets based on fair value prices. To the extent the Fund calculates its NAV based on fair value prices and the value of the Africa Index is based on securities' closing prices on local foreign markets (i.e., the value of the Africa Index is not based on fair value prices), the Fund's ability to track the Africa Index may be adversely affected. In

addition, any issues the Fund encounters with regard to currency convertibility (including the cost of borrowing funds, if any) and repatriation may also increase the index tracking risk. When markets are volatile, the ability to sell securities at fair value prices may be adversely impacted and may result in additional trading costs and/or increase the index tracking risk. The Fund may also need to rely on borrowings to meet redemptions, which may lead to increased expenses. For tax efficiency purposes, the Fund may sell certain securities, and such sale may cause the Fund to realize a loss and deviate from the performance of the Africa Index. In light of the factors discussed above, the Fund's return may deviate significantly from the return of the Africa Index. Changes to the composition of the Africa Index in connection with a rebalancing or reconstitution of the Africa Index may cause the Fund to experience increased volatility, during which time the Fund's index tracking risk may be heightened.

Authorized Participant Concentration Risk. The Fund may have a limited number of financial institutions that act as APs, none of which are obligated to engage in creation and/or redemption transactions. To the extent that those APs exit the business, or are unable to or choose not to process creation and/or redemption orders, and no other AP is able to step forward to create and redeem, there may be a significantly diminished trading market for Shares or Shares may trade like closed-end funds at a discount (or premium) to NAV and possibly face trading halts and/or de-listing. The AP concentration risk may be heightened in scenarios where APs have limited or diminished access to the capital required to post collateral.

No Guarantee of Active Trading Market. While Shares are listed on the Exchange, there can be no assurance that an active trading market for the Shares will be maintained. Further, secondary markets may be subject to irregular trading activity, wide bid/ask spreads and extended trade settlement periods in times of market stress because market makers and APs may step away from making a market in the Shares and in executing creation and redemption orders, which could cause a material deviation in the Fund's market price from its NAV.

Trading Issues. Trading in Shares on the Exchange may be halted due to market conditions or for reasons that, in the view of the Exchange, make trading in Shares inadvisable. In addition, trading in Shares on the Exchange is subject to trading halts caused by extraordinary market volatility pursuant to the Exchange's "circuit breaker" rules. There can be no assurance that the requirements of the Exchange necessary to maintain the listing of the Fund will continue to be met or will remain unchanged.

Passive Management Risk. An investment in the Fund involves risks similar to those of investing in any fund invested in equity securities traded on an exchange, such as market fluctuations caused by such factors as economic and political developments, changes in interest rates and perceived trends in security prices. However, because the Fund is not "actively" managed, unless a specific security is removed from the Africa Index, the Fund generally would not sell a security because the security's issuer was in financial trouble. Additionally, unusual market conditions may cause the Africa Index provider to postpone a scheduled rebalance or reconstitution, which could cause the Africa Index to vary from its normal or expected composition. Therefore, the Fund's performance could be lower than funds that may actively shift their portfolio assets to take advantage of market opportunities or to lessen the impact of a market decline or a decline in the value of one or more issuers.

Fund Shares Trading, Premium/Discount Risk and Liquidity of Fund Shares. The market price of the Shares may fluctuate in response to the Fund's NAV, the intraday value of the Fund's holdings and supply and demand for Shares. The Adviser cannot predict whether Shares will trade above, below, or at their most recent NAV. Disruptions to creations and redemptions, the existence of market volatility or potential lack of an active trading market for Shares (including through a trading halt), as well as other factors, may result in Shares trading at a significant premium or discount to NAV or to the intraday value of the Fund's holdings. If a shareholder purchases Shares at a time when the market price is at a premium to the NAV or sells Shares at a time when the market price is at a discount to the NAV, the shareholder may pay significantly more or receive significantly less than the underlying value of the Shares that were bought or sold or the shareholder may be unable to sell his or her Shares. The securities held by the Fund may be traded in markets that close at a different time than the Exchange. Liquidity in those securities may be reduced after the applicable closing times. Accordingly, during the time when the Exchange is open but after the applicable market closing, fixing or settlement times, bid-ask spreads on the Exchange and the resulting premium or discount to the Shares' NAV may widen. Additionally, in stressed market conditions, the market for the Fund's Shares may become less liquid in response to deteriorating liquidity in the markets for the Fund's underlying portfolio holdings. There are various methods by which investors can purchase and sell Shares. Investors should consult their financial intermediaries before purchasing or selling Shares of the Fund.

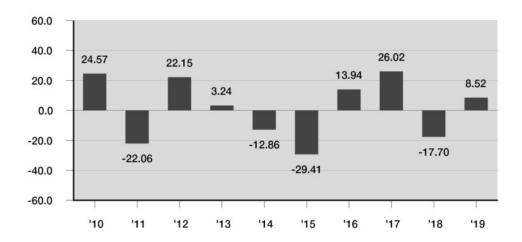
Concentration Risk. The Fund's assets may be concentrated in a particular sector or sectors or industry or group of industries to the extent the Africa Index concentrates in a particular sector or sectors or industry or group of industries. To the extent that the Fund is concentrated in a particular sector or sectors or industry or group of industries, the Fund will be subject to the risk that economic, political or other conditions that have a negative effect on those sectors and/or industries may negatively impact the Fund to a greater extent than if the Fund's assets were invested in a wider variety of sectors or industries.

PERFORMANCE

The bar chart that follows shows how the Fund performed for the calendar years shown. The table below the bar chart shows the Fund's average annual returns (before and after taxes). The bar chart and table provide an indication of the risks of investing in the Fund by comparing the Fund's performance from year to year and by showing how the Fund's average annual returns for the one year, five year, ten year and/or since inception periods, as applicable, compared with the Fund's benchmark index and a broad measure of market performance. Prior to June 24, 2013, the Fund sought to replicate as closely as possible, before fees and expenses, the price and yield performance of the Dow Jones Titans IndexSM (the "Prior Index"). Therefore, performance information

prior to June 24, 2013 reflects the performance of the Fund while seeking to track the Prior Index. All returns assume reinvestment of dividends and distributions. The Fund's past performance (before and after taxes) is not necessarily indicative of how the Fund will perform in the future. Updated performance information is available online at www.vaneck.com.

Annual Total Returns (%)—Calendar Years



Best Quarter: 15.30% 3Q '10 **Worst Quarter:** -18.75% 3Q '15

Average Annual Total Returns for the Periods Ended December 31, 2019

The after-tax returns presented in the table below are calculated using the highest historical individual federal marginal income tax rates and do not reflect the impact of state and local taxes. Your actual after-tax returns will depend on your specific tax situation and may differ from those shown below. After-tax returns are not relevant to investors who hold Shares of the Fund through tax-deferred arrangements, such as 401(k) plans or individual retirement accounts.

	Past One Year	Past Five Years	Past Ten Years
VanEck Vectors Africa Index ETF (return before taxes)	8.52%	-1.97%	-0.35%
VanEck Vectors Africa Index ETF (return after taxes on distributions)	6.49%	-2.75%	-1.08%
VanEck Vectors Africa Index ETF (return after taxes on distributions	5.63%	-1.62%	-0.32%
and sale of Fund Shares)			
MVIS GDP Africa Index (reflects no deduction for fees, expenses	8.76%	-0.86%	0.78%
or taxes, except withholding taxes)*			
S&P 500® Index (reflects no deduction for fees, expenses or taxes)	31.49%	11.70%	13.56%

Prior to June 24, 2013, the Fund sought to replicate as closely as possible, before fees and expenses, the price and yield performance of the Prior Index. Therefore, performance information prior to June 24, 2013 reflects the performance of the Fund while seeking to track the Prior Index. Prior to June 24, 2013, index data reflects that of the Prior Index. From June 24, 2013, the index data reflects that of the Africa Index.

See "License Agreements and Disclaimers" for important information about the Fund's benchmark index.

PORTFOLIO MANAGEMENT

Investment Adviser. Van Eck Associates Corporation.

Portfolio Managers. The following individuals are jointly and primarily responsible for the day-to-day management of the Fund's portfolio:

Title with Adviser	Date Began Managing the Fund
Portfolio Manager	July 2008
Portfolio Manager	March 2018
	Portfolio Manager

PURCHASE AND SALE OF FUND SHARES

For important information about the purchase and sale of Fund Shares, tax information and payments to broker-dealers and other financial intermediaries, please turn to the "Summary Information About Purchases and Sales of Fund Shares, Taxes and Payments to Broker-Dealers and Other Financial Intermediaries" section of this Prospectus.

SUMMARY INFORMATION

INVESTMENT OBJECTIVE

VanEck Vectors® Brazil Small-Cap ETF (the "Fund") seeks to replicate as closely as possible, before fees and expenses, the price and yield performance of the MVIS® Brazil Small-Cap Index (the "Brazil Small-Cap Index").

FUND FEES AND EXPENSES

The following tables describe the fees and expenses that you may pay if you buy and hold shares of the Fund ("Shares").

Shareholder Fees (fees paid directly from your investment) None

Annual Fund Operating Expenses

(expenses that you pay each year as a percentage of the value of your investment)

Management Fee	0.50%
Other Expenses	0.23%
Total Annual Fund Operating Expenses ^{a)}	0.73%
Fee Waivers and Expense Reimbursement ^(a)	-0.10%
Total Annual Fund Operating Expenses After Fee Waivers and Expense Reimbursement [®]	0.63%

⁽a) Van Eck Associates Corporation (the "Adviser") has agreed to waive fees and/or pay Fund expenses to the extent necessary to prevent the operating expenses of the Fund (excluding acquired fund fees and expenses, interest expense, trading expenses, taxes and extraordinary expenses) from exceeding 0.59% of the Fund's average daily net assets per year until at least May 1, 2021. During such time, the expense limitation is expected to continue until the Fund's Board of Trustees acts to discontinue all or a portion of such expense limitation.

EXPENSE EXAMPLE

This example is intended to help you compare the cost of investing in the Fund with the cost of investing in other funds. This example does not take into account brokerage commissions that you pay when purchasing or selling Shares of the Fund.

The example assumes that you invest \$10,000 in the Fund for the time periods indicated and then redeem all of your Shares at the end of those periods. The example also assumes that your investment has a 5% annual return and that the Fund's operating expenses remain the same (except that the example incorporates the fee waivers and/or expense reimbursement arrangement for only the first year). Although your actual costs may be higher or lower, based on these assumptions, your costs would be:

YEAR	FYDENCE
YEAR	EXPENSES
1	\$64
3	\$223
5	\$64 \$223 \$396 \$897
10	\$897

PORTFOLIO TURNOVER

The Fund will pay transaction costs, such as commissions, when it purchases and sells securities (or "turns over" its portfolio). A higher portfolio turnover will cause the Fund to incur additional transaction costs and may result in higher taxes when Fund Shares are held in a taxable account. These costs, which are not reflected in annual fund operating expenses or in the example, may affect the Fund's performance. During the most recent fiscal year, the Fund's portfolio turnover rate was 38% of the average value of its portfolio.

PRINCIPAL INVESTMENT STRATEGIES

The Fund normally invests at least 80% of its total assets in securities that comprise the Fund's benchmark index. The Brazil Small-Cap Index includes securities of Brazilian small-capitalization companies. A company is generally considered to be a Brazilian company if it is incorporated in Brazil or is incorporated outside of Brazil but has at least 50% of its revenues/related assets in Brazil. As of December 31, 2019, the Brazil Small-Cap Index included 66 securities of companies with a market capitalization range of between approximately \$406.1 million and \$3.4 billion and a weighted average market capitalization of \$2.0 billion. These amounts are subject to change. The Fund's 80% investment policy is non-fundamental and may be changed without shareholder approval upon 60 days' prior written notice to shareholders.

The Fund, using a "passive" or indexing investment approach, attempts to approximate the investment performance of the Brazil Small-Cap Index by investing in a portfolio of securities that generally replicates the Brazil Small-Cap Index. Unlike many investment companies that try to "beat" the performance of a benchmark index, the Fund does not try to "beat" the Brazil Small-Cap Index and does not seek temporary defensive positions when markets decline or appear overvalued. Indexing may eliminate the chance that the Fund will substantially outperform the Brazil Small-Cap Index but also may reduce some of the risks of active management, such as poor security selection.

The Fund may concentrate its investments in a particular industry or group of industries to the extent that the Brazil Small-Cap Index concentrates in an industry or group of industries. As of December 31, 2019, each of the basic materials, consumer discretionary and utilities sectors represented a significant portion of the Fund.

PRINCIPAL RISKS OF INVESTING IN THE FUND

Investors in the Fund should be willing to accept a high degree of volatility in the price of the Fund's Shares and the possibility of significant losses. An investment in the Fund involves a substantial degree of risk. An investment in the Fund is not a deposit with a bank and is not insured or guaranteed by the Federal Deposit Insurance Corporation or any other government agency. Therefore, you should consider carefully the following risks before investing in the Fund, each of which could significantly and adversely affect the value of an investment in the Fund.

Special Risk Considerations of Investing in Brazilian Issuers. Investments in securities of Brazilian issuers, including issuers located outside of Brazil that generate significant revenues from Brazil, involve risks and special considerations not typically associated with investments in the U.S. securities markets. The Brazilian economy has been characterized by frequent, and occasionally drastic, interventions by the Brazilian government, including the imposition of wage and price controls, exchange controls, limiting imports, blocking access to bank accounts and other measures. The Brazilian government has often changed monetary, taxation, credit, trade and other policies to influence the core of Brazili's economy. Actions taken by the Brazilian government concerning the economy may have significant effects on Brazilian companies and on market conditions and prices of Brazilian securities. Brazil's economy may be subject to sluggish economic growth due to, among other things, weak consumer spending, political turmoil, high rates of inflation and low commodity prices. Brazil suffers from chronic structural public sector deficits. The Brazilian government has privatized certain entities, which have suffered losses due to, among other things, the inability to adjust to a competitive environment.

The market for Brazilian securities is directly influenced by the flow of international capital, and economic and market conditions of certain countries, especially emerging market countries. As a result, adverse economic conditions or developments in other emerging market countries have at times significantly affected the availability of credit in the Brazilian economy and resulted in considerable outflows of funds and declines in the amount of foreign currency invested in Brazil.

Investments in Brazilian securities may be subject to certain restrictions on foreign investment. Brazilian law provides that whenever a serious imbalance in Brazil's balance of payments exists or is anticipated, the Brazilian government may impose temporary restrictions on the remittance to foreign investors of the proceeds of their investment in Brazil and on the conversion of the Brazilian real into foreign currency.

Brazil has historically experienced high rates of inflation and a high level of debt, each of which may constrain economic growth. Brazil suffers from high levels of corruption, crime and income disparity. The Brazilian economy is also heavily dependent upon commodity prices and international trade. Unanticipated political or social developments may result in sudden and significant investment losses. An increase in prices for commodities, such as petroleum, the depreciation of the Brazilian real and future governmental measures seeking to maintain the value of the Brazilian real in relation to the U.S. dollar, may trigger increases in inflation in Brazil and may slow the rate of growth of the Brazilian economy. Conversely, appreciation of the Brazilian real relative to the U.S. dollar may lead to the deterioration of Brazil's current account and balance of payments as well as limit the growth of exports.

Risk of Investing in Foreign Securities. Investments in the securities of foreign issuers involve risks beyond those associated with investments in U.S. securities. These additional risks include greater market volatility, the availability of less reliable financial information, higher transactional and custody costs, taxation by foreign governments, decreased market liquidity and political instability. Because certain foreign securities markets may be limited in size, the activity of large traders may have an undue influence on the prices of securities that trade in such markets. The Fund invests in securities of issuers located in countries whose economies are heavily dependent upon trading with key partners. Any reduction in this trading may have an adverse impact on the Fund's investments.

Risk of Investing in Emerging Market Issuers. Investments in securities of emerging market issuers are exposed to a number of risks that may make these investments volatile in price or difficult to trade. Emerging markets are more likely than developed markets to experience problems with the clearing and settling of trades, as well as the holding of securities by local banks, agents and depositories. Political risks may include unstable governments, nationalization, restrictions on foreign ownership, laws that prevent investors from getting their money out of a country and legal systems that do not protect property rights as well as the laws of the United States. Market risks may also include economies that concentrate in only a few industries, securities issues that

are held by only a few investors, liquidity issues and limited trading capacity in local exchanges and the possibility that markets or issues may be manipulated by foreign nationals who have inside information.

Foreign Currency Risk. Because the Fund's assets may be invested in securities denominated in foreign currencies, the proceeds received by the Fund from these investments will generally be in foreign currencies. The Fund's exposure to foreign currencies and changes in the value of foreign currencies versus the U.S. dollar may result in reduced returns for the Fund, and the value of certain foreign currencies may be subject to a high degree of fluctuation. Moreover, the Fund may incur costs in connection with conversions between U.S. dollars and foreign currencies.

Risk of Investing in Depositary Receipts. The Fund may invest in depositary receipts which involve similar risks to those associated with investments in foreign securities. Depositary receipts are receipts listed on U.S. or foreign exchanges issued by banks or trust companies that entitle the holder to all dividends and capital gains that are paid out on the underlying foreign shares. Investments in depositary receipts may be less liquid than the underlying shares in their primary trading market and, if not included in the Brazil Small-Cap Index, may negatively affect the Fund's ability to replicate the performance of the Brazil Small-Cap Index.

Risk of Investing in the Basic Materials Sector. The Fund will be sensitive to, and its performance may depend to a greater extent on, the overall condition of the basic materials sector. Companies engaged in the production and distribution of basic materials may be adversely affected by changes in world events, political and economic conditions, energy conservation, environmental policies, commodity price volatility, changes in exchange rates, imposition of import controls, increased competition, depletion of resources and labor relations.

Risk of Investing in the Consumer Discretionary Sector. The Fund will be sensitive to, and its performance may depend to a greater extent on, the overall condition of the consumer discretionary sector. Companies in the consumer discretionary sector are subject to fluctuations in supply and demand. These companies may also be adversely affected by changes in consumer spending as a result of world events, political and economic conditions, commodity price volatility, changes in exchange rates, imposition of import controls, increased competition, depletion of resources and labor relations.

Risk of Investing in the Utilities Sector. The Fund will be sensitive to, and its performance may depend to a greater extent on, the overall condition of the utilities sector. Companies in the utilities sector may be adversely affected by changes in exchange rates, domestic and international competition, difficulty in raising adequate amounts of capital and governmental limitation on rates charged to customers.

Risk of Investing in Small-Capitalization Companies. Small-capitalization companies may be more volatile and more likely than medium- and large-capitalization companies to have narrower product lines, fewer financial resources, less management depth and experience and less competitive strength. In addition, these companies often have greater price volatility, lower trading volume and less liquidity than larger more established companies. Returns on investments in securities of small-capitalization companies could trail the returns on investments in securities of medium-capitalization and large-capitalization companies.

Risk of Cash Transactions. Unlike other exchange-traded funds ("ETFs"), the Fund expects to effect its creations and redemptions partially for in-kind securities and principally for cash, rather than wholly for in-kind securities. Therefore, it may be required to sell portfolio securities and subsequently incur brokerage costs and/or recognize gains or losses on such sales that the Fund might not have recognized if it were to distribute portfolio securities in kind. As such, investments in Shares may be less taxefficient than an investment in a conventional ETF.

Equity Securities Risk. The value of the equity securities held by the Fund may fall due to general market and economic conditions, perceptions regarding the markets in which the issuers of securities held by the Fund participate, or factors relating to specific issuers in which the Fund invests. Equity securities are subordinated to preferred securities and debt in a company's capital structure with respect to priority in right to a share of corporate income, and therefore will be subject to greater dividend risk than preferred securities or debt instruments. In addition, while broad market measures of equity securities have historically generated higher average returns than fixed income securities, equity securities have generally also experienced significantly more volatility in those returns, although under certain market conditions fixed income securities may have comparable or greater price volatility.

Market Risk. The prices of the securities in the Fund are subject to the risks associated with investing in the securities market, including general economic conditions, sudden and unpredictable drops in value, exchange trading suspensions and closures and public health risks. These risks may be magnified if certain social, political, economic and other conditions and events (such as natural disasters, epidemics and pandemics, terrorism, conflicts and social unrest) adversely interrupt the global economy; in these and other circumstances, such events or developments might affect companies world-wide. An investment in the Fund may lose money.

Operational Risk. The Fund is exposed to operational risk arising from a number of factors, including, but not limited to, human error, processing and communication errors, errors of the Fund's service providers, counterparties or other third parties, failed or inadequate processes and technology or system failures.

Index Tracking Risk. The Fund's return may not match the return of the Brazil Small-Cap Index for a number of reasons. For example, the Fund incurs a number of operating expenses, including taxes, not applicable to the Brazil Small-Cap Index and incurs costs associated with buying and selling securities, especially when rebalancing the Fund's securities holdings to reflect changes in the composition of the Brazil Small-Cap Index and raising cash to meet redemptions or deploying cash in connection with newly created Creation Units (defined herein), which are not factored into the return of the Brazil Small-Cap Index. Transaction costs, including brokerage costs, will decrease the Fund's net asset value ("NAV") to the extent not offset by the transaction fee payable by an Authorized Participant ("AP"). Market disruptions and regulatory restrictions could have an adverse effect on the Fund's ability to adjust its exposure to the required levels in order to track the Brazil Small-Cap Index. Errors in the Brazil Small-Cap Index data, the Brazil Small-Cap Index computations and/or the construction of the Brazil Small-Cap Index in accordance with its methodology may occur from time to time and may not be identified and corrected by the Brazil Small-Cap Index provider for a period of time or at all, which may have an adverse impact on the Fund and its shareholders. Shareholders should understand that any gains from the Brazil Small-Cap Index provider's errors will be kept by the Fund and its shareholders and any losses or costs resulting from the Brazil Small-Cap Index provider's errors will be borne by the Fund and its shareholders. When the Brazil Small-Cap Index is rebalanced and the Fund in turn rebalances its portfolio to attempt to increase the correlation between the Fund's portfolio and the Brazil Small-Cap Index, any transaction costs and market exposure arising from such portfolio rebalancing will be borne directly by the Fund and its shareholders. Apart from scheduled rebalances, the Brazil Small-Cap Index provider or its agents may carry out additional ad hoc rebalances to the Brazil Small-Cap Index. Therefore, errors and additional ad hoc rebalances carried out by the Brazil Small-Cap Index provider or its agents to the Brazil Small-Cap Index may increase the costs to and the tracking error risk of the Fund. In addition, the Fund may not invest in certain securities included in the Brazil Small-Cap Index, or invest in them in the exact proportions in which they are represented in the Brazil Small-Cap Index. The Fund's performance may also deviate from the return of the Brazil Small-Cap Index due to legal restrictions or limitations imposed by the governments of certain countries, certain listing standards of the Fund's listing exchange (the "Exchange"), a lack of liquidity on stock exchanges in which such securities trade, potential adverse tax consequences or other regulatory reasons (such as diversification requirements). The Fund may value certain of its investments and/or other assets based on fair value prices. To the extent the Fund calculates its NAV based on fair value prices and the value of the Brazil Small-Cap Index is based on securities' closing prices on local foreign markets (i.e., the value of the Brazil Small-Cap Index is not based on fair value prices), the Fund's ability to track the Brazil Small-Cap Index may be adversely affected. In addition, any issues the Fund encounters with regard to currency convertibility (including the cost of borrowing funds, if any) and repatriation may also increase the index tracking risk. When markets are volatile, the ability to sell securities at fair value prices may be adversely impacted and may result in additional trading costs and/or increase the index tracking risk. The Fund may also need to rely on borrowings to meet redemptions, which may lead to increased expenses. For tax efficiency purposes, the Fund may sell certain securities, and such sale may cause the Fund to realize a loss and deviate from the performance of the Brazil Small-Cap Index. In light of the factors discussed above, the Fund's return may deviate significantly from the return of the Brazil Small-Cap Index. Changes to the composition of the Brazil Small-Cap Index in connection with a rebalancing or reconstitution of the Brazil Small-Cap Index may cause the Fund to experience increased volatility, during which time the Fund's index tracking risk may be heightened.

Authorized Participant Concentration Risk. The Fund may have a limited number of financial institutions that act as APs, none of which are obligated to engage in creation and/or redemption transactions. To the extent that those APs exit the business, or are unable to or choose not to process creation and/or redemption orders, and no other AP is able to step forward to create and redeem, there may be a significantly diminished trading market for Shares or Shares may trade like closed-end funds at a discount (or premium) to NAV and possibly face trading halts and/or de-listing. The AP concentration risk may be heightened in scenarios where APs have limited or diminished access to the capital required to post collateral.

No Guarantee of Active Trading Market. While Shares are listed on the Exchange, there can be no assurance that an active trading market for the Shares will be maintained. Further, secondary markets may be subject to irregular trading activity, wide bid/ask spreads and extended trade settlement periods in times of market stress because market makers and APs may step away from making a market in the Shares and in executing creation and redemption orders, which could cause a material deviation in the Fund's market price from its NAV.

Trading Issues. Trading in Shares on the Exchange may be halted due to market conditions or for reasons that, in the view of the Exchange, make trading in Shares inadvisable. In addition, trading in Shares on the Exchange is subject to trading halts caused by extraordinary market volatility pursuant to the Exchange's "circuit breaker" rules. There can be no assurance that the requirements of the Exchange necessary to maintain the listing of the Fund will continue to be met or will remain unchanged.

Passive Management Risk. An investment in the Fund involves risks similar to those of investing in any fund invested in equity securities traded on an exchange, such as market fluctuations caused by such factors as economic and political developments, changes in interest rates and perceived trends in security prices. However, because the Fund is not "actively" managed, unless a specific security is removed from the Brazil Small-Cap Index, the Fund generally would not sell a security because the security's issuer was in financial trouble. Additionally, unusual market conditions may cause the Brazil Small-Cap Index provider to postpone a scheduled rebalance or reconstitution, which could cause the Brazil Small-Cap Index to vary from its normal or expected composition. Therefore, the Fund's performance could be lower than funds that may actively shift their portfolio assets to take advantage of market opportunities or to lessen the impact of a market decline or a decline in the value of one or more issuers.

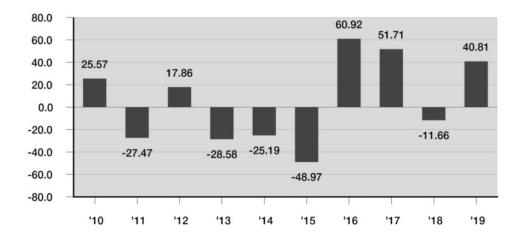
Fund Shares Trading, Premium/Discount Risk and Liquidity of Fund Shares. The market price of the Shares may fluctuate in response to the Fund's NAV, the intraday value of the Fund's holdings and supply and demand for Shares. The Adviser cannot predict whether Shares will trade above, below, or at their most recent NAV. Disruptions to creations and redemptions, the existence of market volatility or potential lack of an active trading market for Shares (including through a trading halt), as well as other factors, may result in Shares trading at a significant premium or discount to NAV or to the intraday value of the Fund's holdings. If a shareholder purchases Shares at a time when the market price is at a premium to the NAV or sells Shares at a time when the market price is at a discount to the NAV, the shareholder may pay significantly more or receive significantly less than the underlying value of the Shares that were bought or sold or the shareholder may be unable to sell his or her Shares. The securities held by the Fund may be traded in markets that close at a different time than the Exchange. Liquidity in those securities may be reduced after the applicable closing times. Accordingly, during the time when the Exchange is open but after the applicable market closing, fixing or settlement times, bid-ask spreads on the Exchange and the resulting premium or discount to the Shares' NAV may widen. Additionally, in stressed market conditions, the market for the Fund's Shares may become less liquid in response to deteriorating liquidity in the markets for the Fund's underlying portfolio holdings. There are various methods by which investors can purchase and sell Shares. Investors should consult their financial intermediaries before purchasing or selling Shares of the Fund.

Concentration Risk. The Fund's assets may be concentrated in a particular sector or sectors or industry or group of industries to the extent the Brazil Small-Cap Index concentrates in a particular sector or sectors or industry or group of industries. To the extent that the Fund is concentrated in a particular sector or sectors or industry or group of industries, the Fund will be subject to the risk that economic, political or other conditions that have a negative effect on those sectors and/or industries may negatively impact the Fund to a greater extent than if the Fund's assets were invested in a wider variety of sectors or industries.

PERFORMANCE

The bar chart that follows shows how the Fund performed for the calendar years shown. The table below the bar chart shows the Fund's average annual returns (before and after taxes). The bar chart and table provide an indication of the risks of investing in the Fund by comparing the Fund's performance from year to year and by showing how the Fund's average annual returns for the one year, five year, ten year and/or since inception periods, as applicable, compared with the Fund's benchmark index and a broad measure of market performance. All returns assume reinvestment of dividends and distributions. The Fund's past performance (before and after taxes) is not necessarily indicative of how the Fund will perform in the future. Updated performance information is available online at www.vaneck.com.

Annual Total Returns (%)—Calendar Years



 Best Quarter:
 26.74%
 3Q '17

 Worst Quarter:
 -35.49%
 3Q '15

Average Annual Total Returns for the Periods Ended December 31, 2019

The after-tax returns presented in the table below are calculated using the highest historical individual federal marginal income tax rates and do not reflect the impact of state and local taxes. Your actual after-tax returns will depend on your specific tax situation and may differ from those shown below. After-tax returns are not relevant to investors who hold Shares of the Fund through tax-deferred arrangements, such as 401(k) plans or individual retirement accounts.

	Past One Year	Past Five Years	Past Ten Years
VanEck Vectors Brazil Small-Cap ETF (return before taxes)	40.81%	9.16%	-1.17%
VanEck Vectors Brazil Small-Cap ETF (return after taxes on distributions)	39.38%	7.60%	-2.59%
VanEck Vectors Brazil Small-Cap ETF (return after taxes on distributions	24.30%	6.36%	-1.29%
and sale of Fund Shares)			
MVIS Brazil Small-Cap Index (reflects no deduction for fees, expenses	41.43%	9.80%	-0.48%
or taxes, except withholding taxes)			
S&P 500® Index (reflects no deduction for fees, expenses or taxes)	31.49%	11.70%	13.56%

See "License Agreements and Disclaimers" for important information about the Fund's benchmark index.

PORTFOLIO MANAGEMENT

Investment Adviser. Van Eck Associates Corporation.

Portfolio Managers. The following individuals are jointly and primarily responsible for the day-to-day management of the Fund's portfolio:

Name	Title with Adviser	Date Began Managing the Fund
Peter H. Liao	Portfolio Manager	May 2009
Guo Hua (Jason) Jin	Portfolio Manager	March 2018

PURCHASE AND SALE OF FUND SHARES

For important information about the purchase and sale of Fund Shares, tax information and payments to broker-dealers and other financial intermediaries, please turn to the "Summary Information About Purchases and Sales of Fund Shares, Taxes and Payments to Broker-Dealers and Other Financial Intermediaries" section of this Prospectus.

SUMMARY INFORMATION

INVESTMENT OBJECTIVE

VanEck Vectors® Egypt Index ETF (the "Fund") seeks to replicate as closely as possible, before fees and expenses, the price and yield performance of the MVIS® Egypt Index (the "Egypt Index").

FUND FEES AND EXPENSES

The following tables describe the fees and expenses that you may pay if you buy and hold shares of the Fund ("Shares").

Shareholder Fees (fees paid directly from your investment) None

Annual Fund Operating Expenses

(expenses that you pay each year as a percentage of the value of your investment)

Management Fee	0.50%
Other Expenses ^(a)	0.46%
Total Annual Fund Operating Expenses ^(b)	0.96%
Fee Waivers and Expense Reimbursement ^{(a)(b)}	-0.00%
Total Annual Fund Operating Expenses After Fee Waivers and Expense Reimbursement ^(b)	0.96%

⁽a) Other Expenses and Fee Waivers and Expense Reimbursement have been restated to reflect current fees.

EXPENSE EXAMPLE

This example is intended to help you compare the cost of investing in the Fund with the cost of investing in other funds. This example does not take into account brokerage commissions that you pay when purchasing or selling Shares of the Fund.

The example assumes that you invest \$10,000 in the Fund for the time periods indicated and then redeem all of your Shares at the end of those periods. The example also assumes that your investment has a 5% annual return and that the Fund's operating expenses remain the same (except that the example incorporates the fee waivers and/or expense reimbursement arrangement for only the first year). Although your actual costs may be higher or lower, based on these assumptions, your costs would be:

YEAR	EXPENSES
1	\$98
3	\$306
5	\$531
10	\$98 \$306 \$531 \$1,178

PORTFOLIO TURNOVER

The Fund will pay transaction costs, such as commissions, when it purchases and sells securities (or "turns over" its portfolio). A higher portfolio turnover will cause the Fund to incur additional transaction costs and may result in higher taxes when Fund Shares are held in a taxable account. These costs, which are not reflected in annual fund operating expenses or in the example, may affect the Fund's performance. During the most recent fiscal year, the Fund's portfolio turnover rate was 76% of the average value of its portfolio.

PRINCIPAL INVESTMENT STRATEGIES

The Fund will normally invest at least 80% of its total assets in securities that comprise the Fund's benchmark index. The Egypt Index includes securities of Egyptian companies. A company is generally considered to be an Egyptian company if it is incorporated in Egypt or is incorporated outside Egypt but has at least 50% of its revenues/related assets in Egypt. Such companies may include small- and medium-capitalization companies. As of December 31, 2019, the Egypt Index included 25 securities of companies with a market capitalization range of between approximately \$178.5 million and \$7.5 billion and a

Van Eck Associates Corporation (the "Adviser") has agreed to waive fees and/or pay Fund expenses to the extent necessary to prevent the operating expenses of the Fund (excluding acquired fund fees and expenses, interest expense, trading expenses, taxes and extraordinary expenses) from exceeding 0.94% of the Fund's average daily net assets per year until May 1, 2021. During such time, the expense limitation is expected to continue until the Fund's Board of Trustees acts to discontinue all or a portion of such expense limitation.

weighted average market capitalization of \$1.4 billion. These amounts are subject to change. The Fund's 80% investment policy is non-fundamental and may be changed without shareholder approval upon 60 days' prior written notice to shareholders.

The Fund, using a "passive" or indexing investment approach, attempts to approximate the investment performance of the Egypt Index by investing in a portfolio of securities that generally replicates the Egypt Index. Unlike many investment companies that try to "beat" the performance of a benchmark index, the Fund does not try to "beat" the Egypt Index and does not seek temporary defensive positions when markets decline or appear overvalued. Indexing may eliminate the chance that the Fund will substantially outperform the Egypt Index but also may reduce some of the risks of active management, such as poor security selection. Under various circumstances or under certain market conditions, it may not be possible or practicable to purchase all of the securities in the Egypt Index or in the weighting of such securities in the Egypt Index. In these cases, the Fund may purchase a sample of securities in the Egypt Index or underweight or overweight a security in the Egypt Index.

The Fund is classified as a non-diversified fund under the Investment Company Act of 1940, as amended (the "1940 Act"), and, therefore, may invest a greater percentage of its assets in a particular issuer. The Fund may concentrate its investments in a particular industry or group of industries to the extent that the Egypt Index concentrates in an industry or group of industries. As of December 31, 2019, each of the basic materials, consumer staples, financials, health care and real estate sectors represented a significant portion of the Fund.

PRINCIPAL RISKS OF INVESTING IN THE FUND

Investors in the Fund should be willing to accept a high degree of volatility in the price of the Fund's Shares and the possibility of significant losses. An investment in the Fund involves a substantial degree of risk. An investment in the Fund is not a deposit with a bank and is not insured or guaranteed by the Federal Deposit Insurance Corporation or any other government agency. Therefore, you should consider carefully the following risks before investing in the Fund, each of which could significantly and adversely affect the value of an investment in the Fund.

Special Risk Considerations of Investing in Egyptian Issuers. Investments in securities of Egyptian issuers, including issuers located outside of Egypt that generate significant revenues from Egypt, involve risks and special considerations not typically associated with investments in the U.S. securities markets. Such heightened risks include, among others, the imposition of capital controls, expropriation and/or nationalization of assets, confiscatory taxation, regional conflict, political instability, including authoritarian and/or military involvement in governmental decision making, armed conflict, the impact on the economy as a result of civil unrest and social instability as a result of religious, ethnic and/or socioeconomic unrest. Poor living standards, disparities of wealth and limitations on political freedom have contributed to the unstable environment. Unanticipated or sudden political or social developments may result in sudden and significant investment losses. Issuers in Egypt are subject to less stringent requirements regarding accounting, auditing, financial reporting and record keeping than are issuers in more developed markets, and therefore, all material information may not be available or reliable. These factors, among others, make investing in issuers located or operating in Egypt significantly riskier than investing in issuers located or operating in more developed countries, and any one of them could cause a decline in the value of the Fund's Shares.

The securities markets in Egypt are underdeveloped and may be less correlated to global economic cycles than those markets located in more developed countries. Securities markets in Egypt are subject to greater risks associated with market volatility, lower market capitalization, lower trading volume, illiquidity, inflation, greater price fluctuations, uncertainty regarding the existence of trading markets, governmental control and heavy regulation of labor and industry. These risks could cause the Fund's shares to trade at a significant premium or discount to its net asset value ("NAV"). Moreover, trading on securities markets may be suspended altogether, including the possibility that securities markets may be closed for an extended period of time due to political and civil unrest.

The government in Egypt may restrict or control to varying degrees the ability of foreign investors to invest in securities of issuers located or operating in Egypt. These restrictions and/or controls may at times limit or prevent foreign investment in securities of issuers located or operating in Egypt. For example, there may be prohibitions or substantial restrictions on foreign investing in Egypt's capital markets or in certain sectors or industries. Moreover, Egypt may require governmental approval or special licenses prior to investments by foreign investors and may limit the amount of investments by foreign investors in a particular industry and/or issuer and may limit such foreign investment to a certain class of securities of an issuer that may have less advantageous rights than the classes available for purchase by domiciliaries of Egypt and/or impose additional taxes on foreign investors. There may be a risk of loss due to the imposition of restrictions on repatriation of capital invested.

In addition, there may be limitations or delays in the convertibility or repatriation of the Egyptian pound which would adversely affect the U.S. dollar value and/or liquidity of the Fund's investments denominated in the Egyptian pound, may impair the Fund's ability to achieve its investment objective and/or may impede the Fund's ability to satisfy redemption requests in a timely manner. For these or other reasons, the Fund could seek to suspend redemptions of Creation Units (defined herein), including in the event that an emergency exists in which it is not reasonably practicable for the Fund to dispose of its securities or to determine its NAV. The Fund could also, among other things, limit or suspend creations of Creation Units. During the period that creations or redemptions are affected, the Fund's shares could trade at a significant premium or discount to their NAV. In the case of a period during which creations are suspended, the Fund could experience substantial redemptions, which may exacerbate the discount to NAV at which the Fund's shares trade, cause the Fund to experience increased transaction costs, and cause the Fund to make

greater taxable distributions to shareholders of the Fund. When the Fund holds illiquid investments, its portfolio may be harder to value.

In Egypt, the marketability of quoted shares is limited due to the restricted opening hours of stock exchanges, a narrow range of investors and a relatively high proportion of market value being concentrated in the hands of a relatively small number of shareholders. In addition, because Egyptian stock exchanges on which the Fund's portfolio securities may trade are open when the Exchange is closed, the Fund may be subject to heightened risk associated with market movements.

Risk of Investing in Foreign Securities. Investments in the securities of foreign issuers involve risks beyond those associated with investments in U.S. securities. These additional risks include greater market volatility, the availability of less reliable financial information, higher transactional and custody costs, taxation by foreign governments, decreased market liquidity and political instability. Because certain foreign securities markets may be limited in size, the activity of large traders may have an undue influence on the prices of securities that trade in such markets. The Fund invests in securities of issuers located in countries whose economies are heavily dependent upon trading with key partners. Any reduction in this trading may have an adverse impact on the Fund's investments.

Risk of Investing in Emerging Market Issuers. Investments in securities of emerging market issuers are exposed to a number of risks that may make these investments volatile in price or difficult to trade. Emerging markets are more likely than developed markets to experience problems with the clearing and settling of trades, as well as the holding of securities by local banks, agents and depositories. Political risks may include unstable governments, nationalization, restrictions on foreign ownership, laws that prevent investors from getting their money out of a country and legal systems that do not protect property rights as well as the laws of the United States. Market risks may also include economies that concentrate in only a few industries, securities issues that are held by only a few investors, liquidity issues and limited trading capacity in local exchanges and the possibility that markets or issues may be manipulated by foreign nationals who have inside information.

Foreign Currency Risk. Because the Fund's assets may be invested in securities denominated in foreign currencies, the proceeds received by the Fund from these investments will generally be in foreign currencies. The Fund's exposure to foreign currencies and changes in the value of foreign currencies versus the U.S. dollar may result in reduced returns for the Fund, and the value of certain foreign currencies may be subject to a high degree of fluctuation. Moreover, the Fund may incur costs in connection with conversions between U.S. dollars and foreign currencies.

Risk of Investing in Depositary Receipts. The Fund may invest in depositary receipts which involve similar risks to those associated with investments in foreign securities. Depositary receipts are receipts listed on U.S. or foreign exchanges issued by banks or trust companies that entitle the holder to all dividends and capital gains that are paid out on the underlying foreign shares. Investments in depositary receipts may be less liquid than the underlying shares in their primary trading market and, if not included in the Egypt Index, may negatively affect the Fund's ability to replicate the performance of the Egypt Index.

Risk of Investing in the Basic Materials Sector. The Fund will be sensitive to, and its performance may depend to a greater extent on, the overall condition of the basic materials sector. Companies engaged in the production and distribution of basic materials may be adversely affected by changes in world events, political and economic conditions, energy conservation, environmental policies, commodity price volatility, changes in exchange rates, imposition of import controls, increased competition, depletion of resources and labor relations.

Risk of Investing in the Consumer Staples Sector. The Fund will be sensitive to, and its performance may depend to a greater extent on, the overall condition of the consumer staples sector. Companies in the consumer staples sector may be adversely affected by changes in the worldwide economy, consumer spending, competition, demographics and consumer preferences, exploration and production spending.

Risk of Investing in the Financials Sector. The Fund will be sensitive to, and its performance may depend to a greater extent on, the overall condition of the financials sector. Companies in the financials sector may be subject to extensive government regulation that affects the scope of their activities, the prices they can charge and the amount of capital they must maintain. The profitability of companies in the financials sector may be adversely affected by increases in interest rates, by loan losses, which usually increase in economic downturns, and by credit rating downgrades. In addition, the financials sector has undergone, and may continue to undergo changes, including continuing consolidations, development of new products and structures and changes to its regulatory framework. Furthermore, some companies in the financials sector perceived as benefitting from government intervention in the past may be subject to future government-imposed restrictions on their businesses or face increased government involvement in the financials sector, including measures such as taking ownership positions in financial institutions, could result in a dilution of the Fund's investments in financial institutions.

Risk of Investing in the Health Care Sector. The Fund will be sensitive to, and its performance may depend to a greater extent on, the overall condition of the health care sector. Companies in the health care sector may be affected by extensive government regulation, restrictions on government reimbursement for medical expenses, rising costs of medical products and services, pricing pressure, an increased emphasis on outpatient services, limited number of products, industry innovation, changes in technologies and other market developments. Many health care companies are heavily dependent on patent protection and are subject to extensive litigation based on product liability and similar claims.

Risk of Investing in the Real Estate Sector. The Fund will be sensitive to, and its performance may depend to a greater extent on, the overall condition of the real estate sector. Real estate is highly sensitive to general and local economic conditions and developments, and characterized by intense competition and periodic overbuilding. Adverse economic, business or political developments affecting real estate could have a major effect on the value of the Fund's investments.

Risk of Investing in Small- and Medium-Capitalization Companies. Small- and medium-capitalization companies may be more volatile and more likely than large-capitalization companies to have narrower product lines, fewer financial resources, less management depth and experience and less competitive strength. In addition, these companies often have greater price volatility, lower trading volume, and less liquidity than larger more established companies. Returns on investments in securities of small- and medium-capitalization companies could trail the returns on investments in securities of large-capitalization companies.

Risk of Cash Transactions. Unlike other exchange-traded funds ("ETFs"), the Fund expects to effect its creations and redemptions partially for in-kind securities and principally for cash, rather than wholly for in-kind securities. Therefore, it may be required to sell portfolio securities and subsequently incur brokerage costs and/or recognize gains or losses on such sales that the Fund might not have recognized if it were to distribute portfolio securities in kind. As such, investments in Shares may be less taxefficient than an investment in a conventional ETF.

Equity Securities Risk. The value of the equity securities held by the Fund may fall due to general market and economic conditions, perceptions regarding the markets in which the issuers of securities held by the Fund participate, or factors relating to specific issuers in which the Fund invests. Equity securities are subordinated to preferred securities and debt in a company's capital structure with respect to priority in right to a share of corporate income, and therefore will be subject to greater dividend risk than preferred securities or debt instruments. In addition, while broad market measures of equity securities have historically generated higher average returns than fixed income securities, equity securities have generally also experienced significantly more volatility in those returns, although under certain market conditions fixed income securities may have comparable or greater price volatility.

Market Risk. The prices of the securities in the Fund are subject to the risks associated with investing in the securities market, including general economic conditions, sudden and unpredictable drops in value, exchange trading suspensions and closures and public health risks. These risks may be magnified if certain social, political, economic and other conditions and events (such as natural disasters, epidemics and pandemics, terrorism, conflicts and social unrest) adversely interrupt the global economy; in these and other circumstances, such events or developments might affect companies world-wide. An investment in the Fund may lose money.

Operational Risk. The Fund is exposed to operational risk arising from a number of factors, including, but not limited to, human error, processing and communication errors, errors of the Fund's service providers, counterparties or other third parties, failed or inadequate processes and technology or system failures.

Index Tracking Risk. The Fund's return may not match the return of the Egypt Index for a number of reasons. For example, the Fund incurs a number of operating expenses, including taxes, not applicable to the Egypt Index and incurs costs associated with buying and selling securities, especially when rebalancing the Fund's securities holdings to reflect changes in the composition of the Egypt Index and raising cash to meet redemptions or deploying cash in connection with newly created Creation Units, which are not factored into the return of the Egypt Index. Transaction costs, including brokerage costs, will decrease the Fund's NAV to the extent not offset by the transaction fee payable by an Authorized Participant ("AP"). Market disruptions and regulatory restrictions could have an adverse effect on the Fund's ability to adjust its exposure to the required levels in order to track the Egypt Index. Errors in the Egypt Index data, the Egypt Index computations and/or the construction of the Egypt Index in accordance with its methodology may occur from time to time and may not be identified and corrected by the Egypt Index provider for a period of time or at all, which may have an adverse impact on the Fund and its shareholders. Shareholders should understand that any gains from the Egypt Index provider's errors will be kept by the Fund and its shareholders and any losses or costs resulting from the Egypt Index provider's errors will be borne by the Fund and its shareholders. When the Egypt Index is rebalanced and the Fund in turn rebalances its portfolio to attempt to increase the correlation between the Fund's portfolio and the Egypt Index, any transaction costs and market exposure arising from such portfolio rebalancing will be borne directly by the Fund and its shareholders. Apart from scheduled rebalances, the Egypt Index provider or its agents may carry out additional ad hoc rebalances to the Egypt Index. Therefore, errors and additional ad hoc rebalances carried out by the Egypt Index provider or its agents to the Egypt Index may increase the costs to and the tracking error risk of the Fund. In addition, the Fund may not invest in certain securities included in the Egypt Index, or invest in them in the exact proportions in which they are represented in the Egypt Index. The Fund's performance may also deviate from the return of the Egypt Index due to legal restrictions or limitations imposed by the governments of certain countries, certain listing standards of the Fund's listing exchange (the "Exchange"), a lack of liquidity on stock exchanges in which such securities trade, potential adverse tax consequences or other regulatory reasons (such as diversification requirements). Additionally, the Fund may not invest in certain securities included in the Egypt Index due to limitations or delays in the convertibility or repatriation of the Egyptian pound. The Fund may value certain of its investments and/or other assets based on fair value prices. To the extent the Fund calculates its NAV based on fair value prices and the value of the Egypt Index is based on securities' closing prices on local foreign markets (i.e., the value of the Egypt Index is not based on fair value prices), the Fund's ability to track the Egypt Index may be adversely affected. In addition, any issues the Fund encounters

with regard to currency convertibility (including the cost of borrowing funds, if any) and repatriation may also increase the index tracking risk. When markets are volatile, the ability to sell securities at fair value prices may be adversely impacted and may result in additional trading costs and/or increase the index tracking risk. The Fund may also need to rely on borrowings to meet redemptions, which may lead to increased expenses. For tax efficiency purposes, the Fund may sell certain securities, and such sale may cause the Fund to realize a loss and deviate from the performance of the Egypt Index. In light of the factors discussed above, the Fund's return may deviate significantly from the return of the Egypt Index. Changes to the composition of the Egypt Index in connection with a rebalancing or reconstitution of the Egypt Index may cause the Fund to experience increased volatility, during which time the Fund's index tracking risk may be heightened.

Authorized Participant Concentration Risk. The Fund may have a limited number of financial institutions that act as APs, none of which are obligated to engage in creation and/or redemption transactions. To the extent that those APs exit the business, or are unable to or choose not to process creation and/or redemption orders, and no other AP is able to step forward to create and redeem, there may be a significantly diminished trading market for Shares or Shares may trade like closed-end funds at a discount (or premium) to NAV and possibly face trading halts and/or de-listing. The AP concentration risk may be heightened in scenarios where APs have limited or diminished access to the capital required to post collateral.

No Guarantee of Active Trading Market. While Shares are listed on the Exchange, there can be no assurance that an active trading market for the Shares will be maintained. Further, secondary markets may be subject to irregular trading activity, wide bid/ask spreads and extended trade settlement periods in times of market stress because market makers and APs may step away from making a market in the Shares and in executing creation and redemption orders, which could cause a material deviation in the Fund's market price from its NAV.

Trading Issues. Trading in Shares on the Exchange may be halted due to market conditions or for reasons that, in the view of the Exchange, make trading in Shares inadvisable. In addition, trading in Shares on the Exchange is subject to trading halts caused by extraordinary market volatility pursuant to the Exchange's "circuit breaker" rules. There can be no assurance that the requirements of the Exchange necessary to maintain the listing of the Fund will continue to be met or will remain unchanged.

Passive Management Risk. An investment in the Fund involves risks similar to those of investing in any fund invested in equity securities traded on an exchange, such as market fluctuations caused by such factors as economic and political developments, changes in interest rates and perceived trends in security prices. However, because the Fund is not "actively" managed, unless a specific security is removed from the Egypt Index, the Fund generally would not sell a security because the security's issuer was in financial trouble. Additionally, unusual market conditions may cause the Egypt Index provider to postpone a scheduled rebalance or reconstitution, which could cause the Egypt Index to vary from its normal or expected composition. Therefore, the Fund's performance could be lower than funds that may actively shift their portfolio assets to take advantage of market opportunities or to lessen the impact of a market decline or a decline in the value of one or more issuers.

Fund Shares Trading, Premium/Discount Risk and Liquidity of Fund Shares. The market price of the Shares may fluctuate in response to the Fund's NAV, the intraday value of the Fund's holdings and supply and demand for Shares. The Adviser cannot predict whether Shares will trade above, below, or at their most recent NAV. Disruptions to creations and redemptions, the existence of market volatility or potential lack of an active trading market for Shares (including through a trading halt), as well as other factors, may result in Shares trading at a significant premium or discount to NAV or to the intraday value of the Fund's holdings. If a shareholder purchases Shares at a time when the market price is at a premium to the NAV or sells Shares at a time when the market price is at a discount to the NAV, the shareholder may pay significantly more or receive significantly less than the underlying value of the Shares that were bought or sold or the shareholder may be unable to sell his or her Shares. The securities held by the Fund may be traded in markets that close at a different time than the Exchange. Liquidity in those securities may be reduced after the applicable closing times. Accordingly, during the time when the Exchange is open but after the applicable market closing, fixing or settlement times, bid-ask spreads on the Exchange and the resulting premium or discount to the Shares' NAV may widen. Additionally, in stressed market conditions, the market for the Fund's Shares may become less liquid in response to deteriorating liquidity in the markets for the Fund's underlying portfolio holdings. There are various methods by which investors can purchase and sell Shares. Investors should consult their financial intermediaries before purchasing or selling Shares of the Fund.

Issuer-Specific Changes Risk. The value of individual securities or particular types of securities in the Fund's portfolio can be more volatile than the market as a whole and can perform differently from the value of the market as a whole, which may have a greater impact if the Fund's portfolio is concentrated in a country, group of countries, region, market, industry, group of industries, sector or asset class. The value of securities of smaller issuers can be more volatile than that of larger issuers.

Non-Diversified Risk. The Fund is classified as a "non-diversified" fund under the 1940 Act. Therefore, the Fund may invest a relatively high percentage of its assets in a smaller number of issuers or may invest a larger proportion of its assets in a single issuer. Moreover, the gains and losses on a single investment may have a greater impact on the Fund's NAV and may make the Fund more volatile than more diversified funds. The Fund may be particularly vulnerable to this risk because the Egypt Index is comprised of a limited number of companies.

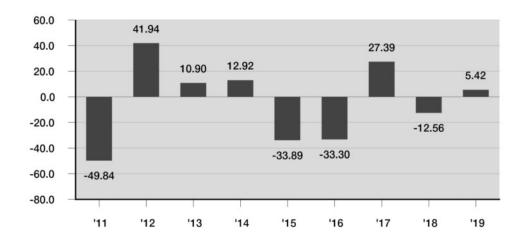
Concentration Risk. The Fund's assets may be concentrated in a particular sector or sectors or industry or group of industries to the extent the Egypt Index concentrates in a particular sector or sectors or industry or group of industries. To the extent that the

Fund is concentrated in a particular sector or sectors or industry or group of industries, the Fund will be subject to the risk that economic, political or other conditions that have a negative effect on those sectors and/or industries may negatively impact the Fund to a greater extent than if the Fund's assets were invested in a wider variety of sectors or industries.

PERFORMANCE

The bar chart that follows shows how the Fund performed for the calendar years shown. The table below the bar chart shows the Fund's average annual returns (before and after taxes). The bar chart and table provide an indication of the risks of investing in the Fund by comparing the Fund's performance from year to year and by showing how the Fund's average annual returns for the one year, five year, ten year and/or since inception periods, as applicable, compared with the Fund's benchmark index and a broad measure of market performance. All returns assume reinvestment of dividends and distributions. The Fund's past performance (before and after taxes) is not necessarily indicative of how the Fund will perform in the future. Updated performance information is available online at www.vaneck.com.

Annual Total Returns (%)—Calendar Years



Best Quarter: 33.71% 1Q '12 **Worst Quarter:** -30.39% 4Q '16

Average Annual Total Returns for the Periods Ended December 31, 2019

The after-tax returns presented in the table below are calculated using the highest historical individual federal marginal income tax rates and do not reflect the impact of state and local taxes. Your actual after-tax returns will depend on your specific tax situation and may differ from those shown below. After-tax returns are not relevant to investors who hold Shares of the Fund through tax-deferred arrangements, such as 401(k) plans or individual retirement accounts.

5.23%	-12.33% -12.44%	-7.81% -8.26%
	-12.44%	-8.26%
3.89%	-8.62%	-5.20%
7.26%	-8.33%	-5.69%
1.49%	11.70%	13.93%
7.	.26%	.26% -8.33%

See "License Agreements and Disclaimers" for important information about the Fund's benchmark index.

VANECK VECTORS® EGYPT INDEX ETF (continued)

PORTFOLIO MANAGEMENT

Investment Adviser. Van Eck Associates Corporation.

Portfolio Managers. The following individuals are jointly and primarily responsible for the day-to-day management of the Fund's portfolio:

Name	Title with Adviser	Date Began Managing the Fund
Peter H. Liao	Portfolio Manager	February 2010
Guo Hua (Jason) Jin	Portfolio Manager	March 2018

PURCHASE AND SALE OF FUND SHARES

For important information about the purchase and sale of Fund Shares, tax information and payments to broker-dealers and other financial intermediaries, please turn to the "Summary Information About Purchases and Sales of Fund Shares, Taxes and Payments to Broker-Dealers and Other Financial Intermediaries" section of this Prospectus.

SUMMARY INFORMATION

INVESTMENT OBJECTIVE

VanEck Vectors® India Growth Leaders ETF¹ (the "Fund") seeks to replicate as closely as possible, before fees and expenses, the price and yield performance of the MarketGrader India All-Cap Growth Leaders Index (the "India Index").

FUND FEES AND EXPENSES

The following tables describe the fees and expenses that you may pay if you buy and hold shares of the Fund ("Shares").

Shareholder Fees (fees paid directly from your investment) None

Annual Fund Operating Expenses

(expenses that you pay each year as a percentage of the value of your investment)

Management Fee	0.50%
Other Expenses ^{(a)(b)}	0.32%
Total Annual Fund Operating Expenses ^(c)	0.82%
Fee Waivers and Expense Reimbursement(c)	0.00%
Total Annual Fund Operating Expenses After Fee Waivers and Expense Reimbursement [©]	0.82%

- (a) "Other Expenses" reflects the expenses of both the Fund and the Fund's wholly-owned subsidiary (the "Subsidiary").
- (b) Other Expenses have been restated to reflect current fees.
- (c) Van Eck Associates Corporation (the "Adviser") has agreed to waive fees and/or pay Fund and Subsidiary expenses to the extent necessary to prevent the operating expenses of the Fund (excluding acquired fund fees and expenses, interest expense, trading expenses, taxes and extraordinary expenses of the Fund and the Subsidiary) from exceeding 0.85% of the Fund's average daily net assets per year until at least May 1, 2021. During such time, the expense limitation is expected to continue until the Fund's Board of Trustees acts to discontinue all or a portion of such expense limitation.

EXPENSE EXAMPLE

This example is intended to help you compare the cost of investing in the Fund with the cost of investing in other funds. This example does not take into account brokerage commissions that you pay when purchasing or selling Shares of the Fund.

The example assumes that you invest \$10,000 in the Fund for the time periods indicated and then redeem all of your Shares at the end of those periods. The example also assumes that your investment has a 5% annual return and that the Fund's operating expenses remain the same (except that the example incorporates the fee waivers and/or expense reimbursement arrangement for only the first year). Although your actual costs may be higher or lower, based on these assumptions, your costs would be:

VEAD	EVDENOCO
YEAR	EXPENSES
1	\$84
3	\$262
5	\$262 \$455 \$1,014
10	\$1,014

PORTFOLIO TURNOVER

The Fund will pay transaction costs, such as commissions, when it purchases and sells securities (or "turns over" its portfolio). A higher portfolio turnover will cause the Fund to incur additional transaction costs and may result in higher taxes when Fund Shares are held in a taxable account. These costs, which are not reflected in annual fund operating expenses or in the example, may affect the Fund's performance. During the most recent fiscal year, the Fund's portfolio turnover rate was 51% of the average value of its portfolio. In addition, as a result of the change in the Fund's benchmark index, the Fund will experience additional portfolio turnover, which may cause the Fund to incur additional transaction costs and may result in higher taxes when Fund Shares are held in a taxable account.

¹ Prior to May 1, 2020, the Fund's name was VanEck Vectors® India Small-Cap Index ETF.

PRINCIPAL INVESTMENT STRATEGIES

The Fund currently intends to achieve its investment objective by investing substantially all of its assets in the Subsidiary, a wholly-owned subsidiary located in the Republic of Mauritius ("Mauritius"). The Subsidiary in turn will normally invest at least 80% of its total assets in securities that comprise the Fund's benchmark index, and depositary receipts based on the securities in the Fund's benchmark index. The India Index is comprised of equity securities which are generally considered by MarketGrader.com Corp. (the "Index Provider") to exhibit favorable fundamental characteristics according to the Index Provider's proprietary scoring methodology. For each company eligible for the India Index, the Index Provider creates a numerical score based on indicators measuring four fundamental characteristics, derived from public company filings and stock prices. The four fundamental characteristics are growth, value, profitability and cash flow. The resulting score is a weighted average of these indicators. To be initially eligible for inclusion in the India Index, companies must be domiciled in India and listed on an eligible stock exchange, as determined by the Index Provider. From this universe of companies, the top-ranked names according to the Index Provider's proprietary score are included, and then weighted according to their free-float market capitalization.

As of March 31, 2020, the India Index included 80 securities of companies with a market capitalization range of between approximately \$132.5 million and \$90.4 billion and a weighted average market capitalization of \$20.6 billion. These amounts are subject to change. The Fund's 80% investment policy is non-fundamental and may be changed without shareholder approval upon 60 days' prior written notice to shareholders.

The Adviser serves as investment adviser to both the Fund and the Subsidiary. Except where otherwise indicated, the term "Fund," as used throughout this Summary Section, refers to the Fund and/or the Subsidiary, as applicable.

The Fund, using a "passive" or indexing investment approach, attempts to approximate the investment performance of the India Index by investing in a portfolio of securities that generally replicates the India Index. Unlike many investment companies that try to "beat" the performance of a benchmark index, the Fund does not try to "beat" the India Index and does not seek temporary defensive positions when markets decline or appear overvalued. Indexing may eliminate the chance that the Fund will substantially outperform the India Index but also may reduce some of the risks of active management, such as poor security selection.

The Fund may become "non-diversified" as defined under the Investment Company Act of 1940, as amended (the "1940 Act"), solely as a result of a change in relative market capitalization or index weighting of one or more constituents of the India Index. This means that the Fund may invest a greater percentage of its assets in a limited number of issuers than would be the case if the Fund were always managed as a diversified management investment company. The Fund intends to be diversified in approximately the same proportion as the India Index. Shareholder approval will not be sought when the Fund crosses from diversified to non-diversified status due solely to a change in the relative market capitalization or index weighting of one or more constituents of the India Index.

The Fund may concentrate its investments in a particular industry or group of industries to the extent that the India Index concentrates in an industry or group of industries. As of March 31, 2020, the India Index was concentrated in the information technology sector and each of the consumer staples and financials sectors represented a significant portion of the India Index.

PRINCIPAL RISKS OF INVESTING IN THE FUND

Investors in the Fund should be willing to accept a high degree of volatility in the price of the Fund's Shares and the possibility of significant losses. An investment in the Fund involves a substantial degree of risk. An investment in the Fund is not a deposit with a bank and is not insured or guaranteed by the Federal Deposit Insurance Corporation or any other government agency. Therefore, you should consider carefully the following risks before investing in the Fund, each of which could significantly and adversely affect the value of an investment in the Fund.

Special Risk Considerations of Investing in Indian Issuers. Investments in securities of Indian issuers involve risks and special considerations not typically associated with investments in the U.S. securities markets. Such heightened risks include, among others, greater government control over the economy, including the risk that the Indian government may decide not to continue to support economic reform programs, political and legal uncertainty, competition from low-cost issuers of other emerging economies in Asia, currency fluctuations or blockage of foreign currency exchanges and the risk of nationalization or expropriation of assets. Issuers in India are subject to less stringent requirements regarding accounting, auditing, financial reporting and record keeping than are issuers in more developed markets, and therefore, all material information may not be available or reliable. India is also located in a part of the world that has historically been prone to natural disasters, such as earthquakes and tsunamis. Any such natural disaster could cause a significant impact on the Indian economy and could impact operations of the Subsidiary, causing an adverse impact on the Fund. In addition, religious and border disputes persist in India. Moreover, India has experienced civil unrest and hostilities with neighboring countries, including Pakistan, and the Indian government has confronted separatist movements in several Indian states. India has experienced acts of terrorism that has targeted foreigners. Such acts of terrorism have had a negative impact on tourism, an important sector of the Indian economy.

The securities market of India is considered an emerging market characterized by a small number of listed companies with significantly smaller market capitalizations, greater price volatility and substantially less liquidity than developed markets, such as the United States. These factors, coupled with restrictions on foreign investment and other factors, limit the supply of securities available for investment by the Fund. This will affect the rate at which the Fund is able to invest in India, the purchase and sale

prices for such securities and the timing of purchases and sales. Emerging markets can experience high rates of inflation, deflation and currency devaluation. Certain restrictions on foreign investment may decrease the liquidity of the Fund's portfolio or inhibit the Fund's ability to track the India Index. In addition, the Reserve Bank of India ("RBI"), the Indian counterpart of the Federal Reserve Bank in the United States, imposes certain limits on the foreign ownership of Indian securities. These restrictions and/or controls may at times limit or prevent foreign investment in securities of issuers located or operating in India and may inhibit the Fund's ability to track the India Index.

Risk of Investing in Foreign Securities. Investments in the securities of foreign issuers involve risks beyond those associated with investments in U.S. securities. These additional risks include greater market volatility, the availability of less reliable financial information, higher transactional and custody costs, taxation by foreign governments, decreased market liquidity and political instability. Because certain foreign securities markets may be limited in size, the activity of large traders may have an undue influence on the prices of securities that trade in such markets. The Fund invests in securities of issuers located in countries whose economies are heavily dependent upon trading with key partners. Any reduction in this trading may have an adverse impact on the Fund's investments.

Risk of Investing in Emerging Market Issuers. Investments in securities of emerging market issuers are exposed to a number of risks that may make these investments volatile in price or difficult to trade. Emerging markets are more likely than developed markets to experience problems with the clearing and settling of trades, as well as the holding of securities by local banks, agents and depositories. Political risks may include unstable governments, nationalization, restrictions on foreign ownership, laws that prevent investors from getting their money out of a country and legal systems that do not protect property rights as well as the laws of the United States. Market risks may also include economies that concentrate in only a few industries, securities issues that are held by only a few investors, liquidity issues and limited trading capacity in local exchanges and the possibility that markets or issues may be manipulated by foreign nationals who have inside information.

Foreign Currency Risk. Because the Fund's assets may be invested in securities denominated in foreign currencies, the proceeds received by the Fund from these investments will generally be in foreign currencies. The Fund's exposure to foreign currencies and changes in the value of foreign currencies versus the U.S. dollar may result in reduced returns for the Fund, and the value of certain foreign currencies may be subject to a high degree of fluctuation. Moreover, the Fund may incur costs in connection with conversions between U.S. dollars and foreign currencies.

Risk of Investing in Depositary Receipts. The Fund may invest in depositary receipts which involve similar risks to those associated with investments in foreign securities. Depositary receipts are receipts listed on U.S. or foreign exchanges issued by banks or trust companies that entitle the holder to all dividends and capital gains that are paid out on the underlying foreign shares. Investments in depositary receipts may be less liquid than the underlying shares in their primary trading market and, if not included in the India Index, may negatively affect the Fund's ability to replicate the performance of the India Index.

Risk of Investing in the Consumer Staples Sector. The Fund will be sensitive to, and its performance may depend to a greater extent on, the overall condition of the consumer staples sector. Companies in the consumer staples sector may be adversely affected by changes in the worldwide economy, consumer spending, competition, demographics and consumer preferences, exploration and production spending.

Risk of Investing in the Financials Sector. The Fund will be sensitive to, and its performance may depend to a greater extent on, the overall condition of the financials sector. Companies in the financials sector may be subject to extensive government regulation that affects the scope of their activities, the prices they can charge and the amount of capital they must maintain. The profitability of companies in the financials sector may be adversely affected by increases in interest rates, by loan losses, which usually increase in economic downturns, and by credit rating downgrades. In addition, the financials sector has undergone, and may continue to undergo, changes, including continuing consolidations, development of new products and structures and changes to its regulatory framework. Furthermore, some companies in the financials sector perceived as benefitting from government intervention in the past may be subject to future government-imposed restrictions on their businesses or face increased government involvement in their operations. Increased government involvement in the financials sector, including measures such as taking ownership positions in financial institutions, could result in a dilution of the Fund's investments in financial institutions.

Risk of Investing in the Information Technology Sector. The Fund will be sensitive to, and its performance may depend to a greater extent on, the overall condition of the information technology sector. Information technology companies face intense competition, both domestically and internationally, which may have an adverse effect on profit margins. Information technology companies may have limited product lines, markets, financial resources or personnel. The products of information technology companies may face product obsolescence due to rapid technological developments and frequent new product introduction, unpredictable changes in growth rates and competition for the services of qualified personnel. Companies in the information technology sector are heavily dependent on patent protection and the expiration of patents may adversely affect the profitability of these companies.

Risk of Investing in Small- and Medium-Capitalization Companies. Small- and medium-capitalization companies may be more volatile and more likely than large-capitalization companies to have narrower product lines, fewer financial resources, less management depth and experience and less competitive strength. In addition, these companies often have greater price volatility, lower trading volume and less liquidity than larger, more established companies. Returns on investments in securities of small- and medium-capitalization companies could trail the returns on investments in securities of large-capitalization companies.

Risk of Cash Transactions. Unlike other exchange-traded funds ("ETFs"), the Fund expects to effect its creations and redemptions partially for in-kind securities and principally for cash, rather than wholly for in-kind securities. Therefore, it may be required to sell portfolio securities and subsequently incur brokerage costs and/or recognize gains or losses on such sales that the Fund might not have recognized if it were to distribute portfolio securities in kind. As such, investments in Shares may be less taxefficient than an investment in a conventional ETF.

Equity Securities Risk. The value of the equity securities held by the Fund may fall due to general market and economic conditions, perceptions regarding the markets in which the issuers of securities held by the Fund participate, or factors relating to specific issuers in which the Fund invests. Equity securities are subordinated to preferred securities and debt in a company's capital structure with respect to priority in right to a share of corporate income, and therefore will be subject to greater dividend risk than preferred securities or debt instruments. In addition, while broad market measures of equity securities have historically generated higher average returns than fixed income securities, equity securities have generally also experienced significantly more volatility in those returns, although under certain market conditions fixed income securities may have comparable or greater price volatility.

Market Risk. The prices of the securities in the Fund are subject to the risks associated with investing in the securities market, including general economic conditions, sudden and unpredictable drops in value, exchange trading suspensions and closures and public health risks. These risks may be magnified if certain social, political, economic and other conditions and events (such as natural disasters, epidemics and pandemics, terrorism, conflicts and social unrest) adversely interrupt the global economy; in these and other circumstances, such events or developments might affect companies world-wide. An investment in the Fund may lose money.

Operational Risk. The Fund is exposed to operational risk arising from a number of factors, including, but not limited to, human error, processing and communication errors, errors of the Fund's service providers, counterparties or other third parties, failed or inadequate processes and technology or system failures.

Index Tracking Risk. The Fund's return may not match the return of the India Index for a number of reasons. For example, the Fund incurs a number of operating expenses, including taxes, not applicable to the India Index and incurs costs associated with buying and selling securities, especially when rebalancing the Fund's securities holdings to reflect changes in the composition of the India Index and raising cash to meet redemptions or deploying cash in connection with newly created Creation Units (defined herein), which are not factored into the return of the India Index. Transaction costs, including brokerage costs, will decrease the Fund's net asset value ("NAV") to the extent not offset by the transaction fee payable by an Authorized Participant ("AP"). Market disruptions and regulatory restrictions could have an adverse effect on the Fund's ability to adjust its exposure to the required levels in order to track the India Index. Errors in the India Index data, the India Index computations and/or the construction of the India Index in accordance with its methodology may occur from time to time and may not be identified and corrected by the India Index provider for a period of time or at all, which may have an adverse impact on the Fund and its shareholders. Shareholders should understand that any gains from the India Index provider's errors will be kept by the Fund and its shareholders and any losses or costs resulting from the India Index provider's errors will be borne by the Fund and its shareholders. When the India Index is rebalanced and the Fund in turn rebalances its portfolio to attempt to increase the correlation between the Fund's portfolio and the India Index, any transaction costs and market exposure arising from such portfolio rebalancing will be borne directly by the Fund and its shareholders. Apart from scheduled rebalances, the India Index provider or its agents may carry out additional ad hoc rebalances to the India Index. Therefore, errors and additional ad hoc rebalances carried out by the India Index provider or its agents to the India Index may increase the costs to and the tracking error risk of the Fund. The Fund may not be fully invested at times either as a result of cash flows into the Fund or reserves of cash held by the Fund to meet redemptions or pay expenses. In addition, the Fund may not invest in certain securities included in the India Index, or invest in them in the exact proportions in which they are represented in the India Index. The Fund's performance may also deviate from the return of the India Index due to legal restrictions or limitations imposed by the governments of certain countries, certain listing standards of the Fund's listing exchange (the "Exchange"), a lack of liquidity on stock exchanges in which such securities trade, potential adverse tax consequences or other regulatory reasons (such as diversification requirements). The Fund may value certain of its investments and/or other assets based on fair value prices. To the extent the Fund calculates its NAV based on fair value prices and the value of the India Index is based on securities' closing prices on local foreign markets (i.e., the value of the India Index is not based on fair value prices), the Fund's ability to track the India Index may be adversely affected. In addition, any issues the Fund encounters with regard to currency convertibility (including the cost of borrowing funds, if any) and repatriation may also increase the index tracking risk. When markets are volatile, the ability to sell securities at fair value prices may be adversely impacted and may result in additional trading costs and/or increase the index tracking risk. The Fund may also need to rely on borrowings to meet redemptions, which may lead to increased expenses. For tax efficiency purposes, the Fund may sell certain securities, and such sale may cause the Fund to realize a loss and deviate from the performance of the India Index. In light of the factors discussed

above, the Fund's return may deviate significantly from the return of the India Index. Changes to the composition of the India Index in connection with a rebalancing or reconstitution of the India Index may cause the Fund to experience increased volatility, during which time the Fund's index tracking risk may be heightened.

Authorized Participant Concentration Risk. The Fund may have a limited number of financial institutions that act as APs, none of which are obligated to engage in creation and/or redemption transactions. To the extent that those APs exit the business, or are unable to or choose not to process creation and/or redemption orders, and no other AP is able to step forward to create and redeem, there may be a significantly diminished trading market for Shares or Shares may trade like closed-end funds at a discount (or premium) to NAV and possibly face trading halts and/or de-listing. The AP concentration risk may be heightened in scenarios where APs have limited or diminished access to the capital required to post collateral.

No Guarantee of Active Trading Market. While Shares are listed on the Exchange, there can be no assurance that an active trading market for the Shares will be maintained. Further, secondary markets may be subject to irregular trading activity, wide bid/ask spreads and extended trade settlement periods in times of market stress because market makers and APs may step away from making a market in the Shares and in executing creation and redemption orders, which could cause a material deviation in the Fund's market price from its NAV.

Trading Issues. Trading in Shares on the Exchange may be halted due to market conditions or for reasons that, in the view of the Exchange, make trading in Shares inadvisable. In addition, trading in Shares on the Exchange is subject to trading halts caused by extraordinary market volatility pursuant to the Exchange's "circuit breaker" rules. There can be no assurance that the requirements of the Exchange necessary to maintain the listing of the Fund will continue to be met or will remain unchanged.

Passive Management Risk. An investment in the Fund involves risks similar to those of investing in any fund invested in equity securities traded on an exchange, such as market fluctuations caused by such factors as economic and political developments, changes in interest rates and perceived trends in security prices. However, because the Fund is not "actively" managed, unless a specific security is removed from the India Index, the Fund generally would not sell a security because the security's issuer was in financial trouble. Additionally, unusual market conditions may cause the India Index provider to postpone a scheduled rebalance or reconstitution, which could cause the India Index to vary from its normal or expected composition. Therefore, the Fund's performance could be lower than funds that may actively shift their portfolio assets to take advantage of market opportunities or to lessen the impact of a market decline or a decline in the value of one or more issuers.

Fund Shares Trading, Premium/Discount Risk and Liquidity of Fund Shares. The market price of the Shares may fluctuate in response to the Fund's NAV, the intraday value of the Fund's holdings and supply and demand for Shares. The Adviser cannot predict whether Shares will trade above, below, or at their most recent NAV. Disruptions to creations and redemptions, the existence of market volatility or potential lack of an active trading market for Shares (including through a trading halt), as well as other factors, may result in Shares trading at a significant premium or discount to NAV or to the intraday value of the Fund's holdings. If a shareholder purchases Shares at a time when the market price is at a premium to the NAV or sells Shares at a time when the market price is at a discount to the NAV, the shareholder may pay significantly more or receive significantly less than the underlying value of the Shares that were bought or sold or the shareholder may be unable to sell his or her Shares. The securities held by the Fund may be traded in markets that close at a different time than the Exchange. Liquidity in those securities may be reduced after the applicable closing times. Accordingly, during the time when the Exchange is open but after the applicable market closing, fixing or settlement times, bid-ask spreads on the Exchange and the resulting premium or discount to the Shares' NAV may widen. Additionally, in stressed market conditions, the market for the Fund's Shares may become less liquid in response to deteriorating liquidity in the markets for the Fund's underlying portfolio holdings. There are various methods by which investors can purchase and sell Shares. Investors should consult their financial intermediaries before purchasing or selling Shares of the Fund.

Non-Diversification Risk. The Fund may become classified as non-diversified under the Investment Company Act of 1940, as amended, solely as a result of a change in relative market capitalization or index weighting of one or more constituents of the India Index. If the Fund becomes non-diversified, it may invest a greater portion of assets in securities of a smaller number of individual issuers than a diversified fund. As a result, changes in the market value of a single investment could cause greater fluctuations in share price than would occur in a more diversified fund.

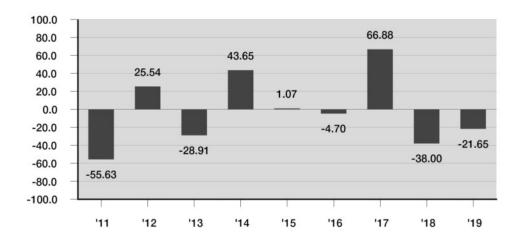
Concentration Risk. The Fund's assets may be concentrated in a particular sector or sectors or industry or group of industries to the extent the India Index concentrates in a particular sector or sectors or industry or group of industries. To the extent that the Fund is concentrated in a particular sector or sectors or industry or group of industries, the Fund will be subject to the risk that economic, political or other conditions that have a negative effect on those sectors and/or industries may negatively impact the Fund to a greater extent than if the Fund's assets were invested in a wider variety of sectors or industries.

PERFORMANCE

The bar chart that follows shows how the Fund performed for the calendar years shown. The table below the bar chart shows the Fund's average annual returns (before and after taxes). The bar chart and table provide an indication of the risks of investing in the Fund by showing the Fund's performance from year to year and by showing how the Fund's average annual returns for the one year, five year, ten year and/or since inception periods, as applicable, compared with the Fund's benchmark index and a broad measure of market performance. Prior to May 1, 2020, the Fund sought to replicate as closely as possible, before fees and

expenses, the price and yield performance of the MVIS® India Small-Cap Index (the "Prior Index"). Therefore, performance information prior to May 1, 2020 reflects the performance of the Fund while seeking to track the Prior Index. As a result, the Fund's future performance may differ substantially from the performance information shown below. All returns assume reinvestment of dividends and distributions. The Fund's past performance (before and after income taxes) is not necessarily indicative of how the Fund will perform in the future. Updated performance information is available online at www.vaneck.com.

Annual Total Returns (%)—Calendar Years



Best Quarter: 43.41% 2Q '14 **Worst Quarter:** -27.31% 4Q '11

Average Annual Total Returns for the Periods Ended December 31, 2019

The after-tax returns presented in the table below are calculated using the highest historical individual federal marginal income tax rates and do not reflect the impact of state and local taxes. Your actual after-tax returns will depend on your specific tax situation and may differ from those shown below. After-tax returns are not relevant to investors who hold Shares of the Fund through tax-deferred arrangements, such as 401(k) plans or individual retirement accounts.

	Past One Year	Past Five Years	Since Inception (8/23/2010)
VanEck Vectors India Growth Leaders ETF (return before taxes)	-21.65%	-4.83%	-8.04%
VanEck Vectors India Growth Leaders ETF (return after taxes on distributions)	-21.87%	-5.17%	-8.28%
VanEck Vectors India Growth Leaders ETF (return after taxes on distributions and sale of Fund Shares)	-12.63%	-3.63%	-5.56%
MarketGrader India All-Cap Growth Leaders Index (reflects no deduction for fees, expenses or taxes, except withholding taxes)*	-22.19%	-4.96%	-7.92%
S&P 500® Index (reflects no deduction for fees, expenses or taxes)	31.49%	11.70%	15.12%

*Prior to May 1, 2020, the Fund sought to replicate as closely as possible, before fees and expenses, the price and yield performance of the Prior Index. Therefore, the performance information included in this table reflects the performance of the Fund while seeking to track the Prior Index. Additionally, the index data included in this table reflects that of the Prior Index. From May 1, 2020, the index data will reflect that of the India Index.

See "License Agreements and Disclaimers" for important information about the Fund's benchmark index.

PORTFOLIO MANAGEMENT

Investment Adviser. Van Eck Associates Corporation.

Portfolio Managers. The following individuals are jointly and primarily responsible for the day-to-day management of the Fund's portfolio:

Name	Title with Adviser	Date Began Managing the Fund
Peter H. Liao	Portfolio Manager	August 2010
Guo Hua (Jason) Jin	Portfolio Manager	March 2018

PURCHASE AND SALE OF FUND SHARES

For important information about the purchase and sale of Fund Shares, tax information and payments to broker-dealers and other financial intermediaries, please turn to the "Summary Information About Purchases and Sales of Fund Shares, Taxes and Payments to Broker-Dealers and Other Financial Intermediaries" section of this Prospectus.

SUMMARY INFORMATION

INVESTMENT OBJECTIVE

VanEck Vectors® Indonesia Index ETF (the "Fund") seeks to replicate as closely as possible, before fees and expenses, the price and yield performance of the MVIS® Indonesia Index (the "Indonesia Index").

FUND FEES AND EXPENSES

The following tables describe the fees and expenses that you may pay if you buy and hold shares of the Fund ("Shares").

Shareholder Fees (fees paid directly from your investment) None

Annual Fund Operating Expenses

(expenses that you pay each year as a percentage of the value of your investment)

Management Fee	0.50%
Other Expenses	0.30%
Total Annual Fund Operating Expensed ^{a)}	0.80%
Fee Waivers and Expense Reimbursement ^(a)	-0.23%
Total Annual Fund Operating Expenses After Fee Waivers and Expense Reimbursement ^(a)	0.57%

⁽a) Van Eck Associates Corporation (the "Adviser") has agreed to waive fees and/or pay Fund expenses to the extent necessary to prevent the operating expenses of the Fund (excluding acquired fund fees and expenses, interest expense, trading expenses, taxes and extraordinary expenses) from exceeding 0.57% of the Fund's average daily net assets per year until at least May 1, 2021. During such time, the expense limitation is expected to continue until the Fund's Board of Trustees acts to discontinue all or a portion of such expense limitation.

EXPENSE EXAMPLE

This example is intended to help you compare the cost of investing in the Fund with the cost of investing in other funds. This example does not take into account brokerage commissions that you pay when purchasing or selling Shares of the Fund.

The example assumes that you invest \$10,000 in the Fund for the time periods indicated and then redeem all of your Shares at the end of those periods. The example also assumes that your investment has a 5% annual return and that the Fund's operating expenses remain the same (except that the example incorporates the fee waivers and/or expense reimbursement arrangement for only the first year). Although your actual costs may be higher or lower, based on these assumptions, your costs would be:

YEAR	EXPENSES
TLAN	
1	\$58
3	\$232
5	\$58 \$232 \$422 \$968
10	\$968

PORTFOLIO TURNOVER

The Fund will pay transaction costs, such as commissions, when it purchases and sells securities (or "turns over" its portfolio). A higher portfolio turnover will cause the Fund to incur additional transaction costs and may result in higher taxes when Fund Shares are held in a taxable account. These costs, which are not reflected in annual fund operating expenses or in the example, may affect the Fund's performance. During the most recent fiscal year, the Fund's portfolio turnover rate was 10% of the average value of its portfolio.

PRINCIPAL INVESTMENT STRATEGIES

The Fund normally invests at least 80% of its total assets in securities that comprise the Fund's benchmark index. The Indonesia Index includes securities of Indonesian companies. A company is generally considered to be an Indonesian company if it is incorporated in Indonesia or is incorporated outside of Indonesia but has at least 50% of its revenues/related assets in Indonesia. Such companies may include small- and medium-capitalization companies. As of December 31, 2019, the Indonesia Index included 41 securities of companies with a market capitalization range of between approximately \$655.8 million and \$59.4 billion and a weighted average market capitalization of \$17.3 billion. These amounts are subject to change. The Fund's 80% investment policy is non-fundamental and may be changed without shareholder approval upon 60 days' prior written notice to shareholders.

The Fund, using a "passive" or indexing investment approach, attempts to approximate the investment performance of the Indonesia Index by investing in a portfolio of securities that generally replicates the Indonesia Index. Unlike many investment companies that try to "beat" the performance of a benchmark index, the Fund does not try to "beat" the Indonesia Index and does not seek temporary defensive positions when markets decline or appear overvalued. Indexing may eliminate the chance that the Fund will substantially outperform the Indonesia Index but also may reduce some of the risks of active management, such as poor security selection.

The Fund is classified as a non-diversified fund under the Investment Company Act of 1940, as amended (the "1940 Act"), and, therefore, may invest a greater percentage of its assets in a particular issuer. The Fund may concentrate its investments in a particular industry or group of industries to the extent that the Indonesia Index concentrates in an industry or group of industries. As of December 31, 2019, the Fund was concentrated in the financials sector, and each of the basic materials, consumer discretionary and consumer staples sectors represented a significant portion of the Fund.

PRINCIPAL RISKS OF INVESTING IN THE FUND

Investors in the Fund should be willing to accept a high degree of volatility in the price of the Fund's Shares and the possibility of significant losses. An investment in the Fund involves a substantial degree of risk. An investment in the Fund is not a deposit with a bank and is not insured or guaranteed by the Federal Deposit Insurance Corporation or any other government agency. Therefore, you should consider carefully the following risks before investing in the Fund, each of which could significantly and adversely affect the value of an investment in the Fund.

Special Risk Considerations of Investing in Indonesian Issuers. Investments in securities of Indonesian issuers, including issuers located outside of Indonesia that generate significant revenues from Indonesia, involve risks and special considerations not typically associated with investments in the U.S. securities markets. Such heightened risks include, among others, expropriation and/or nationalization of assets, restrictions on and government intervention in international trade, confiscatory taxation, currency devaluations, high rates of inflation, corruption, political instability, including authoritarian and/or military involvement in governmental decision making, sectarian and separatist violence, armed conflict, acts of terrorism, the impact on the economy as a result of civil war, and social instability as a result of religious, ethnic and/or socioeconomic unrest. In addition, the Indonesian economy is dependent upon trade with other nations, including China, Japan, Singapore and the United States. Adverse conditions or changes in relationships with Indonesia's major trading partners may significantly impact the Indonesian economy. Indonesia has experienced acts of terrorism that have targeted foreigners. Such acts of terrorism have had a negative impact on tourism, an important sector of the Indonesian economy.

The securities markets of Indonesia are characterized by a small number of company listings and are underdeveloped and often considered to be less correlated to global economic cycles than those markets located in more developed countries. As a result, securities markets in Indonesia are subject to greater risks associated with market volatility, lower market capitalization, lower trading volume, illiquidity, inflation, greater price fluctuations, uncertainty regarding the existence of trading markets, governmental control and heavy regulation of labor and industry. Moreover, trading on securities markets may be suspended altogether.

The government in Indonesia may restrict or control to varying degrees the ability of foreign investors to invest in securities of issuers located or operating in Indonesia. These restrictions and/or controls may at times limit or prevent foreign investment in securities of issuers located or operating in Indonesia. Moreover, governmental approval or special licenses may be required prior to investments by foreign investors and may limit the amount of investments by foreign investors in a particular industry and/or issuer and may limit such foreign investment to a certain class of securities of an issuer that may have less advantageous rights than the classes available for purchase by domiciliaries of Indonesia and/or impose additional taxes on foreign investors. Indonesia's securities laws are unsettled and judicial enforcement of contracts with foreign entities is inconsistent and, as a result of pervasive corruption, is subject to the risk that cases will not be judged impartially. These factors, among others, make investing in issuers located or operating in Indonesia significantly riskier than investing in issuers located or operating in more developed countries, and any one of them could cause a decline in the value of the Fund's Shares.

Risk of Investing in Foreign Securities. Investments in the securities of foreign issuers involve risks beyond those associated with investments in U.S. securities. These additional risks include greater market volatility, the availability of less reliable financial information, higher transactional and custody costs, taxation by foreign governments, decreased market liquidity and political instability. Because certain foreign securities markets may be limited in size, the activity of large traders may have an undue influence on the prices of securities that trade in such markets. The Fund invests in securities of issuers located in countries whose economies are heavily dependent upon trading with key partners. Any reduction in this trading may have an adverse impact on the Fund's investments.

Risk of Investing in Emerging Market Issuers. Investments in securities of emerging market issuers are exposed to a number of risks that may make these investments volatile in price or difficult to trade. Emerging markets are more likely than developed markets to experience problems with the clearing and settling of trades, as well as the holding of securities by local banks, agents and depositories. Political risks may include unstable governments, nationalization, restrictions on foreign ownership, laws that prevent investors from getting their money out of a country and legal systems that do not protect property rights as well as the laws of the United States. Market risks may also include economies that concentrate in only a few industries, securities issues that

are held by only a few investors, liquidity issues and limited trading capacity in local exchanges and the possibility that markets or issues may be manipulated by foreign nationals who have inside information.

Foreign Currency Risk. Because the Fund's assets may be invested in securities denominated in foreign currencies, the proceeds received by the Fund from these investments will generally be in foreign currencies. The Fund's exposure to foreign currencies and changes in the value of foreign currencies versus the U.S. dollar may result in reduced returns for the Fund, and the value of certain foreign currencies may be subject to a high degree of fluctuation. Moreover, the Fund may incur costs in connection with conversions between U.S. dollars and foreign currencies.

Risk of Investing in Depositary Receipts. The Fund may invest in depositary receipts which involve similar risks to those associated with investments in foreign securities. Depositary receipts are receipts listed on U.S. or foreign exchanges issued by banks or trust companies that entitle the holder to all dividends and capital gains that are paid out on the underlying foreign shares. Investments in depositary receipts may be less liquid than the underlying shares in their primary trading market and, if not included in the Indonesia Index, may negatively affect the Fund's ability to replicate the performance of the Indonesia Index.

Risk of Investing in the Basic Materials Sector. The Fund will be sensitive to, and its performance may depend to a greater extent on, the overall condition of the basic materials sector. Companies engaged in the production and distribution of basic materials may be adversely affected by changes in world events, political and economic conditions, energy conservation, environmental policies, commodity price volatility, changes in exchange rates, imposition of import controls, increased competition, depletion of resources and labor relations.

Risk of Investing in the Consumer Discretionary Sector. The Fund will be sensitive to, and its performance may depend to a greater extent on, the overall condition of the consumer discretionary sector. Companies in the consumer discretionary sector are subject to fluctuations in supply and demand. These companies may also be adversely affected by changes in consumer spending as a result of world events, political and economic conditions, commodity price volatility, changes in exchange rates, imposition of import controls, increased competition, depletion of resources and labor relations.

Risk of Investing in the Consumer Staples Sector. The Fund will be sensitive to, and its performance may depend to a greater extent on, the overall condition of the consumer staples sector. Companies in the consumer staples sector may be adversely affected by changes in the worldwide economy, consumer spending, competition, demographics and consumer preferences, exploration and production spending.

Risk of Investing in the Financials Sector. The Fund will be sensitive to, and its performance may depend to a greater extent on, the overall condition of the financials sector. Companies in the financials sector may be subject to extensive government regulation that affects the scope of their activities, the prices they can charge and the amount of capital they must maintain. The profitability of companies in the financials sector may be adversely affected by increases in interest rates, by loan losses, which usually increase in economic downturns, and by credit rating downgrades. In addition, the financials sector has undergone, and may continue to undergo, changes, including continuing consolidations, development of new products and structures and changes to its regulatory framework. Furthermore, some companies in the financials sector perceived as benefitting from government intervention in the past may be subject to future government-imposed restrictions on their businesses or face increased government involvement in their operations. Increased government involvement in the financials sector, including measures such as taking ownership positions in financial institutions, could result in a dilution of the Fund's investments in financial institutions.

Risk of Investing in Small- and Medium-Capitalization Companies. Small- and medium-capitalization companies may be more volatile and more likely than large-capitalization companies to have narrower product lines, fewer financial resources, less management depth and experience and less competitive strength. In addition, these companies often have greater price volatility, lower trading volume and less liquidity than larger more established companies. Returns on investments in securities of small- and medium-capitalization companies could trail the returns on investments in securities of large-capitalization companies.

Equity Securities Risk. The value of the equity securities held by the Fund may fall due to general market and economic conditions, perceptions regarding the markets in which the issuers of securities held by the Fund participate, or factors relating to specific issuers in which the Fund invests. Equity securities are subordinated to preferred securities and debt in a company's capital structure with respect to priority in right to a share of corporate income, and therefore will be subject to greater dividend risk than preferred securities or debt instruments. In addition, while broad market measures of equity securities have historically generated higher average returns than fixed income securities, equity securities have generally also experienced significantly more volatility in those returns, although under certain market conditions fixed income securities may have comparable or greater price volatility.

Market Risk. The prices of the securities in the Fund are subject to the risks associated with investing in the securities market, including general economic conditions, sudden and unpredictable drops in value, exchange trading suspensions and closures and public health risks. These risks may be magnified if certain social, political, economic and other conditions and events (such as natural disasters, epidemics and pandemics, terrorism, conflicts and social unrest) adversely interrupt the global economy; in these

and other circumstances, such events or developments might affect companies world-wide. An investment in the Fund may lose money.

Operational Risk. The Fund is exposed to operational risk arising from a number of factors, including, but not limited to, human error, processing and communication errors, errors of the Fund's service providers, counterparties or other third parties, failed or inadequate processes and technology or system failures.

Index Tracking Risk. The Fund's return may not match the return of the Indonesia Index for a number of reasons. For example, the Fund incurs a number of operating expenses, including taxes, not applicable to the Indonesia Index and incurs costs associated with buying and selling securities, especially when rebalancing the Fund's securities holdings to reflect changes in the composition of the Indonesia Index, which are not factored into the return of the Indonesia Index. Transaction costs, including brokerage costs, will decrease the Fund's net asset value ("NAV") to the extent not offset by the transaction fee payable by an Authorized Participant ("AP"). Market disruptions and regulatory restrictions could have an adverse effect on the Fund's ability to adjust its exposure to the required levels in order to track the Indonesia Index. Errors in the Indonesia Index data, the Indonesia Index computations and/or the construction of the Indonesia Index in accordance with its methodology may occur from time to time and may not be identified and corrected by the Indonesia Index provider for a period of time or at all, which may have an adverse impact on the Fund and its shareholders. Shareholders should understand that any gains from the Indonesia Index provider's errors will be kept by the Fund and its shareholders and any losses or costs resulting from the Indonesia Index provider's errors will be borne by the Fund and its shareholders. When the Indonesia Index is rebalanced and the Fund in turn rebalances its portfolio to attempt to increase the correlation between the Fund's portfolio and the Indonesia Index, any transaction costs and market exposure arising from such portfolio rebalancing will be borne directly by the Fund and its shareholders. Apart from scheduled rebalances, the Indonesia Index provider or its agents may carry out additional ad hoc rebalances to the Indonesia Index. Therefore, errors and additional ad hoc rebalances carried out by the Indonesia Index provider or its agents to the Indonesia Index may increase the costs to and the tracking error risk of the Fund. In addition, the Fund may not invest in certain securities included in the Indonesia Index, or invest in them in the exact proportions in which they are represented in the Indonesia Index. The Fund's performance may also deviate from the return of the Indonesia Index due to legal restrictions or limitations imposed by the governments of certain countries, certain listing standards of the Fund's listing exchange (the "Exchange"), a lack of liquidity on stock exchanges in which such securities trade, potential adverse tax consequences or other regulatory reasons (such as diversification requirements). The Fund may value certain of its investments and/or other assets based on fair value prices. To the extent the Fund calculates its NAV based on fair value prices and the value of the Indonesia Index is based on securities' closing prices on local foreign markets (i.e., the value of the Indonesia Index is not based on fair value prices), the Fund's ability to track the Indonesia Index may be adversely affected. In addition, any issues the Fund encounters with regard to currency convertibility (including the cost of borrowing funds, if any) and repatriation may also increase the index tracking risk. When markets are volatile, the ability to sell securities at fair value prices may be adversely impacted and may result in additional trading costs and/or increase the index tracking risk. The Fund may also need to rely on borrowings to meet redemptions, which may lead to increased expenses. For tax efficiency purposes, the Fund may sell certain securities, and such sale may cause the Fund to realize a loss and deviate from the performance of the Indonesia Index. In light of the factors discussed above, the Fund's return may deviate significantly from the return of the Indonesia Index. Changes to the composition of the Indonesia Index in connection with a rebalancing or reconstitution of the Indonesia Index may cause the Fund to experience increased volatility. during which time the Fund's index tracking risk may be heightened.

Authorized Participant Concentration Risk. The Fund may have a limited number of financial institutions that act as APs, none of which are obligated to engage in creation and/or redemption transactions. To the extent that those APs exit the business, or are unable to or choose not to process creation and/or redemption orders, and no other AP is able to step forward to create and redeem, there may be a significantly diminished trading market for Shares or Shares may trade like closed-end funds at a discount (or premium) to NAV and possibly face trading halts and/or de-listing. The AP concentration risk may be heightened in scenarios where APs have limited or diminished access to the capital required to post collateral.

No Guarantee of Active Trading Market. While Shares are listed on the Exchange, there can be no assurance that an active trading market for the Shares will be maintained. Further, secondary markets may be subject to irregular trading activity, wide bid/ask spreads and extended trade settlement periods in times of market stress because market makers and APs may step away from making a market in the Shares and in executing creation and redemption orders, which could cause a material deviation in the Fund's market price from its NAV.

Trading Issues. Trading in Shares on the Exchange may be halted due to market conditions or for reasons that, in the view of the Exchange, make trading in Shares inadvisable. In addition, trading in Shares on the Exchange is subject to trading halts caused by extraordinary market volatility pursuant to the Exchange's "circuit breaker" rules. There can be no assurance that the requirements of the Exchange necessary to maintain the listing of the Fund will continue to be met or will remain unchanged.

Passive Management Risk. An investment in the Fund involves risks similar to those of investing in any fund invested in equity securities traded on an exchange, such as market fluctuations caused by such factors as economic and political developments, changes in interest rates and perceived trends in security prices. However, because the Fund is not "actively" managed, unless a specific security is removed from the Indonesia Index, the Fund generally would not sell a security because the security's issuer

was in financial trouble. Additionally, unusual market conditions may cause the Indonesia Index provider to postpone a scheduled rebalance or reconstitution, which could cause the Indonesia Index to vary from its normal or expected composition. Therefore, the Fund's performance could be lower than funds that may actively shift their portfolio assets to take advantage of market opportunities or to lessen the impact of a market decline or a decline in the value of one or more issuers.

Fund Shares Trading, Premium/Discount Risk and Liquidity of Fund Shares. The market price of the Shares may fluctuate in response to the Fund's NAV, the intraday value of the Fund's holdings and supply and demand for Shares. The Adviser cannot predict whether Shares will trade above, below, or at their most recent NAV. Disruptions to creations and redemptions, the existence of market volatility or potential lack of an active trading market for Shares (including through a trading halt), as well as other factors, may result in Shares trading at a significant premium or discount to NAV or to the intraday value of the Fund's holdings. If a shareholder purchases Shares at a time when the market price is at a premium to the NAV or sells Shares at a time when the market price is at a discount to the NAV, the shareholder may pay significantly more or receive significantly less than the underlying value of the Shares that were bought or sold or the shareholder may be unable to sell his or her Shares. The securities held by the Fund may be traded in markets that close at a different time than the Exchange. Liquidity in those securities may be reduced after the applicable closing times. Accordingly, during the time when the Exchange is open but after the applicable market closing, fixing or settlement times, bid-ask spreads on the Exchange and the resulting premium or discount to the Shares' NAV may widen. Additionally, in stressed market conditions, the market for the Fund's Shares may become less liquid in response to deteriorating liquidity in the markets for the Fund's underlying portfolio holdings. There are various methods by which investors can purchase and sell Shares. Investors should consult their financial intermediaries before purchasing or selling Shares of the Fund.

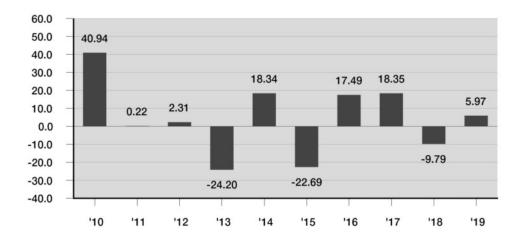
Non-Diversified Risk. The Fund is classified as a "non-diversified" fund under the 1940 Act. Therefore, the Fund may invest a relatively high percentage of its assets in a smaller number of issuers or may invest a larger proportion of its assets in a single issuer. Moreover, the gains and losses on a single investment may have a greater impact on the Fund's NAV and may make the Fund more volatile than more diversified funds.

Concentration Risk. The Fund's assets may be concentrated in a particular sector or sectors or industry or group of industries to the extent the Indonesia Index concentrates in a particular sector or sectors or industry or group of industries. To the extent that the Fund is concentrated in a particular sector or sectors or industry or group of industries, the Fund will be subject to the risk that economic, political or other conditions that have a negative effect on those sectors and/or industries may negatively impact the Fund to a greater extent than if the Fund's assets were invested in a wider variety of sectors or industries.

PERFORMANCE

The bar chart that follows shows how the Fund performed for the calendar years shown. The table below the bar chart shows the Fund's average annual returns (before and after taxes). The bar chart and table provide an indication of the risks of investing in the Fund by comparing the Fund's performance from year to year and by showing how the Fund's average annual returns for the one year, five year, ten year and/or since inception periods, as applicable, compared with the Fund's benchmark index and a broad measure of market performance. All returns assume reinvestment of dividends and distributions. The Fund's past performance (before and after taxes) is not necessarily indicative of how the Fund will perform in the future. Updated performance information is available online at www.vaneck.com.

Annual Total Returns (%)—Calendar Years



Best Quarter: 18.73% 1Q '14 **Worst Quarter:** -24.79% 3Q '15

Average Annual Total Returns for the Periods Ended December 31, 2019

The after-tax returns presented in the table below are calculated using the highest historical individual federal marginal income tax rates and do not reflect the impact of state and local taxes. Your actual after-tax returns will depend on your specific tax situation and may differ from those shown below. After-tax returns are not relevant to investors who hold Shares of the Fund through tax-deferred arrangements, such as 401(k) plans or individual retirement accounts.

	Past One Year	Past Five Years	Past Ten Years
VanEck Vectors Indonesia Index ETF (return before taxes)	5.97%	0.55%	2.91%
VanEck Vectors Indonesia Index ETF (return after taxes on distributions)	5.76%	0.29%	2.56%
VanEck Vectors Indonesia Index ETF (return after taxes on distributions	4.21%	0.59%	2.39%
and sale of Fund Shares)			
MVIS Indonesia Index (reflects no deduction for fees, expenses or taxes, except withholding taxes)	6.36%	1.09%	3.50%
S&P 500® Index (reflects no deduction for fees, expenses or taxes)	31.49%	11.70%	13.56%

See "License Agreements and Disclaimers" for important information about the Fund's benchmark index.

PORTFOLIO MANAGEMENT

Investment Adviser. Van Eck Associates Corporation.

Portfolio Managers. The following individuals are jointly and primarily responsible for the day-to-day management of the Fund's portfolio:

Name	Title with Adviser	Date Began Managing the Fund
Peter H. Liao	Portfolio Manager	January 2009
Guo Hua (Jason) Jin	Portfolio Manager	March 2018

PURCHASE AND SALE OF FUND SHARES

For important information about the purchase and sale of Fund Shares, tax information and payments to broker-dealers and other financial intermediaries, please turn to the "Summary Information About Purchases and Sales of Fund Shares, Taxes and Payments to Broker-Dealers and Other Financial Intermediaries" section of this Prospectus.

SUMMARY INFORMATION

INVESTMENT OBJECTIVE

VanEck Vectors® Israel ETF (the "Fund") seeks to replicate as closely as possible, before fees and expenses, the price and yield performance of the BlueStar Israel Global Index® (the "Israel Index").

FUND FEES AND EXPENSES

The following tables describe the fees and expenses that you may pay if you buy and hold shares of the Fund ("Shares").

Shareholder Fees (fees paid directly from your investment)	None
--	------

Annual Fund Operating Expenses

(expenses that you pay each year as a percentage of the value of your investment)

Management Fee	0.50%
Other Expenses ^(a)	0.38%
Total Annual Fund Operating Expenses ^{b)}	0.88%
Fee Waivers and Expense Reimbursement(a)(b)	-0.26%
Total Annual Fund Operating Expenses After Fee Waivers and Expense Reimbursement ⁽⁰⁾	0.62%

⁽a) Other Expenses and Fee Waivers and Expense Reimbursement have been restated to reflect current fees.

EXPENSE EXAMPLE

This example is intended to help you compare the cost of investing in the Fund with the cost of investing in other funds. This example does not take into account brokerage commissions that you pay when purchasing or selling Shares of the Fund.

The example assumes that you invest \$10,000 in the Fund for the time periods indicated and then redeem all of your Shares at the end of those periods. The example also assumes that your investment has a 5% annual return and that the Fund's operating expenses remain the same (except that the example incorporates the fee waivers and/or expense reimbursement arrangement for only the first year). Although your actual costs may be higher or lower, based on these assumptions, your costs would be:

EXPENSES
\$63
\$255
\$63 \$255 \$462 \$1,060
\$1,060

PORTFOLIO TURNOVER

The Fund will pay transaction costs, such as commissions, when it purchases and sells securities (or "turns over" its portfolio). A higher portfolio turnover will cause the Fund to incur additional transaction costs and may result in higher taxes when Fund Shares are held in a taxable account. These costs, which are not reflected in annual fund operating expenses or in the example, may affect the Fund's performance. During the most recent fiscal year, the Fund's portfolio turnover rate was 14% of the average value of its portfolio.

PRINCIPAL INVESTMENT STRATEGIES

The Fund normally invests at least 80% of its total assets in securities that comprise the Fund's benchmark index. The Israel Index is comprised of equity securities, which may include depositary receipts, of publicly traded companies that are generally considered by BlueStar Global Investors, LLC ("BlueStar" or the "Index Provider") to be Israeli companies. The Index Provider considers a range of factors such as domicile, country of company formation/founding, primary location of management, operations and/or research and development facilities, tax status, location of revenues and employees, among others, when determining whether a company will be included in the Israel Index. The Israel Index generally only includes the largest and most

Van Eck Associates Corporation (the "Adviser") has agreed to waive fees and/or pay Fund expenses to the extent necessary to prevent the operating expenses of the Fund (excluding acquired fund fees and expenses, interest expense, trading expenses, taxes and extraordinary expenses) from exceeding 0.59% of the Fund's average daily net assets per year until at least May 1, 2021. During such time, the expense limitation is expected to continue until the Fund's Board of Trustees acts to discontinue all or a portion of such expense limitation.

liquid companies as well as mid-capitalization and small-capitalization companies that display sufficient liquidity for global investors, as determined by the Index Provider. The Fund may also utilize depositary receipts to seek performance that corresponds to the Fund's benchmark index. Investments in depositary receipts of Israeli companies whose securities are represented in the Israel Index will count towards satisfaction of the Fund's 80% investment policy. As of December 31, 2019, the Israel Index included 130 securities of companies with a market capitalization range of between approximately \$24.3 million and \$16.7 billion and a weighted average market capitalization of \$6.0 billion. These amounts are subject to change. The Fund's 80% investment policy is non-fundamental and may be changed without shareholder approval upon 60 days' prior written notice to shareholders.

The Fund, using a "passive" or indexing investment approach, attempts to approximate the investment performance of the Israel Index by investing in a portfolio of securities that generally replicates the Israel Index. Unlike many investment companies that try to "beat" the performance of a benchmark index, the Fund does not try to "beat" the Israel Index and does not seek temporary defensive positions when markets decline or appear overvalued. Indexing may eliminate the chance that the Fund will substantially outperform the Israel Index but also may reduce some of the risks of active management, such as poor security selection.

The Fund is classified as a non-diversified fund under the Investment Company Act of 1940, as amended (the "1940 Act"), and, therefore, may invest a greater percentage of its assets in a particular issuer. The Fund may concentrate its investments in a particular industry or group of industries to the extent that the Israel Index concentrates in an industry or group of industries. As of December 31, 2019, the Fund was concentrated in the information technology sector, and each of the financials and health care sectors represented a significant portion of the Fund.

PRINCIPAL RISKS OF INVESTING IN THE FUND

Investors in the Fund should be willing to accept a high degree of volatility in the price of the Fund's Shares and the possibility of significant losses. An investment in the Fund involves a substantial degree of risk. An investment in the Fund is not a deposit with a bank and is not insured or guaranteed by the Federal Deposit Insurance Corporation or any other government agency. Therefore, you should consider carefully the following risks before investing in the Fund, each of which could significantly and adversely affect the value of an investment in the Fund.

Special Risk Considerations of Investing in Israeli Issuers. Investments in securities of Israeli issuers, including issuers located outside of Israel that generate significant revenues from Israel, involve risks and special considerations not typically associated with investments in the U.S. securities markets. Among other things, Israel's economy depends on imports of certain key items, such as crude oil, natural gas, coal, grains, raw materials, and military equipment. Israel's relations with the Palestinian Authority and certain neighboring countries such as Lebanon, Syria and Iran, among others, have at times been strained due to territorial disputes, historical animosities or security concerns, which may cause uncertainty in the Israeli markets and adversely affect the overall economy. The Israeli economy is also dependent upon external trade with other economies, notably the United States, China, Japan, Canada and European Union ("EU") countries. Any reduction in these trade flows may have an adverse impact on the Fund's investments.

Israel has experienced a history of hostile relations with several countries in the Middle-East region. Israel and its citizens have also been the target of periodic acts of terrorism that have the potential to disrupt economic activity in the country, and certain terrorist groups are committed to violence against Israel. Current hostilities and the potential for future hostilities may diminish the value of companies whose principal operations or headquarters are located in Israel. Actual hostilities or the threat of future hostilities may cause significant volatility in the share price of companies based in or having significant operations in Israel.

Risk of Investing in Foreign Securities. Investments in the securities of foreign issuers involve risks beyond those associated with investments in U.S. securities. These additional risks include greater market volatility, the availability of less reliable financial information, higher transactional and custody costs, taxation by foreign governments, decreased market liquidity and political instability. Because certain foreign securities markets may be limited in size, the activity of large traders may have an undue influence on the prices of securities that trade in such markets. The Fund invests in securities of issuers located in countries whose economies are heavily dependent upon trading with key partners. Any reduction in this trading may have an adverse impact on the Fund's investments.

Foreign Currency Risk. Because the Fund's assets may be invested in securities denominated in foreign currencies, the proceeds received by the Fund from these investments will generally be in foreign currencies. The Fund's exposure to foreign currencies and changes in the value of foreign currencies versus the U.S. dollar may result in reduced returns for the Fund, and the value of certain foreign currencies may be subject to a high degree of fluctuation. Moreover, the Fund may incur costs in connection with conversions between U.S. dollars and foreign currencies.

Risk of Investing in Depositary Receipts. The Fund may invest in depositary receipts which involve similar risks to those associated with investments in foreign securities. Depositary receipts are receipts listed on U.S. or foreign exchanges issued by banks or trust companies that entitle the holder to all dividends and capital gains that are paid out on the underlying foreign shares. Investments in depositary receipts may be less liquid than the underlying shares in their primary trading market and, if not included in the Israel Index, may negatively affect the Fund's ability to replicate the performance of the Israel Index.

Risk of Investing in the Financials Sector. The Fund will be sensitive to, and its performance may depend to a greater extent on, the overall condition of the financials sector. Companies in the financials sector may be subject to extensive government regulation that affects the scope of their activities, the prices they can charge and the amount of capital they must maintain. The profitability of companies in the financials sector may be adversely affected by increases in interest rates, by loan losses, which usually increase in economic downturns, and by credit rating downgrades. In addition, the financials sector has undergone, and may continue to undergo, changes, including continuing consolidations, development of new products and structures and changes to its regulatory framework. Furthermore, some companies in the financials sector perceived as benefitting from government intervention in the past may be subject to future government-imposed restrictions on their businesses or face increased government involvement in their operations. Increased government involvement in the financials sector, including measures such as taking ownership positions in financial institutions, could result in a dilution of the Fund's investments in financial institutions.

Risk of Investing in the Health Care Sector. The Fund will be sensitive to, and its performance may depend to a greater extent on, the overall condition of the health care sector. Companies in the health care sector may be affected by extensive government regulation, restrictions on government reimbursement for medical expenses, rising costs of medical products and services, pricing pressure, an increased emphasis on outpatient services, limited number of products, industry innovation, changes in technologies and other market developments. Many health care companies are heavily dependent on patent protection and are subject to extensive litigation based on product liability and similar claims.

Risk of Investing in the Information Technology Sector. The Fund will be sensitive to, and its performance may depend to a greater extent on, the overall condition of the information technology sector. Information technology companies face intense competition, both domestically and internationally, which may have an adverse effect on profit margins. Information technology companies may have limited product lines, markets, financial resources or personnel. The products of information technology companies may face product obsolescence due to rapid technological developments and frequent new product introduction, unpredictable changes in growth rates and competition for the services of qualified personnel. Companies in the information technology sector are heavily dependent on patent protection and the expiration of patents may adversely affect the profitability of these companies.

Risk of Investing in Micro-Capitalization Companies. Micro-capitalization companies are subject to substantially greater risks of loss and price fluctuations because their earnings and revenues tend to be less predictable (and some companies may be experiencing significant losses), and their share prices tend to be more volatile and their markets less liquid than companies with larger market capitalizations. The shares of micro-capitalization companies tend to trade less frequently than those of larger, more established companies, which can adversely affect the pricing of these securities and the future ability to sell those securities.

Risk of Investing in Small- and Medium-Capitalization Companies. Small- and medium-capitalization companies may be more volatile and more likely than large-capitalization companies to have narrower product lines, fewer financial resources, less management depth and experience and less competitive strength. In addition, these companies often have greater price volatility, lower trading volume, and less liquidity than larger more established companies. Returns on investments in securities of small- and medium-capitalization companies could trail the returns on investments in securities of large-capitalization companies.

Equity Securities Risk. The value of the equity securities held by the Fund may fall due to general market and economic conditions, perceptions regarding the markets in which the issuers of securities held by the Fund participate, or factors relating to specific issuers in which the Fund invests. Equity securities are subordinated to preferred securities and debt in a company's capital structure with respect to priority in right to a share of corporate income, and therefore will be subject to greater dividend risk than preferred securities or debt instruments. In addition, while broad market measures of equity securities have historically generated higher average returns than fixed income securities, equity securities have generally also experienced significantly more volatility in those returns, although under certain market conditions fixed income securities may have comparable or greater price volatility.

Market Risk. The prices of the securities in the Fund are subject to the risks associated with investing in the securities market, including general economic conditions, sudden and unpredictable drops in value, exchange trading suspensions and closures and public health risks. These risks may be magnified if certain social, political, economic and other conditions and events (such as natural disasters, epidemics and pandemics, terrorism, conflicts and social unrest) adversely interrupt the global economy; in these and other circumstances, such events or developments might affect companies world-wide. An investment in the Fund may lose money.

Operational Risk. The Fund is exposed to operational risk arising from a number of factors, including, but not limited to, human error, processing and communication errors, errors of the Fund's service providers, counterparties or other third parties, failed or inadequate processes and technology or system failures.

Index Tracking Risk. The Fund's return may not match the return of the Israel Index for a number of reasons. For example, the Fund incurs a number of operating expenses, including taxes, not applicable to the Israel Index and incurs costs associated with buying and selling securities, especially when rebalancing the Fund's securities holdings to reflect changes in the composition of the Israel Index, which are not factored into the return of the Israel Index. Transaction costs, including brokerage costs, will

decrease the Fund's net asset value ("NAV") to the extent not offset by the transaction fee payable by an Authorized Participant ("AP"). Market disruptions and regulatory restrictions could have an adverse effect on the Fund's ability to adjust its exposure to the required levels in order to track the Israel Index. Errors in the Israel Index data, the Israel Index computations and/or the construction of the Israel Index in accordance with its methodology may occur from time to time and may not be identified and corrected by the Israel Index Provider for a period of time or at all, which may have an adverse impact on the Fund and its shareholders. Shareholders should understand that any gains from the Israel Index provider's errors will be kept by the Fund and its shareholders and any losses or costs resulting from the Israel Index provider's errors will be borne by the Fund and its shareholders. When the Israel Index is rebalanced and the Fund in turn rebalances its portfolio to attempt to increase the correlation between the Fund's portfolio and the Israel Index, any transaction costs and market exposure arising from such portfolio rebalancing will be borne directly by the Fund and its shareholders. Apart from scheduled rebalances, the Israel Index provider or its agents may carry out additional ad hoc rebalances to the Israel Index. Therefore, errors and additional ad hoc rebalances carried out by the Israel Index provider or its agents to the Israel Index may increase the costs to and the tracking error risk of the Fund. In addition, the Fund may not invest in certain securities included in the Israel Index, or invest in them in the exact proportions in which they are represented in the Israel Index. The Fund's performance may also deviate from the return of the Israel Index due to legal restrictions or limitations imposed by the governments of certain countries, certain listing standards of the Fund's listing exchange (the "Exchange"), a lack of liquidity on stock exchanges in which such securities trade, potential adverse tax consequences or other regulatory reasons (such as diversification requirements). The Fund may value certain of its investments and/or other assets based on fair value prices. To the extent the Fund calculates its NAV based on fair value prices and the value of the Israel Index is based on securities' closing prices on local foreign markets (i.e., the value of the Israel Index is not based on fair value prices), the Fund's ability to track the Israel Index may be adversely affected. In addition, any issues the Fund encounters with regard to currency convertibility (including the cost of borrowing funds, if any) and repatriation may also increase the index tracking risk. When markets are volatile, the ability to sell securities at fair value prices may be adversely impacted and may result in additional trading costs and/or increase the index tracking risk. For tax efficiency purposes, the Fund may sell certain securities, and such sale may cause the Fund to realize a loss and deviate from the performance of the Israel Index. In light of the factors discussed above, the Fund's return may deviate significantly from the return of the Israel Index. Changes to the composition of the Israel Index in connection with a rebalancing or reconstitution of the Israel Index may cause the Fund to experience increased volatility, during which time the Fund's index tracking risk may be heightened.

Authorized Participant Concentration Risk. The Fund may have a limited number of financial institutions that act as APs, none of which are obligated to engage in creation and/or redemption transactions. To the extent that those APs exit the business, or are unable to or choose not to process creation and/or redemption orders, and no other AP is able to step forward to create and redeem, there may be a significantly diminished trading market for Shares or Shares may trade like closed-end funds at a discount (or premium) to NAV and possibly face trading halts and/or de-listing. The AP concentration risk may be heightened in scenarios where APs have limited or diminished access to the capital required to post collateral.

No Guarantee of Active Trading Market. While Shares are listed on the Exchange, there can be no assurance that an active trading market for the Shares will be maintained. Further, secondary markets may be subject to irregular trading activity, wide bid/ask spreads and extended trade settlement periods in times of market stress because market makers and APs may step away from making a market in the Shares and in executing creation and redemption orders, which could cause a material deviation in the Fund's market price from its NAV.

Trading Issues. Trading in Shares on the Exchange may be halted due to market conditions or for reasons that, in the view of the Exchange, make trading in Shares inadvisable. In addition, trading in Shares on the Exchange is subject to trading halts caused by extraordinary market volatility pursuant to the Exchange's "circuit breaker" rules. There can be no assurance that the requirements of the Exchange necessary to maintain the listing of the Fund will continue to be met or will remain unchanged.

Passive Management Risk. An investment in the Fund involves risks similar to those of investing in any fund invested in equity securities traded on an exchange, such as market fluctuations caused by such factors as economic and political developments, changes in interest rates and perceived trends in security prices. However, because the Fund is not "actively" managed, unless a specific security is removed from the Israel Index, the Fund generally would not sell a security because the security's issuer was in financial trouble. Additionally, unusual market conditions may cause the Israel Index provider to postpone a scheduled rebalance or reconstitution, which could cause the Israel Index to vary from its normal or expected composition. Therefore, the Fund's performance could be lower than funds that may actively shift their portfolio assets to take advantage of market opportunities or to lessen the impact of a market decline or a decline in the value of one or more issuers.

Fund Shares Trading, Premium/Discount Risk and Liquidity of Fund Shares. The market price of the Shares may fluctuate in response to the Fund's NAV, the intraday value of the Fund's holdings and supply and demand for Shares. The Adviser cannot predict whether Shares will trade above, below, or at their most recent NAV. Disruptions to creations and redemptions, the existence of market volatility or potential lack of an active trading market for Shares (including through a trading halt), as well as other factors, may result in Shares trading at a significant premium or discount to NAV or to the intraday value of the Fund's holdings. If a shareholder purchases Shares at a time when the market price is at a premium to the NAV or sells Shares at a time when the market price is at a discount to the NAV, the shareholder may pay significantly more or receive significantly less than the underlying value of the Shares that were bought or sold or the shareholder may be unable to sell his or her Shares. The securities

VANECK VECTORS® ISRAEL ETF (continued)

held by the Fund may be traded in markets that close at a different time than the Exchange. Liquidity in those securities may be reduced after the applicable closing times. Accordingly, during the time when the Exchange is open but after the applicable market closing, fixing or settlement times, bid-ask spreads on the Exchange and the resulting premium or discount to the Shares' NAV may widen. Additionally, in stressed market conditions, the market for the Fund's Shares may become less liquid in response to deteriorating liquidity in the markets for the Fund's underlying portfolio holdings. There are various methods by which investors can purchase and sell Shares. Investors should consult their financial intermediaries before purchasing or selling Shares of the Fund.

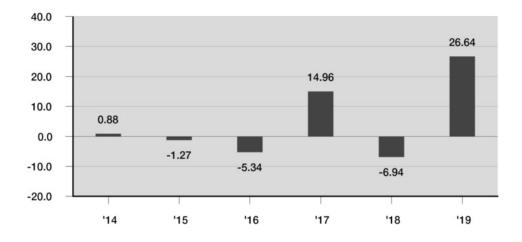
Non-Diversified Risk. The Fund is classified as a "non-diversified" fund under the 1940 Act. Therefore, the Fund may invest a relatively high percentage of its assets in a smaller number of issuers or may invest a larger proportion of its assets in a single issuer. Moreover, the gains and losses on a single investment may have a greater impact on the Fund's NAV and may make the Fund more volatile than more diversified funds.

Concentration Risk. The Fund's assets may be concentrated in a particular sector or sectors or industry or group of industries to the extent the Israel Index concentrates in a particular sector or sectors or industry or group of industries. To the extent that the Fund is concentrated in a particular sector or sectors or industry or group of industries, the Fund will be subject to the risk that economic, political or other conditions that have a negative effect on those sectors and/or industries may negatively impact the Fund to a greater extent than if the Fund's assets were invested in a wider variety of sectors or industries.

PERFORMANCE

The bar chart that follows shows how the Fund performed for the calendar years shown. The table below the bar chart shows the Fund's average annual returns (before and after taxes). The bar chart and table provide an indication of the risks of investing in the Fund by comparing the Fund's performance from year to year and by showing how the Fund's average annual returns for the one year, five year, ten year and/or since inception periods, as applicable, compared with the Fund's benchmark index and a broad measure of market performance. All returns assume reinvestment of dividends and distributions. The Fund's past performance (before and after taxes) is not necessarily indicative of how the Fund will perform in the future. Updated performance information is available online at www.vaneck.com.

Annual Total Returns (%) - Calendar Years



Best Quarter: 12.48% 1Q '19 **Worst Quarter:** -14.82% 4Q '18

Average Annual Total Returns for the Periods Ended December 31, 2019

The after-tax returns presented in the table below are calculated using the highest historical individual federal marginal income tax rates and do not reflect the impact of state and local taxes. Your actual after-tax returns will depend on your specific tax situation and may differ from those shown below. After-tax returns are not relevant to investors who hold Shares of the Fund through tax-deferred arrangements, such as 401(k) plans or individual retirement accounts.

	Past One Year	Past Five Years	Since Inception (6/25/2013)
VanEck Vectors Israel ETF (return before taxes)	26.64%	4.83%	6.69%
VanEck Vectors Israel ETF (return after taxes on distributions)	26.42%	4.65%	6.37%
VanEck Vectors Israel ETF (return after taxes on distributions	16.26%	3.84%	5.28%
and sale of Fund Shares)			
BlueStar Israel Global Index® (reflects no deduction for fees,	27.26%	5.23%	7.16%
expenses or taxes, except withholding taxes)			
S&P 500® Index (reflects no deduction for fees, expenses or taxes)	31.49%	11.70%	13.83%

See "License Agreements and Disclaimers" for important information about the Fund's benchmark index.

PORTFOLIO MANAGEMENT

Investment Adviser. Van Eck Associates Corporation.

Portfolio Managers. The following individuals are jointly and primarily responsible for the day-to-day management of the Fund's portfolio:

Name	Title with Adviser	Date Began Managing the Fund
Peter H. Liao	Portfolio Manager	June 2013
Guo Hua (Jason) Jin	Portfolio Manager	March 2018

PURCHASE AND SALE OF FUND SHARES

For important information about the purchase and sale of Fund Shares, tax information and payments to broker-dealers and other financial intermediaries, please turn to the "Summary Information About Purchases and Sales of Fund Shares, Taxes and Payments to Broker-Dealers and Other Financial Intermediaries" section of this Prospectus.

SUMMARY INFORMATION

INVESTMENT OBJECTIVE

VanEck Vectors® Russia ETF (the "Fund") seeks to replicate as closely as possible, before fees and expenses, the price and yield performance of the MVIS® Russia Index (the "Russia Index").

FUND FEES AND EXPENSES

The following tables describe the fees and expenses that you may pay if you buy and hold shares of the Fund ("Shares").

Shareholder Fees (fees paid directly from your investment) None

Annual Fund Operating Expenses

(expenses that you pay each year as a percentage of the value of your investment)

Management Fee	0.50%
Other Expenses	0.17%
Total Annual Fund Operating Expenses ^(a)	0.67%
Fee Waivers and Expense Reimbursement ^(a)	0.00%
Total Annual Fund Operating Expenses After Fee Waivers and Expense Reimbursement [®]	0.67%

⁽a) Van Eck Associates Corporation (the "Adviser") has agreed to waive fees and/or pay Fund expenses to the extent necessary to prevent the operating expenses of the Fund (excluding acquired fund fees and expenses, interest expense, depositary receipt fees up to 0.10% of the Fund's average daily net assets, trading expenses, taxes and extraordinary expenses) from exceeding 0.62% of the Fund's average daily net assets per year until at least May 1, 2021. During such time, the expense limitation is expected to continue until the Fund's Board of Trustees acts to discontinue all or a portion of such expense limitation.

EXPENSE EXAMPLE

This example is intended to help you compare the cost of investing in the Fund with the cost of investing in other funds. This example does not take into account brokerage commissions that you pay when purchasing or selling Shares of the Fund.

The example assumes that you invest \$10,000 in the Fund for the time periods indicated and then redeem all of your Shares at the end of those periods. The example also assumes that your investment has a 5% annual return and that the Fund's operating expenses remain the same (except that the example incorporates the fee waivers and/or expense reimbursement arrangement for only the first year). Although your actual costs may be higher or lower, based on these assumptions, your costs would be:

YEAR	EXPENSES
1	
1	\$68
3	\$214
5	\$373 \$835
10	\$835

PORTFOLIO TURNOVER

The Fund will pay transaction costs, such as commissions, when it purchases and sells securities (or "turns over" its portfolio). A higher portfolio turnover will cause the Fund to incur additional transaction costs and may result in higher taxes when Fund Shares are held in a taxable account. These costs, which are not reflected in annual fund operating expenses or in the example, may affect the Fund's performance. During the most recent fiscal year, the Fund's portfolio turnover rate was 15% of the average value of its portfolio.

PRINCIPAL INVESTMENT STRATEGIES

The Fund normally invests at least 80% of its total assets in securities that comprise the Fund's benchmark index. The Russia Index includes securities, which may include depositary receipts, of Russian companies. A company is generally considered to be a Russian company if it is incorporated in Russia or is incorporated outside of Russia but has at least 50% of its revenues/related assets in Russia. Such companies may include medium-capitalization companies. The Fund may utilize depositary receipts to seek performance that corresponds to the Fund's benchmark index. Investments in depositary receipts of Russian companies whose securities are represented in the Russia Index, and investments in securities of Russian companies for which the Russia Index

holds depositary receipts, will count towards the Fund's 80% investment policy. As of December 31, 2019, the Russia Index included 26 securities of companies with a market capitalization range of between approximately \$3.2 billion and \$97.4 billion and a weighted average market capitalization of \$37.1 billion. These amounts are subject to change. The Fund's 80% investment policy is non-fundamental and may be changed without shareholder approval upon 60 days' prior written notice to shareholders.

The Fund, using a "passive" or indexing investment approach, attempts to approximate the investment performance of the Russia Index by investing in a portfolio of securities that generally replicates the Russia Index. Unlike many investment companies that try to "beat" the performance of a benchmark index, the Fund does not try to "beat" the Russia Index and does not seek temporary defensive positions when markets decline or appear overvalued. Indexing may eliminate the chance that the Fund will substantially outperform the Russia Index but also may reduce some of the risks of active management, such as poor security selection.

The Fund is classified as a non-diversified fund under the Investment Company Act of 1940, as amended (the "1940 Act"), and, therefore, may invest a greater percentage of its assets in a particular issuer. The Fund may concentrate its investments in a particular industry or group of industries to the extent that the Russia Index concentrates in an industry or group of industries. As of December 31, 2019, the Fund was concentrated in the energy sector, and each of the basic materials, communication services and financials sectors represented a significant portion of the Fund.

PRINCIPAL RISKS OF INVESTING IN THE FUND

Investors in the Fund should be willing to accept a high degree of volatility in the price of the Fund's Shares and the possibility of significant losses. An investment in the Fund involves a substantial degree of risk. An investment in the Fund is not a deposit with a bank and is not insured or guaranteed by the Federal Deposit Insurance Corporation or any other government agency. Therefore, you should consider carefully the following risks before investing in the Fund, each of which could significantly and adversely affect the value of an investment in the Fund.

Special Risk Considerations of Investing in Russian Issuers. Investments in securities of Russian issuers, including issuers located outside of Russia that generate significant revenues from Russia, involve risks and special considerations not typically associated with investments in the U.S. securities markets. Such heightened risks include, among others, expropriation and/or nationalization of assets, restrictions on and government intervention in international trade, confiscatory or punitive taxation, regional conflict, political instability, including authoritarian and/or military involvement in governmental decision making, armed conflict, the imposition of economic sanctions by other nations, the impact on the economy as a result of civil unrest, and social instability as a result of religious, ethnic and/or socioeconomic unrest.

The securities markets of Russia are underdeveloped and are often considered to be less correlated to global economic cycles than those markets located in more developed countries. As a result, securities markets in Russia are subject to greater risks associated with market volatility, lower market capitalization, lower trading volume, inflation, greater price fluctuations, uncertainty regarding the existence of trading markets, governmental control and heavy regulation of labor and industry. Additionally, certain investments in Russia may become less liquid in response to market developments or adverse investor perceptions, or become illiquid after purchase by the Fund, particularly during periods of market turmoil. When the Fund holds illiquid investments, its portfolio may be harder to value, especially in changing markets. Moreover, trading on securities markets in Russia may be suspended altogether.

The government in Russia may restrict or control to varying degrees the ability of foreign investors to invest in securities of issuers located or operating in Russia. These restrictions and/or controls may at times limit or prevent foreign investment in securities of issuers located or operating in Russia. Moreover, governmental approval or special licenses may be required prior to investments by foreign investors and may limit the amount of investments by foreign investors in a particular industry and/or issuer and may limit such foreign investment to a certain class of securities of an issuer that may have less advantageous rights than the classes available for purchase by domiciliaries of Russia and/or impose additional taxes on foreign investors. Less information may be available about companies in which the Fund invests because many companies that are tied economically to Russia are not subject to accounting, auditing and financial reporting standards or to other regulatory practices required by U.S. companies. These factors, among others, make investing in issuers located or operating in Russia significantly riskier than investing in issuers located or operating in more developed countries, and any one of them could cause a decline in the value of the Fund's Shares.

As a result of events involving Russia, the United States and the European Union ("EU") have in the past, and may in the future, imposed sanctions on certain Russian entities and individuals and certain sectors of Russia's economy, which may result in, among other things, the devaluation of Russian currency, a downgrade in the country's credit rating, and/or a decline in the value and liquidity of Russian securities, property or interests. The United States and other nations or international organizations may impose additional economic sanctions or take other actions that may adversely affect Russia-exposed issuers and companies in various sectors of the Russian economy, including, but not limited to, the financials, energy, metals and mining, engineering, and defense and defense-related materials sectors. These sanctions, any future sanctions or other actions, the threat of further sanctions or other actions or actions by the United States to modify or ease sanctions may negatively affect the value and/or liquidity of the Fund's portfolio and may impair the Fund's ability to achieve its investment objective. For example, the Fund may be prohibited from investing in securities issued by companies subject to such sanctions. In addition, the sanctions may require the Fund to freeze its existing investments in Russian companies, prohibiting the Fund from buying, selling or otherwise transacting in these investments. Any retaliatory actions by Russia may further impair the value and liquidity of the Fund's portfolio and potentially

disrupt its operations. Uncertainty as to future relations between Russia and the United States or EU countries may also cause a decline in the value of the Fund's Shares.

For these or other reasons, the Fund could seek to suspend redemptions of Creation Units (defined herein), including in the event that an emergency exists in which it is not reasonably practicable for the Fund to dispose of its securities or to determine its net asset value ("NAV"). The Fund could also, among other things, limit or suspend creations of Creation Units. During the period that creations or redemptions are affected, the Fund's shares could trade at a significant premium or discount to their NAV. In the case of a period during which creations are suspended, the Fund could experience substantial redemptions, which may exacerbate the discount to NAV at which the Fund's shares trade, cause the Fund to experience increased transaction costs, and cause the Fund to make greater taxable distributions to shareholders of the Fund. The Fund may also change its investment objective by, for example, seeking to track an alternative index, or the Fund could liquidate all or a portion of its assets, which may be at unfavorable prices.

The Russian government continues to control a large share of economic activity in the region. The Russian government owns shares in corporations in a range of sectors including banking, energy production and distribution, automotive, transportation and telecommunications. Additionally, because Russia produces and exports large volumes of oil and gas, the Russian economy is particularly sensitive to the price of oil and gas on the world market, and a decline in the price of oil and gas could have a significant negative impact on the Russian economy. Political and economic events in Russia may have significant adverse effects on the Russian ruble and on the value and liquidity of the Fund's investments.

Risk of Investing in Foreign Securities. Investments in the securities of foreign issuers involve risks beyond those associated with investments in U.S. securities. These additional risks include greater market volatility, the availability of less reliable financial information, higher transactional and custody costs, taxation by foreign governments, decreased market liquidity and political instability. Because certain foreign securities markets may be limited in size, the activity of large traders may have an undue influence on the prices of securities that trade in such markets. The Fund invests in securities of issuers located in countries whose economies are heavily dependent upon trading with key partners. Any reduction in this trading may have an adverse impact on the Fund's investments.

Risk of Investing in Emerging Market Issuers. Investments in securities of emerging market issuers are exposed to a number of risks that may make these investments volatile in price or difficult to trade. Emerging markets are more likely than developed markets to experience problems with the clearing and settling of trades, as well as the holding of securities by local banks, agents and depositories. Political risks may include unstable governments, nationalization, restrictions on foreign ownership, laws that prevent investors from getting their money out of a country and legal systems that do not protect property rights as well as the laws of the United States. Market risks may also include economies that concentrate in only a few industries, securities issues that are held by only a few investors, liquidity issues and limited trading capacity in local exchanges and the possibility that markets or issues may be manipulated by foreign nationals who have inside information.

Foreign Currency Risk. Because the Fund's assets may be invested in securities denominated in foreign currencies, the proceeds received by the Fund from these investments will generally be in foreign currencies. The Fund's exposure to foreign currencies and changes in the value of foreign currencies versus the U.S. dollar may result in reduced returns for the Fund, and the value of certain foreign currencies may be subject to a high degree of fluctuation. Moreover, the Fund may incur costs in connection with conversions between U.S. dollars and foreign currencies.

Risk of Investing in Depositary Receipts. The Fund may invest in depositary receipts which involve similar risks to those associated with investments in foreign securities. Depositary receipts are receipts listed on U.S. or foreign exchanges issued by banks or trust companies that entitle the holder to all dividends and capital gains that are paid out on the underlying foreign shares. Investments in depositary receipts may be less liquid than the underlying shares in their primary trading market and, if not included in the Russia Index, may negatively affect the Fund's ability to replicate the performance of the Russia Index.

Risk of Investing in the Basic Materials Sector. The Fund will be sensitive to, and its performance may depend to a greater extent on, the overall condition of the basic materials sector. Companies engaged in the production and distribution of basic materials may be adversely affected by changes in world events, political and economic conditions, energy conservation, environmental policies, commodity price volatility, changes in exchange rates, imposition of import controls, increased competition, depletion of resources and labor relations.

Risk of Investing in the Communication Services Sector. The Fund will be sensitive to, and its performance may depend to a greater extent on, the overall condition of the communication services sector. Companies in the communication services sector may be affected by industry competition, substantial capital requirements, government regulations and obsolescence of communications products and services due to technological advancement.

Risk of Investing in the Energy Sector. The Fund will be sensitive to, and its performance may depend to a greater extent on, the overall condition of the energy sector. Companies operating in the energy sector are subject to risks including, but not limited to, economic growth, worldwide demand, political instability in the regions that the companies operate, government regulation stipulating rates charged by utilities, interest rate sensitivity, oil price volatility, energy conservation, environmental policies, depletion of resources, the cost of providing the specific utility services and other factors that they cannot control. In addition,

these companies are at risk of civil liability from accidents resulting in injury, loss of life or property, pollution or other environmental damage claims and risk of loss from terrorism and natural disasters. A downturn in the energy sector of the economy, adverse political, legislative or regulatory developments or other events could have a larger impact on the Fund than on an investment company that does not invest a substantial portion of its assets in the energy sector. At times, the performance of securities of companies in the energy sector may lag the performance of other sectors or the broader market as a whole. The price of oil, natural gas and other fossil fuels may decline and/or experience significant volatility, which could adversely impact companies operating in the energy sector.

Risk of Investing in the Financials Sector. The Fund will be sensitive to, and its performance may depend to a greater extent on, the overall condition of the financials sector. Companies in the financials sector may be subject to extensive government regulation that affects the scope of their activities, the prices they can charge and the amount of capital they must maintain. The profitability of companies in the financials sector may be adversely affected by increases in interest rates, by loan losses, which usually increase in economic downturns, and by credit rating downgrades. In addition, the financials sector has undergone, and may continue to undergo, changes, including continuing consolidations, development of new products and structures and changes to its regulatory framework. Furthermore, some companies in the financials sector perceived as benefitting from government intervention in the past may be subject to future government-imposed restrictions on their businesses or face increased government involvement in their operations. Increased government involvement in the financials sector, including measures such as taking ownership positions in financial institutions, could result in a dilution of the Fund's investments in financial institutions.

Risk of Investing in Medium-Capitalization Companies. Medium-capitalization companies may be more volatile and more likely than large-capitalization companies to have narrower product lines, fewer financial resources, less management depth and experience and less competitive strength. In addition, these companies often have greater price volatility, lower trading volume and less liquidity than larger more established companies. Returns on investments in securities of medium-capitalization companies could trail the returns on investments in securities of large-capitalization companies.

Equity Securities Risk. The value of the equity securities held by the Fund may fall due to general market and economic conditions, perceptions regarding the markets in which the issuers of securities held by the Fund participate, or factors relating to specific issuers in which the Fund invests. Equity securities are subordinated to preferred securities and debt in a company's capital structure with respect to priority in right to a share of corporate income, and therefore will be subject to greater dividend risk than preferred securities or debt instruments. In addition, while broad market measures of equity securities have historically generated higher average returns than fixed income securities, equity securities have generally also experienced significantly more volatility in those returns, although under certain market conditions fixed income securities may have comparable or greater price volatility.

Market Risk. The prices of the securities in the Fund are subject to the risks associated with investing in the securities market, including general economic conditions, sudden and unpredictable drops in value, exchange trading suspensions and closures and public health risks. These risks may be magnified if certain social, political, economic and other conditions and events (such as natural disasters, epidemics and pandemics, terrorism, conflicts and social unrest) adversely interrupt the global economy; in these and other circumstances, such events or developments might affect companies world-wide. An investment in the Fund may lose money.

Operational Risk. The Fund is exposed to operational risk arising from a number of factors, including, but not limited to, human error, processing and communication errors, errors of the Fund's service providers, counterparties or other third parties, failed or inadequate processes and technology or system failures.

Index Tracking Risk. The Fund's return may not match the return of the Russia Index for a number of reasons. For example, the Fund incurs a number of operating expenses, including taxes, not applicable to the Russia Index and incurs costs associated with buying and selling securities, especially when rebalancing the Fund's securities holdings to reflect changes in the composition of the Russia Index, which are not factored into the return of the Russia Index. Transaction costs, including brokerage costs, will decrease the Fund's NAV to the extent not offset by the transaction fee payable by an Authorized Participant ("AP"). Market disruptions and regulatory restrictions could have an adverse effect on the Fund's ability to adjust its exposure to the required levels in order to track the Russia Index. Errors in the Russia Index data, the Russia Index computations and/or the construction of the Russia Index in accordance with its methodology may occur from time to time and may not be identified and corrected by the Russia Index provider for a period of time or at all, which may have an adverse impact on the Fund and its shareholders. Shareholders should understand that any gains from the Russia Index provider's errors will be kept by the Fund and its shareholders and any losses or costs resulting from the Russia Index provider's errors will be borne by the Fund and its shareholders. When the Russia Index is rebalanced and the Fund in turn rebalances its portfolio to attempt to increase the correlation between the Fund's portfolio and the Russia Index, any transaction costs and market exposure arising from such portfolio rebalancing will be borne directly by the Fund and its shareholders. Apart from scheduled rebalances, the Russia Index provider or its agents may carry out additional ad hoc rebalances to the Russia Index. Therefore, errors and additional ad hoc rebalances carried out by the Russia Index provider or its agents to the Russia Index may increase the costs to and the tracking error risk of the Fund. In addition, the Fund may not invest in certain securities included in the Russia Index, or invest in them in the exact proportions in which they are represented in the Russia Index. The Fund's performance may also deviate from the return of the Russia Index due to legal restrictions or limitations imposed by the governments of certain countries, certain listing standards of the Fund's listing exchange (the "Exchange"), a lack of liquidity on stock exchanges in which such securities trade, potential adverse tax consequences or other regulatory reasons (such as diversification requirements). The Fund may value certain of its investments and/or other assets based on fair value prices. To the extent the Fund calculates its NAV based on fair value prices and the value of the Russia Index is based on securities' closing prices on local foreign markets (i.e., the value of the Russia Index is not based on fair value prices), the Fund's ability to track the Russia Index may be adversely affected. In the event economic sanctions are imposed by the United States against certain Russian companies, the Fund may not be able to fully replicate the Russia Index by investing in the relevant securities, which may lead to increased tracking error. In addition, any issues the Fund encounters with regard to currency convertibility (including the cost of borrowing funds, if any) and repatriation may also increase the index tracking risk. When markets are volatile, the ability to sell securities at fair value prices may be adversely impacted and may result in additional trading costs and/or increase the index tracking risk. The Fund may also need to rely on borrowings to meet redemptions, which may lead to increased expenses. For tax efficiency purposes, the Fund may sell certain securities, and such sale may cause the Fund to realize a loss and deviate from the performance of the Russia Index. In light of the factors discussed above, the Fund's return may deviate significantly from the return of the Russia Index. Changes to the composition of the Russia Index in connection with a rebalancing or reconstitution of the Russia Index may cause the Fund to experience increased volatility, during which time the Fund's index tracking risk may be heightened.

Authorized Participant Concentration Risk. The Fund may have a limited number of financial institutions that act as APs, none of which are obligated to engage in creation and/or redemption transactions. To the extent that those APs exit the business, or are unable to or choose not to process creation and/or redemption orders, and no other AP is able to step forward to create and redeem, there may be a significantly diminished trading market for Shares or Shares may trade like closed-end funds at a discount (or premium) to NAV and possibly face trading halts and/or de-listing. The AP concentration risk may be heightened in scenarios where APs have limited or diminished access to the capital required to post collateral.

No Guarantee of Active Trading Market. While Shares are listed on the Exchange, there can be no assurance that an active trading market for the Shares will be maintained. Further, secondary markets may be subject to irregular trading activity, wide bid/ask spreads and extended trade settlement periods in times of market stress because market makers and APs may step away from making a market in the Shares and in executing creation and redemption orders, which could cause a material deviation in the Fund's market price from its NAV.

Trading Issues. Trading in Shares on the Exchange may be halted due to market conditions or for reasons that, in the view of the Exchange, make trading in Shares inadvisable. In addition, trading in Shares on the Exchange is subject to trading halts caused by extraordinary market volatility pursuant to the Exchange's "circuit breaker" rules. There can be no assurance that the requirements of the Exchange necessary to maintain the listing of the Fund will continue to be met or will remain unchanged.

Passive Management Risk. An investment in the Fund involves risks similar to those of investing in any fund invested in equity securities traded on an exchange, such as market fluctuations caused by such factors as economic and political developments, changes in interest rates and perceived trends in security prices. However, because the Fund is not "actively" managed, unless a specific security is removed from the Russia Index, the Fund generally would not sell a security because the security's issuer was in financial trouble. Additionally, unusual market conditions may cause the Russia Index provider to postpone a scheduled rebalance or reconstitution, which could cause the Russia Index to vary from its normal or expected composition. Therefore, the Fund's performance could be lower than funds that may actively shift their portfolio assets to take advantage of market opportunities or to lessen the impact of a market decline or a decline in the value of one or more issuers.

Fund Shares Trading, Premium/Discount Risk and Liquidity of Fund Shares. The market price of the Shares may fluctuate in response to the Fund's NAV, the intraday value of the Fund's holdings and supply and demand for Shares. The Adviser cannot predict whether Shares will trade above, below, or at their most recent NAV. Disruptions to creations and redemptions, the existence of market volatility or potential lack of an active trading market for Shares (including through a trading halt), as well as other factors, may result in Shares trading at a significant premium or discount to NAV or to the intraday value of the Fund's holdings. If a shareholder purchases Shares at a time when the market price is at a premium to the NAV or sells Shares at a time when the market price is at a discount to the NAV, the shareholder may pay significantly more or receive significantly less than the underlying value of the Shares that were bought or sold or the shareholder may be unable to sell his or her Shares. The securities held by the Fund may be traded in markets that close at a different time than the Exchange. Liquidity in those securities may be reduced after the applicable closing times. Accordingly, during the time when the Exchange is open but after the applicable market closing, fixing or settlement times, bid-ask spreads on the Exchange and the resulting premium or discount to the Shares' NAV may widen. Additionally, in stressed market conditions, the market for the Fund's Shares may become less liquid in response to deteriorating liquidity in the markets for the Fund's underlying portfolio holdings. There are various methods by which investors can purchase and sell Shares. Investors should consult their financial intermediaries before purchasing or selling Shares of the Fund.

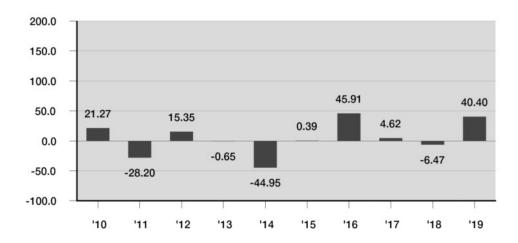
Non-Diversified Risk. The Fund is classified as a "non-diversified" fund under the 1940 Act. Therefore, the Fund may invest a relatively high percentage of its assets in a smaller number of issuers or may invest a larger proportion of its assets in a single issuer. Moreover, the gains and losses on a single investment may have a greater impact on the Fund's NAV and may make the Fund more volatile than more diversified funds.

Concentration Risk. The Fund's assets may be concentrated in a particular sector or sectors or industry or group of industries to the extent the Russia Index concentrates in a particular sector or sectors or industry or group of industries. To the extent that the Fund is concentrated in a particular sector or sectors or industry or group of industries, the Fund will be subject to the risk that economic, political or other conditions that have a negative effect on those sectors and/or industries may negatively impact the Fund to a greater extent than if the Fund's assets were invested in a wider variety of sectors or industries.

PERFORMANCE

The bar chart that follows shows how the Fund performed for the calendar years shown. The table below the bar chart shows the Fund's average annual returns (before and after taxes). The bar chart and table provide an indication of the risks of investing in the Fund by comparing the Fund's performance from year to year and by showing how the Fund's average annual returns for the one year, five year, ten year and/or since inception periods, as applicable, compared with the Fund's benchmark index and a broad measure of market performance. Prior to March 19, 2012, the Fund sought to replicate as closely as possible, before fees and expenses, the price and yield performance of the DAXglobal® Russia+Index (the "Prior Index"). Therefore, performance information prior to March 19, 2012 reflects the performance of the Fund while seeking to track the Prior Index. All returns assume reinvestment of dividends and distributions. The Fund's past performance (before and after taxes) is not necessarily indicative of how the Fund will perform in the future. Updated performance information is available online at www.vaneck.com.

Annual Total Returns (%)—Calendar Years



Best Quarter: 16.79% 3Q '17 **Worst Quarter:** -32.42% 3Q '11

Average Annual Total Returns for the Periods Ended December 31, 2019

The after-tax returns presented in the table below are calculated using the highest historical individual federal marginal income tax rates and do not reflect the impact of state and local taxes. Your actual after-tax returns will depend on your specific tax situation and may differ from those shown below. After-tax returns are not relevant to investors who hold Shares of the Fund through tax-deferred arrangements, such as 401(k) plans or individual retirement accounts.

	Past One Year	Past Five Years	Past Ten Years
VanEck Vectors Russia ETF (return before taxes)	40.40%	15.01%	1.01%
VanEck Vectors Russia ETF (return after taxes on distributions)	38.35%	13.98%	0.20%
VanEck Vectors Russia ETF (return after taxes on distributions and sale of Fund Shares)	24.95%	11.94%	0.59%
MVIS Russia Index (reflects no deduction for fees, expenses or taxes, except withholding taxes)*	40.95%	15.60%	1.14%
S&P 500® Index (reflects no deduction for fees, expenses or taxes)	31.49%	11.70%	13.56%

^{*} Prior to March 19, 2012, the Fund sought to replicate as closely as possible, before fees and expenses, the price and yield performance of the Prior Index. Therefore, performance information prior to March 19, 2012 reflects the performance of the Fund while seeking to track the Prior Index. Prior to March 19, 2012, index data reflects that of the Prior Index. From March 19, 2012, the index data reflects that of the Russia Index.

See "License Agreements and Disclaimers" for important information about the Fund's benchmark index.

PORTFOLIO MANAGEMENT

Investment Adviser. Van Eck Associates Corporation.

Portfolio Managers. The following individuals are jointly and primarily responsible for the day-to-day management of the Fund's portfolio:

Name	Title with Adviser	Date Began Managing the Fund
Peter H. Liao	Portfolio Manager	April 2007
Guo Hua (Jason) Jin	Portfolio Manager	March 2018

PURCHASE AND SALE OF FUND SHARES

For important information about the purchase and sale of Fund Shares, tax information and payments to broker-dealers and other financial intermediaries, please turn to the "Summary Information About Purchases and Sales of Fund Shares, Taxes and Payments to Broker-Dealers and Other Financial Intermediaries" section of this Prospectus.

SUMMARY INFORMATION

INVESTMENT OBJECTIVE

VanEck Vectors® Russia Small-Cap ETF (the "Fund") seeks to replicate as closely as possible, before fees and expenses, the price and yield performance of the MVIS® Russia Small-Cap Index (the "Russia Small-Cap Index").

FUND FEES AND EXPENSES

The following tables describe the fees and expenses that you may pay if you buy and hold shares of the Fund ("Shares").

Shareholder Fees (fees paid directly from your investment) None

Annual Fund Operating Expenses

(expenses that you pay each year as a percentage of the value of your investment)

Management Fee	0.50%
Other Expenses	0.70%
Total Annual Fund Operating Expenses ^{a)}	1.20%
Fee Waivers and Expense Reimbursement ^(a)	-0.43%
Total Annual Fund Operating Expenses After Fee Waivers and Expense Reimbursement	0.77%

⁽a) Van Eck Associates Corporation (the "Adviser") has agreed to waive fees and/or pay Fund expenses to the extent necessary to prevent the operating expenses of the Fund (excluding acquired fund fees and expenses, interest expense, depositary receipt fees up to 0.08% of the Fund's average daily net assets, trading expenses, taxes and extraordinary expenses) from exceeding 0.67% of the Fund's average daily net assets per year until at least May 1, 2021. During such time, the expense limitation is expected to continue until the Fund's Board of Trustees acts to discontinue all or a portion of such expense limitation.

EXPENSE EXAMPLE

This example is intended to help you compare the cost of investing in the Fund with the cost of investing in other funds. This example does not take into account brokerage commissions that you pay when purchasing or selling Shares of the Fund.

The example assumes that you invest \$10,000 in the Fund for the time periods indicated and then redeem all of your Shares at the end of those periods. The example also assumes that your investment has a 5% annual return and that the Fund's operating expenses remain the same (except that the example incorporates the fee waivers and/or expense reimbursement arrangement for only the first year). Although your actual costs may be higher or lower, based on these assumptions, your costs would be:

YEAR	EXPENSES
1	\$79
3	\$338
5	\$338 \$618 \$1,416
10	\$1,416

PORTFOLIO TURNOVER

The Fund will pay transaction costs, such as commissions, when it purchases and sells securities (or "turns over" its portfolio). A higher portfolio turnover will cause the Fund to incur additional transaction costs and may result in higher taxes when Fund Shares are held in a taxable account. These costs, which are not reflected in annual fund operating expenses or in the example, may affect the Fund's performance. During the most recent fiscal year, the Fund's portfolio turnover rate was 30% of the average value of its portfolio.

PRINCIPAL INVESTMENT STRATEGIES

The Fund normally invests at least 80% of its total assets in securities that comprise the Fund's benchmark index. The Russia Small-Cap Index includes securities of Russian small-capitalization companies. A company is generally considered to be a Russian company if it is incorporated in Russia or is incorporated outside of Russia but has at least 50% of its revenues/related assets in Russia. The Fund will normally invest at least 80% of its total assets in securities of small- capitalization Russian companies. The Fund may utilize depositary receipts to seek performance that corresponds to the Fund's benchmark index. Investments in depositary receipts of Russian companies whose securities are represented in the Russia Small-Cap Index, and investments in

securities of Russian companies for which the Russia Small-Cap Index holds depositary receipts, will count towards the Fund's 80% investment policy. As of December 31, 2019, the Russia Small-Cap Index included 25 securities of companies with a market capitalization range of between approximately \$183.6 million and \$4.4 billion and a weighted average market capitalization of \$1.6 billion. The Fund's 80% investment policy is non-fundamental and may be changed without shareholder approval upon 60 days' prior written notice to shareholders.

The Fund, using a "passive" or indexing investment approach, attempts to approximate the investment performance of the Russia Small-Cap Index by investing in a portfolio of securities that generally replicates the Russia Small-Cap Index. Unlike many investment companies that try to "beat" the performance of a benchmark index, the Fund does not try to "beat" the Russia Small-Cap Index and does not seek temporary defensive positions when markets decline or appear overvalued. Indexing may eliminate the chance that the Fund will substantially outperform the Russia Small-Cap Index but also may reduce some of the risks of active management, such as poor security selection.

The Fund is classified as a non-diversified fund under the Investment Company Act of 1940, as amended (the "1940 Act"), and, therefore, may invest a greater percentage of its assets in a particular issuer. The Fund may concentrate its investments in a particular industry or group of industries to the extent that the Russia Small-Cap Index concentrates in an industry or group of industries. As of December 31, 2019, each of the basic materials, communication services, financials, industrials, real estate and utilities sectors represented a significant portion of the Fund.

PRINCIPAL RISKS OF INVESTING IN THE FUND

Investors in the Fund should be willing to accept a high degree of volatility in the price of the Fund's Shares and the possibility of significant losses. An investment in the Fund involves a substantial degree of risk. An investment in the Fund is not a deposit with a bank and is not insured or guaranteed by the Federal Deposit Insurance Corporation or any other government agency. Therefore, you should consider carefully the following risks before investing in the Fund, each of which could significantly and adversely affect the value of an investment in the Fund.

Special Risk Considerations of Investing in Russian Issuers. Investments in securities of Russian issuers, including issuers located outside of Russia that generate significant revenues from Russia, involve risks and special considerations not typically associated with investments in the U.S. securities markets. Such heightened risks include, among others, expropriation and/or nationalization of assets, restrictions on and government intervention in international trade, confiscatory or punitive taxation, regional conflict, political instability, including authoritarian and/or military involvement in governmental decision making, armed conflict, the imposition of economic sanctions by other nations, the impact on the economy as a result of civil unrest, and social instability as a result of religious, ethnic and/or socioeconomic unrest.

The securities markets of Russia are underdeveloped and are often considered to be less correlated to global economic cycles than those markets located in more developed countries. As a result, securities markets in Russia are subject to greater risks associated with market volatility, lower market capitalization, lower trading volume, inflation, greater price fluctuations, uncertainty regarding the existence of trading markets, governmental control and heavy regulation of labor and industry. Additionally, certain investments in Russia may become less liquid in response to market developments or adverse investor perceptions, or become illiquid after purchase by the Fund, particularly during periods of market turmoil. When the Fund holds illiquid investments, its portfolio may be harder to value, especially in changing markets. Moreover, trading on securities markets in Russia may be suspended altogether.

The government in Russia may restrict or control to varying degrees the ability of foreign investors to invest in securities of issuers located or operating in Russia. These restrictions and/or controls may at times limit or prevent foreign investment in securities of issuers located or operating in Russia. Moreover, governmental approval or special licenses may be required prior to investments by foreign investors and may limit the amount of investments by foreign investors in a particular industry and/or issuer and may limit such foreign investment to a certain class of securities of an issuer that may have less advantageous rights than the classes available for purchase by domiciliaries of Russia and/or impose additional taxes on foreign investors. Less information may be available about companies in which the Fund invests because many companies that are tied economically to Russia are not subject to accounting, auditing and financial reporting standards or to other regulatory practices required by U.S. companies. These factors, among others, make investing in issuers located or operating in Russia significantly riskier than investing in issuers located or operating in more developed countries, and any one of them could cause a decline in the value of the Fund's Shares.

As a result of events involving Russia, the United States and the European Union ("EU") have in the past, and may in the future, imposed sanctions on certain Russian entities and individuals and certain sectors of Russia's economy, which may result in, among other things, the devaluation of Russian currency, a downgrade in the country's credit rating, and/or a decline in the value and liquidity of Russian securities, property or interests. The United States and other nations or international organizations may impose additional economic sanctions or take other actions that may adversely affect Russia-exposed issuers and companies in various sectors of the Russian economy, including, but not limited to, the financials, energy, metals and mining, engineering, and defense and defense-related materials sectors. These sanctions, any future sanctions or other actions, the threat of further sanctions or other actions, or actions by the United States to modify or ease sanctions may negatively affect the value and/or liquidity of the Fund's portfolio and may impair the Fund's ability to achieve its investment objective. For example, the Fund may be prohibited from investing in securities issued by companies subject to such sanctions. In addition, the sanctions may require the

Fund to freeze its existing investments in Russian companies, prohibiting the Fund from buying, selling or otherwise transacting in these investments. Any retaliatory actions by Russia may further impair the value and liquidity of the Fund's portfolio and potentially disrupt its operations. Uncertainty as to future relations between Russia and the United States or EU countries may also cause a decline in the value of the Fund's Shares.

For these or other reasons, the Fund could seek to suspend redemptions of Creation Units (defined herein), including in the event that an emergency exists in which it is not reasonably practicable for the Fund to dispose of its securities or to determine its net asset value ("NAV"). The Fund could also, among other things, limit or suspend creations of Creation Units. During the period that creations or redemptions are affected, the Fund's shares could trade at a significant premium or discount to their NAV. In the case of a period during which creations are suspended, the Fund could experience substantial redemptions, which may exacerbate the discount to NAV at which the Fund's shares trade, cause the Fund to experience increased transaction costs, and cause the Fund to make greater taxable distributions to shareholders of the Fund. The Fund may also change its investment objective by, for example, seeking to track an alternative index, or the Fund could liquidate all or a portion of its assets, which may be at unfavorable prices.

The Russian government continues to control a large share of economic activity in the region. The Russian government owns shares in corporations in a range of sectors including banking, energy production and distribution, automotive, transportation and telecommunications. Additionally, because Russia produces and exports large volumes of oil and gas, the Russian economy is particularly sensitive to the price of oil and gas on the world market, and a decline in the price of oil and gas could have a significant negative impact on the Russian economy. Political and economic events in Russia may have significant adverse effects on the Russian ruble and on the value and liquidity of the Fund's investments.

Risk of Investing in Foreign Securities. Investments in the securities of foreign issuers involve risks beyond those associated with investments in U.S. securities. These additional risks include greater market volatility, the availability of less reliable financial information, higher transactional and custody costs, taxation by foreign governments, decreased market liquidity and political instability. Because certain foreign securities markets may be limited in size, the activity of large traders may have an undue influence on the prices of securities that trade in such markets. The Fund invests in securities of issuers located in countries whose economies are heavily dependent upon trading with key partners. Any reduction in this trading may have an adverse impact on the Fund's investments.

Risk of Investing in Emerging Market Issuers. Investments in securities of emerging market issuers are exposed to a number of risks that may make these investments volatile in price or difficult to trade. Emerging markets are more likely than developed markets to experience problems with the clearing and settling of trades, as well as the holding of securities by local banks, agents and depositories. Political risks may include unstable governments, nationalization, restrictions on foreign ownership, laws that prevent investors from getting their money out of a country and legal systems that do not protect property rights as well as the laws of the United States. Market risks may also include economies that concentrate in only a few industries, securities issues that are held by only a few investors, liquidity issues and limited trading capacity in local exchanges and the possibility that markets or issues may be manipulated by foreign nationals who have inside information.

Foreign Currency Risk. Because the Fund's assets may be invested in securities denominated in foreign currencies, the proceeds received by the Fund from these investments will generally be in foreign currencies. The Fund's exposure to foreign currencies and changes in the value of foreign currencies versus the U.S. dollar may result in reduced returns for the Fund, and the value of certain foreign currencies may be subject to a high degree of fluctuation. Moreover, the Fund may incur costs in connection with conversions between U.S. dollars and foreign currencies.

Risk of Investing in Depositary Receipts. The Fund may invest in depositary receipts which involve similar risks to those associated with investments in foreign securities. Depositary receipts are receipts listed on U.S. or foreign exchanges issued by banks or trust companies that entitle the holder to all dividends and capital gains that are paid out on the underlying foreign shares. Investments in depositary receipts may be less liquid than the underlying shares in their primary trading market and, if not included in the Russia Small-Cap Index, may negatively affect the Fund's ability to replicate the performance of the Russia Small-Cap Index.

Risk of Investing in the Basic Materials Sector. The Fund will be sensitive to, and its performance may depend to a greater extent on, the overall condition of the basic materials sector. Companies engaged in the production and distribution of basic materials may be adversely affected by changes in world events, political and economic conditions, energy conservation, environmental policies, commodity price volatility, changes in exchange rates, imposition of import controls, increased competition, depletion of resources and labor relations.

Risk of Investing in the Communication Services Sector. The Fund will be sensitive to, and its performance may depend to a greater extent on, the overall condition of the communication services sector. Companies in the communication services sector may be affected by industry competition, substantial capital requirements, government regulations and obsolescence of communications products and services due to technological advancement.

Risk of Investing in the Financials Sector. The Fund will be sensitive to, and its performance may depend to a greater extent on, the overall condition of the financials sector. Companies in the financials sector may be subject to extensive government regulation that affects the scope of their activities, the prices they can charge and the amount of capital they must maintain. The profitability of companies in the financials sector may be adversely affected by increases in interest rates, by loan losses, which usually increase in economic downturns, and by credit rating downgrades. In addition, the financials sector has undergone, and may continue to undergo, changes, including continuing consolidations, development of new products and structures and changes to its regulatory framework. Furthermore, some companies in the financials sector perceived as benefitting from government intervention in the past may be subject to future government-imposed restrictions on their businesses or face increased government involvement in their operations. Increased government involvement in the financials sector, including measures such as taking ownership positions in financial institutions, could result in a dilution of the Fund's investments in financial institutions.

Risk of Investing in the Industrials Sector. The Fund will be sensitive to, and its performance may depend to a greater extent on, the overall condition of the industrials sector. Companies in the industrials sector may be adversely affected by changes in government regulation, world events and economic conditions. In addition, companies in the industrials sector may be adversely affected by environmental damages, product liability claims and exchange rates.

Risk of Investing in the Real Estate Sector. The Fund will be sensitive to, and its performance may depend to a greater extent on, the overall condition of the real estate sector. Real estate is highly sensitive to general and local economic conditions and developments, and characterized by intense competition and periodic overbuilding. Adverse economic, business or political developments affecting real estate could have a major effect on the value of the Fund's investments.

Risk of Investing in the Utilities Sector. The Fund will be sensitive to, and its performance may depend to a great extent on, the overall condition of the utilities sector. Companies in the utilities sector may be adversely affected by changes in exchange rates, domestic and international competition, difficulty in raising adequate amounts of capital and governmental limitation on rates charged to customers.

Risk of Investing in Small-Capitalization Companies. Small-capitalization companies may be more volatile and more likely than medium- and large-capitalization companies to have narrower product lines, fewer financial resources, less management depth and experience and less competitive strength. In addition, these companies often have greater price volatility, lower trading volume and less liquidity than larger more established companies. Returns on investments in securities of small-capitalization companies could trail the returns on investments in securities of medium- and large-capitalization companies.

Equity Securities Risk. The value of the equity securities held by the Fund may fall due to general market and economic conditions, perceptions regarding the markets in which the issuers of securities held by the Fund participate, or factors relating to specific issuers in which the Fund invests. Equity securities are subordinated to preferred securities and debt in a company's capital structure with respect to priority in right to a share of corporate income, and therefore will be subject to greater dividend risk than preferred securities or debt instruments. In addition, while broad market measures of equity securities have historically generated higher average returns than fixed income securities, equity securities have generally also experienced significantly more volatility in those returns, although under certain market conditions fixed income securities may have comparable or greater price volatility.

Market Risk. The prices of the securities in the Fund are subject to the risks associated with investing in the securities market, including general economic conditions, sudden and unpredictable drops in value, exchange trading suspensions and closures and public health risks. These risks may be magnified if certain social, political, economic and other conditions and events (such as natural disasters, epidemics and pandemics, terrorism, conflicts and social unrest) adversely interrupt the global economy; in these and other circumstances, such events or developments might affect companies world-wide. An investment in the Fund may lose money.

Operational Risk. The Fund is exposed to operational risk arising from a number of factors, including, but not limited to, human error, processing and communication errors, errors of the Fund's service providers, counterparties or other third parties, failed or inadequate processes and technology or system failures.

Index Tracking Risk. The Fund's return may not match the return of the Russia Small-Cap Index for a number of reasons. For example, the Fund incurs a number of operating expenses, including taxes, not applicable to the Russia Small-Cap Index and incurs costs associated with buying and selling securities, especially when rebalancing the Fund's securities holdings to reflect changes in the composition of the Russia Small-Cap Index, which are not factored into the return of the Russia Small-Cap Index. Transaction costs, including brokerage costs, will decrease the Fund's NAV to the extent not offset by the transaction fee payable by an Authorized Participant ("AP"). Market disruptions and regulatory restrictions could have an adverse effect on the Fund's ability to adjust its exposure to the required levels in order to track the Russia Small-Cap Index. Errors in the Russia Small-Cap Index data, the Russia Small-Cap Index computations and/or the construction of the Russia Small-Cap Index in accordance with its methodology may occur from time to time and may not be identified and corrected by the Russia Small-Cap Index provider for a period of time or at all, which may have an adverse impact on the Fund and its shareholders. Shareholders should understand that any gains from the Russia Small-Cap Index provider's errors will be kept by the Fund and its shareholders and any losses or

costs resulting from the Russia Small-Cap Index provider's errors will be borne by the Fund and its shareholders. When the Russia Small-Cap Index is rebalanced and the Fund in turn rebalances its portfolio to attempt to increase the correlation between the Fund's portfolio and the Russia Small-Cap Index, any transaction costs and market exposure arising from such portfolio rebalancing will be borne directly by the Fund and its shareholders. Apart from scheduled rebalances, the Russia Small-Cap Index provider or its agents may carry out additional ad hoc rebalances to the Russia Small-Cap Index. Therefore, errors and additional ad hoc rebalances carried out by the Russia Small-Cap Index provider or its agents to the Russia Small-Cap Index may increase the costs to and the tracking error risk of the Fund. In addition, the Fund may not invest in certain securities included in the Russia Small-Cap Index, or invest in them in the exact proportions in which they are represented in the Russia Small-Cap Index. The Fund's performance may also deviate from the return of the Russia Small-Cap Index due to legal restrictions or limitations imposed by the governments of certain countries, certain listing standards of the Fund's listing exchange (the "Exchange"), a lack of liquidity on stock exchanges in which such securities trade, potential adverse tax consequences or other regulatory reasons (such as diversification requirements). The Fund may value certain of its investments and/or other assets based on fair value prices. To the extent the Fund calculates its NAV based on fair value prices and the value of the Russia Small-Cap Index is based on securities' closing prices on local foreign markets (i.e., the value of the Russia Small-Cap Index is not based on fair value prices), the Fund's ability to track the Russia Small-Cap Index may be adversely affected. In the event economic sanctions are imposed by the United States against certain Russian companies, the Fund may not be able to fully replicate the Russia Small-Cap Index by investing in the relevant securities, which may lead to increased tracking error. In addition, any issues the Fund encounters with regard to currency convertibility (including the cost of borrowing funds, if any) and repatriation may also increase the index tracking risk. When markets are volatile, the ability to sell securities at fair value prices may be adversely impacted and may result in additional trading costs and/or increase the index tracking risk. The Fund may also need to rely on borrowings to meet redemptions, which may lead to increased expenses. For tax efficiency purposes, the Fund may sell certain securities, and such sale may cause the Fund to realize a loss and deviate from the performance of the Russia Small-Cap Index. In light of the factors discussed above, the Fund's return may deviate significantly from the return of the Russia Small-Cap Index. Changes to the composition of the Russia Small-Cap Index in connection with a rebalancing or reconstitution of the Russia Small-Cap Index may cause the Fund to experience increased volatility, during which time the Fund's index tracking risk may be heightened.

Authorized Participant Concentration Risk. The Fund may have a limited number of financial institutions that act as APs, none of which are obligated to engage in creation and/or redemption transactions. To the extent that those APs exit the business, or are unable to or choose not to process creation and/or redemption orders, and no other AP is able to step forward to create and redeem, there may be a significantly diminished trading market for Shares or Shares may trade like closed-end funds at a discount (or premium) to NAV and possibly face trading halts and/or de-listing. The AP concentration risk may be heightened in scenarios where APs have limited or diminished access to the capital required to post collateral.

No Guarantee of Active Trading Market. While Shares are listed on the Exchange, there can be no assurance that an active trading market for the Shares will be maintained. Further, secondary markets may be subject to irregular trading activity, wide bid/ask spreads and extended trade settlement periods in times of market stress because market makers and APs may step away from making a market in the Shares and in executing creation and redemption orders, which could cause a material deviation in the Fund's market price from its NAV.

Trading Issues. Trading in Shares on the Exchange may be halted due to market conditions or for reasons that, in the view of the Exchange, make trading in Shares inadvisable. In addition, trading in Shares on the Exchange is subject to trading halts caused by extraordinary market volatility pursuant to the Exchange's "circuit breaker" rules. There can be no assurance that the requirements of the Exchange necessary to maintain the listing of the Fund will continue to be met or will remain unchanged.

Passive Management Risk. An investment in the Fund involves risks similar to those of investing in any fund invested in equity securities traded on an exchange, such as market fluctuations caused by such factors as economic and political developments, changes in interest rates and perceived trends in security prices. However, because the Fund is not "actively" managed, unless a specific security is removed from the Russia Small-Cap Index, the Fund generally would not sell a security because the security's issuer was in financial trouble. Additionally, unusual market conditions may cause the Russia Small-Cap Index provider to postpone a scheduled rebalance or reconstitution, which could cause the Russia Small-Cap Index to vary from its normal or expected composition. Therefore, the Fund's performance could be lower than funds that may actively shift their portfolio assets to take advantage of market opportunities or to lessen the impact of a market decline or a decline in the value of one or more issuers.

Fund Shares Trading, Premium/Discount Risk and Liquidity of Fund Shares. The market price of the Shares may fluctuate in response to the Fund's NAV, the intraday value of the Fund's holdings and supply and demand for Shares. The Adviser cannot predict whether Shares will trade above, below, or at their most recent NAV. Disruptions to creations and redemptions, the existence of market volatility or potential lack of an active trading market for Shares (including through a trading halt), as well as other factors, may result in Shares trading at a significant premium or discount to NAV or to the intraday value of the Fund's holdings. If a shareholder purchases Shares at a time when the market price is at a premium to the NAV or sells Shares at a time when the market price is at a discount to the NAV, the shareholder may pay significantly more or receive significantly less than the underlying value of the Shares that were bought or sold or the shareholder may be unable to sell his or her Shares. The securities held by the Fund may be traded in markets that close at a different time than the Exchange. Liquidity in those securities may be reduced after the applicable closing times. Accordingly, during the time when the Exchange is open but after the applicable market

closing, fixing or settlement times, bid-ask spreads on the Exchange and the resulting premium or discount to the Shares' NAV may widen. Additionally, in stressed market conditions, the market for the Fund's Shares may become less liquid in response to deteriorating liquidity in the markets for the Fund's underlying portfolio holdings. There are various methods by which investors can purchase and sell Shares. Investors should consult their financial intermediaries before purchasing or selling Shares of the Fund.

Issuer-Specific Changes Risk. The value of individual securities or particular types of securities in the Fund's portfolio can be more volatile than the market as a whole and can perform differently from the value of the market as a whole, which may have a greater impact if the Fund's portfolio is concentrated in a country, group of countries, region, market, industry, group of industries, sector or asset class. The value of securities of smaller issuers can be more volatile than that of larger issuers.

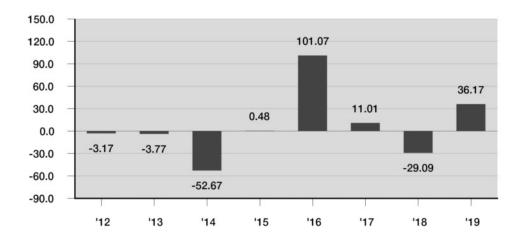
Non-Diversified Risk. The Fund is classified as a "non-diversified" fund under the 1940 Act. Therefore, the Fund may invest a relatively high percentage of its assets in a smaller number of issuers or may invest a larger proportion of its assets in a single issuer. Moreover, the gains and losses on a single investment may have a greater impact on the Fund's NAV and may make the Fund more volatile than more diversified funds. The Fund may be particularly vulnerable to this risk because the Russia Small-Cap Index is comprised of a limited number of companies.

Concentration Risk. The Fund's assets may be concentrated in a particular sector or sectors or industry or group of industries to the extent the Russia Small-Cap Index concentrates in a particular sector or sectors or industry or group of industries. To the extent that the Fund is concentrated in a particular sector or sectors or industry or group of industries, the Fund will be subject to the risk that economic, political or other conditions that have a negative effect on those sectors and/or industries may negatively impact the Fund to a greater extent than if the Fund's assets were invested in a wider variety of sectors or industries.

PERFORMANCE

The bar chart that follows shows how the Fund performed for the calendar years shown. The table below the bar chart shows the Fund's average annual returns (before and after taxes). The bar chart and table provide an indication of the risks of investing in the Fund by comparing the Fund's performance from year to year and by showing how the Fund's average annual returns for the one year, five year, ten year and/or since inception periods, as applicable, compared with the Fund's benchmark index and a broad measure of market performance. All returns assume reinvestment of dividends and distributions. The Fund's past performance (before and after taxes) is not necessarily indicative of how the Fund will perform in the future. Updated performance information is available online at www.vaneck.com.

Annual Total Returns (%)—Calendar Years



Best Quarter: 22.60% 4Q '16 **Worst Quarter:** -32.97% 4Q '14

Average Annual Total Returns for the Periods Ended December 31, 2019

The after-tax returns presented in the table below are calculated using the highest historical individual federal marginal income tax rates and do not reflect the impact of state and local taxes. Your actual after-tax returns will depend on your specific tax situation and may differ from those shown below. After-tax returns are not relevant to investors who hold Shares of the Fund through tax-deferred arrangements, such as 401(k) plans or individual retirement accounts.

	Past One Year	Past Five Years	Since Inception (4/13/2011)
VanEck Vectors Russia Small-Cap ETF (return before taxes)	36.17%	16.71%	-5.52%
VanEck Vectors Russia Small-Cap ETF (return after taxes on distributions)	34.37%	15.70%	-6.24%
VanEck Vectors Russia Small-Cap ETF (return after taxes on	22.06%	13.33%	-4.12%
distributions and sale of Fund Shares)			
MVIS Russia Small-Cap Index (reflects no deduction for fees, expenses	36.68%	17.56%	-5.13%
or taxes, except withholding taxes)			
S&P 500® Index (reflects no deduction for fees, expenses or taxes)	31.49%	11.70%	13.21%

See "License Agreements and Disclaimers" for important information about the Fund's benchmark index.

PORTFOLIO MANAGEMENT

Investment Adviser. Van Eck Associates Corporation.

Portfolio Managers. The following individuals are jointly and primarily responsible for the day-to-day management of the Fund's portfolio:

Name	Title with Adviser	Date Began Managing the Fund
Peter H. Liao	Portfolio Manager	April 2011
Guo Hua (Jason) Jin	Portfolio Manager	March 2018

PURCHASE AND SALE OF FUND SHARES

For important information about the purchase and sale of Fund Shares, tax information and payments to broker-dealers and other financial intermediaries, please turn to the "Summary Information About Purchases and Sales of Fund Shares, Taxes and Payments to Broker-Dealers and Other Financial Intermediaries" section of this Prospectus.

SUMMARY INFORMATION

INVESTMENT OBJECTIVE

VanEck Vectors® Vietnam ETF (the "Fund") seeks to replicate as closely as possible, before fees and expenses, the price and yield performance of the MVIS® Vietnam Index (the "Vietnam Index").

FUND FEES AND EXPENSES

The following tables describe the fees and expenses that you may pay if you buy and hold shares of the Fund ("Shares").

Shareholder Fees (fees paid directly from your investment)

None

Annual Fund Operating Expenses

(expenses that you pay each year as a percentage of the value of your investment)

Management Fee	0.50%
Other Expenses	0.16%
Total Annual Fund Operating Expenses ^{a)}	0.66%
Fee Waivers and Expense Reimbursement ^(a)	0.00%
Total Annual Fund Operating Expenses After Fee Waivers and Expense Reimbursement ^{a)}	0.66%

⁽a) Van Eck Associates Corporation (the "Adviser") has agreed to waive fees and/or pay Fund expenses to the extent necessary to prevent the operating expenses of the Fund (excluding acquired fund fees and expenses, interest expense, trading expenses, taxes and extraordinary expenses) from exceeding 0.76% of the Fund's average daily net assets per year until at least May 1, 2021. During such time, the expense limitation is expected to continue until the Fund's Board of Trustees acts to discontinue all or a portion of such expense limitation.

EXPENSE EXAMPLE

This example is intended to help you compare the cost of investing in the Fund with the cost of investing in other funds. This example does not take into account brokerage commissions that you pay when purchasing or selling Shares of the Fund.

The example assumes that you invest \$10,000 in the Fund for the time periods indicated and then redeem all of your Shares at the end of those periods. The example also assumes that your investment has a 5% annual return and that the Fund's operating expenses remain the same (except that the example incorporates the fee waivers and/or expense reimbursement arrangement for only the first year). Although your actual costs may be higher or lower, based on these assumptions, your costs would be:

EXPENSES
\$67
\$211
\$211 \$368 \$822
\$822

PORTFOLIO TURNOVER

The Fund will pay transaction costs, such as commissions, when it purchases and sells securities (or "turns over" its portfolio). A higher portfolio turnover will cause the Fund to incur additional transaction costs and may result in higher taxes when Fund Shares are held in a taxable account. These costs, which are not reflected in annual fund operating expenses or in the example, may affect the Fund's performance. During the most recent fiscal year, the Fund's portfolio turnover rate was 33% of the average value of its portfolio.

PRINCIPAL INVESTMENT STRATEGIES

The Fund normally invests at least 80% of its total assets in securities that comprise the Fund's benchmark index. The Vietnam Index includes securities of Vietnamese companies. A company is generally considered to be a Vietnamese company if it is incorporated in Vietnam or is incorporated outside of Vietnam but has at least 50% of its revenues/related assets in Vietnam. Such companies may include small- and medium-capitalization companies. As of December 31, 2019, the Vietnam Index included 25 securities of companies with a market capitalization range of between approximately \$172.2 million and \$16.7 billion and a weighted average market capitalization of \$5.0 billion. The Fund's 80% investment policy is non-fundamental and may be changed without shareholder approval upon 60 days' prior written notice to shareholders.

The Fund, using a "passive" or indexing investment approach, attempts to approximate the investment performance of the Vietnam Index by investing in a portfolio of securities that generally replicates the Vietnam Index. Unlike many investment companies that try to "beat" the performance of a benchmark index, the Fund does not try to "beat" the Vietnam Index and does not seek temporary defensive positions when markets decline or appear overvalued. Indexing may eliminate the chance that the Fund will substantially outperform the Vietnam Index but also may reduce some of the risks of active management, such as poor security selection.

The Fund is classified as a non-diversified fund under the Investment Company Act of 1940, as amended (the "1940 Act"), and, therefore, may invest a greater percentage of its assets in a particular issuer. The Fund may concentrate its investments in a particular industry or group of industries to the extent that the Vietnam Index concentrates in an industry or group of industries. As of December 31, 2019, the Fund was concentrated in the real estate sector, and each of the consumer staples, financials, industrials and information technology sectors represented a significant portion of the Fund.

PRINCIPAL RISKS OF INVESTING IN THE FUND

Investors in the Fund should be willing to accept a high degree of volatility in the price of the Fund's Shares and the possibility of significant losses. An investment in the Fund involves a substantial degree of risk. An investment in the Fund is not a deposit with a bank and is not insured or guaranteed by the Federal Deposit Insurance Corporation or any other government agency. Therefore, you should consider carefully the following risks before investing in the Fund, each of which could significantly and adversely affect the value of an investment in the Fund.

Special Risk Considerations of Investing in Vietnamese Issuers. Investments in securities of Vietnamese issuers, including issuers located outside of Vietnam that generate significant revenues from Vietnam, involve risks and special considerations not typically associated with investments in the U.S. securities markets. Such heightened risks include, among others, expropriation and/or nationalization of assets, restrictions on and government intervention in international trade, confiscatory taxation, political instability, including authoritarian and/or military involvement in governmental decision making, armed conflict, the impact on the economy as a result of civil war, and social instability as a result of religious, ethnic and/or socioeconomic unrest. Vietnam is dependent on trading relationships with certain key trading partners, including the United States, China and Japan, and as a result may be adversely affected if demand for Vietnam's exports in those nations decline.

The securities markets in Vietnam are underdeveloped and are often considered to be less correlated to global economic cycles than those markets located in more developed countries. As a result, securities markets in Vietnam are subject to greater risks associated with market volatility, lower market capitalization, lower trading volume, illiquidity, greater price fluctuations, uncertainty regarding the existence of trading markets, governmental control, heavy regulation of labor and industry and inflation. Vietnam has experienced, and may in the future experience, a high inflation rate, which is at least partially a result of the country's large trade deficit. Due to governmental focus on economic growth at the expense of currency stability, the inflation rate may continue at a high level and economic stability could be threatened. Moreover, trading on securities markets may be suspended altogether.

Regulations in Vietnam may require the Fund to execute trades of securities of Vietnamese companies through a single broker. As a result, the Adviser will have less flexibility to choose among brokers on behalf of the Fund than is typically the case for investment managers. In addition, because the process of purchasing securities in Vietnam requires that payment to the local broker occur prior to receipt of securities, failure of the broker to deliver the securities will adversely affect the Fund.

The government in Vietnam may restrict or control to varying degrees the ability of foreign investors to invest in securities of issuers located or operating in Vietnam. These restrictions and/or controls may at times limit or prevent foreign investment in securities of issuers located or operating in Vietnam. Moreover, Vietnam may require governmental approval or special licenses prior to investments by foreign investors and may also require governmental approval in connection with the repatriation of capital by foreign investors. The Vietnamese government may limit the amount of investments by foreign investors in a particular industry and/or issuer and may limit such foreign investment to a certain class of securities of an issuer that may have less advantageous rights than the classes available for purchase by domiciliaries of Vietnam and/or impose additional taxes on foreign investors. These factors, among others, make investing in issuers located or operating in Vietnam significantly riskier than investing in issuers located or operating in more developed countries, and any one of them could cause a decline in the value of the Fund's Shares.

Risk of Investing in Foreign Securities. Investments in the securities of foreign issuers involve risks beyond those associated with investments in U.S. securities. These additional risks include greater market volatility, the availability of less reliable financial information, higher transactional and custody costs, taxation by foreign governments, decreased market liquidity and political instability. Because certain foreign securities markets may be limited in size, the activity of large traders may have an undue influence on the prices of securities that trade in such markets. The Fund invests in securities of issuers located in countries whose economies are heavily dependent upon trading with key partners. Any reduction in this trading may have an adverse impact on the Fund's investments.

Risk of Investing in Frontier Market Issuers. Vietnam is considered to be a "frontier market." Frontier market countries generally have smaller economies and less developed capital markets than traditional emerging markets, and, as a result, the risks of investing in frontier market countries are magnified. Investments in securities of frontier market issuers are exposed to a number of risks that may make these investments volatile in price or difficult to trade. Frontier markets are more likely than developed

markets to experience problems with the clearing and settling of trades, as well as the holding of securities by local banks, agents and depositories. Political risks may include unstable governments, nationalization, restrictions on foreign ownership, laws that prevent investors from getting their money out of a country and legal systems that do not protect property rights as well as the laws of the United States. Market risks may also include economies that concentrate in only a few industries, securities issues that are held by only a few investors, liquidity issues and limited trading capacity in local exchanges and the possibility that markets or issues may be manipulated by foreign nationals who have inside information.

Foreign Currency Risk. Because the Fund's assets may be invested in securities denominated in foreign currencies, the proceeds received by the Fund from these investments will generally be in foreign currencies. The Fund's exposure to foreign currencies and changes in the value of foreign currencies versus the U.S. dollar may result in reduced returns for the Fund, and the value of certain foreign currencies may be subject to a high degree of fluctuation. Moreover, the Fund may incur costs in connection with conversions between U.S. dollars and foreign currencies.

Risk of Investing in Depositary Receipts. The Fund may invest in depositary receipts which involve similar risks to those associated with investments in foreign securities. Depositary receipts are receipts listed on U.S. or foreign exchanges issued by banks or trust companies that entitle the holder to all dividends and capital gains that are paid out on the underlying foreign shares. Investments in depositary receipts may be less liquid than the underlying shares in their primary trading market and, if not included in the Vietnam Index, may negatively affect the Fund's ability to replicate the performance of the Vietnam Index.

Risk of Investing in the Consumer Staples Sector. The Fund will be sensitive to, and its performance may depend to a greater extent on, the overall condition of the consumer staples sector. Companies in the consumer staples sector may be adversely affected by changes in the worldwide economy, consumer spending, competition, demographics and consumer preferences, exploration and production spending.

Risk of Investing in the Financials Sector. The Fund will be sensitive to, and its performance may depend to a greater extent on, the overall condition of the financials sector. Companies in the financials sector may be subject to extensive government regulation that affects the scope of their activities, the prices they can charge and the amount of capital they must maintain. The profitability of companies in the financials sector may be adversely affected by increases in interest rates, by loan losses, which usually increase in economic downturns, and by credit rating downgrades. In addition, the financials sector has undergone, and may continue to undergo, changes, including continuing consolidations, development of new products and structures and changes to its regulatory framework. Furthermore, some companies in the financials sector perceived as benefitting from government intervention in the past may be subject to future government-imposed restrictions on their businesses or face increased government involvement in their operations. Increased government involvement in the financials sector, including measures such as taking ownership positions in financial institutions, could result in a dilution of the Fund's investments in financial institutions.

Risk of Investing in the Industrials Sector. The Fund will be sensitive to, and its performance may depend to a greater extent on, the overall condition of the industrials sector. Companies in the industrials sector may be adversely affected by changes in government regulation, world events and economic conditions. In addition, companies in the industrials sector may be adversely affected by environmental damages, product liability claims and exchange rates.

Risk of Investing in the Information Technology Sector. The Fund will be sensitive to, and its performance may depend to a greater extent on, the overall condition of the information technology sector. Information technology companies face intense competition, both domestically and internationally, which may have an adverse effect on profit margins. Information technology companies may have limited product lines, markets, financial resources or personnel. The products of information technology companies may face product obsolescence due to rapid technological developments and frequent new product introduction, unpredictable changes in growth rates and competition for the services of qualified personnel. Companies in the information technology sector are heavily dependent on patent protection and the expiration of patents may adversely affect the profitability of these companies.

Risk of Investing in the Real Estate Sector. The Fund will be sensitive to, and its performance may depend to a greater extent on, the overall condition of the real estate sector. Real estate is highly sensitive to general and local economic conditions and developments, and characterized by intense competition and periodic overbuilding. Adverse economic, business or political developments affecting real estate could have a major effect on the value of the Fund's investments.

Risk of Investing in Small- and Medium-Capitalization Companies. Small- and medium-capitalization companies may be more volatile and more likely than large-capitalization companies to have narrower product lines, fewer financial resources, less management depth and experience and less competitive strength. In addition, these companies often have greater price volatility, lower trading volume and less liquidity than larger more established companies. Returns on investments in securities of small- and medium-capitalization companies could trail the returns on investments in securities of large-capitalization companies.

Risk of Cash Transactions. Unlike other exchange-traded funds ("ETFs"), the Fund expects to effect its creations and redemptions partially for in-kind securities and principally for cash, rather than wholly for in-kind securities. Therefore, it may be required to sell portfolio securities and subsequently incur brokerage costs and/or recognize gains or losses on such sales that the

Fund might not have recognized if it were to distribute portfolio securities in kind. As such, investments in Shares may be less taxefficient than an investment in a conventional ETF.

Equity Securities Risk. The value of the equity securities held by the Fund may fall due to general market and economic conditions, perceptions regarding the markets in which the issuers of securities held by the Fund participate, or factors relating to specific issuers in which the Fund invests. Equity securities are subordinated to preferred securities and debt in a company's capital structure with respect to priority in right to a share of corporate income, and therefore will be subject to greater dividend risk than preferred securities or debt instruments. In addition, while broad market measures of equity securities have historically generated higher average returns than fixed income securities, equity securities have generally also experienced significantly more volatility in those returns, although under certain market conditions fixed income securities may have comparable or greater price volatility.

Market Risk. The prices of the securities in the Fund are subject to the risks associated with investing in the securities market, including general economic conditions, sudden and unpredictable drops in value, exchange trading suspensions and closures and public health risks. These risks may be magnified if certain social, political, economic and other conditions and events (such as natural disasters, epidemics and pandemics, terrorism, conflicts and social unrest) adversely interrupt the global economy; in these and other circumstances, such events or developments might affect companies world-wide. An investment in the Fund may lose money.

Operational Risk. The Fund is exposed to operational risk arising from a number of factors, including, but not limited to, human error, processing and communication errors, errors of the Fund's service providers, counterparties or other third parties, failed or inadequate processes and technology or system failures.

Index Tracking Risk. The Fund's return may not match the return of the Vietnam Index for a number of reasons. For example, the Fund incurs a number of operating expenses, including taxes, not applicable to the Vietnam Index and incurs costs associated with buying and selling securities, especially when rebalancing the Fund's securities holdings to reflect changes in the composition of the Vietnam Index and raising cash to meet redemptions or deploying cash in connection with newly created Creation Units (defined herein), which are not factored into the return of the Vietnam Index, Transaction costs, including brokerage costs, will decrease the Fund's net asset value ("NAV") to the extent not offset by the transaction fee payable by an Authorized Participant ("AP"). Market disruptions and regulatory restrictions could have an adverse effect on the Fund's ability to adjust its exposure to the required levels in order to track the Vietnam Index. Errors in the Vietnam Index data, the Vietnam Index computations and/or the construction of the Vietnam Index in accordance with its methodology may occur from time to time and may not be identified and corrected by the Vietnam Index provider for a period of time or at all, which may have an adverse impact on the Fund and its shareholders. Shareholders should understand that any gains from the Vietnam Index provider's errors will be kept by the Fund and its shareholders and any losses or costs resulting from the Vietnam Index provider's errors will be borne by the Fund and its shareholders. When the Vietnam Index is rebalanced and the Fund in turn rebalances its portfolio to attempt to increase the correlation between the Fund's portfolio and the Vietnam Index, any transaction costs and market exposure arising from such portfolio rebalancing will be borne directly by the Fund and its shareholders. The Fund may not be fully invested at times either as a result of cash flows into the Fund or reserves of cash held by the Fund to meet redemptions or pay expenses. Apart from scheduled rebalances, the Vietnam Index provider or its agents may carry out additional ad hoc rebalances to the Vietnam Index. Therefore, errors and additional ad hoc rebalances carried out by the Vietnam Index provider or its agents to the Vietnam Index may increase the costs to and the tracking error risk of the Fund. In addition, the Fund may not invest in certain securities included in the Vietnam Index, or invest in them in the exact proportions in which they are represented in the Vietnam Index. The Fund's performance may also deviate from the return of the Vietnam Index due to legal restrictions or limitations imposed by the governments of certain countries, certain listing standards of the Fund's listing exchange (the "Exchange"), a lack of liquidity on stock exchanges in which such securities trade, potential adverse consequences or other regulatory reasons (such as diversification requirements). The Fund may value certain of its investments and/or other assets based on fair value prices. To the extent the Fund calculates its NAV based on fair value prices and the value of the Vietnam Index is based on securities' closing prices on local foreign markets (i.e., the value of the Vietnam Index is not based on fair value prices), the Fund's ability to track the Vietnam Index may be adversely affected. In addition, any issues the Fund encounters with regard to currency convertibility (including the cost of borrowing funds, if any) and repatriation may also increase the index tracking risk. When markets are volatile, the ability to sell securities at fair value prices may be adversely impacted and may result in additional trading costs and/or increase the index tracking risk. The Fund may also need to rely on borrowings to meet redemptions, which may lead to increased expenses. For tax efficiency purposes, the Fund may sell certain securities, and such sale may cause the Fund to realize a loss and deviate from the performance of the Vietnam Index. In light of the factors discussed above, the Fund's return may deviate significantly from the return of the Vietnam Index. Changes to the composition of the Vietnam Index in connection with a rebalancing or reconstitution of the Vietnam Index may cause the Fund to experience increased volatility, during which time the Fund's index tracking risk may be heightened.

Authorized Participant Concentration Risk. The Fund may have a limited number of financial institutions that act as APs, none of which are obligated to engage in creation and/or redemption transactions. To the extent that those APs exit the business, or are unable to or choose not to process creation and/or redemption orders, and no other AP is able to step forward to create and redeem, there may be a significantly diminished trading market for Shares or Shares may trade like closed-end funds at a discount

(or premium) to NAV and possibly face trading halts and/or de-listing. The AP concentration risk may be heightened in scenarios where APs have limited or diminished access to the capital required to post collateral.

No Guarantee of Active Trading Market. While Shares are listed on the Exchange, there can be no assurance that an active trading market for the Shares will be maintained. Further, secondary markets may be subject to irregular trading activity, wide bid/ask spreads and extended trade settlement periods in times of market stress because market makers and APs may step away from making a market in the Shares and in executing creation and redemption orders, which could cause a material deviation in the Fund's market price from its NAV.

Trading Issues. Trading in Shares on the Exchange may be halted due to market conditions or for reasons that, in the view of the Exchange, make trading in Shares inadvisable. In addition, trading in Shares on the Exchange is subject to trading halts caused by extraordinary market volatility pursuant to the Exchange's "circuit breaker" rules. There can be no assurance that the requirements of the Exchange necessary to maintain the listing of the Fund will continue to be met or will remain unchanged.

Passive Management Risk. An investment in the Fund involves risks similar to those of investing in any fund invested in equity securities traded on an exchange, such as market fluctuations caused by such factors as economic and political developments, changes in interest rates and perceived trends in security prices. However, because the Fund is not "actively" managed, unless a specific security is removed from the Vietnam Index, the Fund generally would not sell a security because the security's issuer was in financial trouble. Additionally, unusual market conditions may cause the Vietnam Index provider to postpone a scheduled rebalance or reconstitution, which could cause the Vietnam Index to vary from its normal or expected composition. Therefore, the Fund's performance could be lower than funds that may actively shift their portfolio assets to take advantage of market opportunities or to lessen the impact of a market decline or a decline in the value of one or more issuers.

Fund Shares Trading, Premium/Discount Risk and Liquidity of Fund Shares. The market price of the Shares may fluctuate in response to the Fund's NAV, the intraday value of the Fund's holdings and supply and demand for Shares. The Adviser cannot predict whether Shares will trade above, below, or at their most recent NAV. Disruptions to creations and redemptions, the existence of market volatility or potential lack of an active trading market for Shares (including through a trading halt), as well as other factors, may result in Shares trading at a significant premium or discount to NAV or to the intraday value of the Fund's holdings. If a shareholder purchases Shares at a time when the market price is at a premium to the NAV or sells Shares at a time when the market price is at a discount to the NAV, the shareholder may pay significantly more or receive significantly less than the underlying value of the Shares that were bought or sold or the shareholder may be unable to sell his or her Shares. The securities held by the Fund may be traded in markets that close at a different time than the Exchange. Liquidity in those securities may be reduced after the applicable closing times. Accordingly, during the time when the Exchange is open but after the applicable market closing, fixing or settlement times, bid-ask spreads on the Exchange and the resulting premium or discount to the Shares' NAV may widen. Additionally, in stressed market conditions, the market for the Fund's Shares may become less liquid in response to deteriorating liquidity in the markets for the Fund's underlying portfolio holdings. There are various methods by which investors can purchase and sell Shares. Investors should consult their financial intermediaries before purchasing or selling Shares of the Fund.

Issuer-Specific Changes Risk. The value of individual securities or particular types of securities in the Fund's portfolio can be more volatile than the market as a whole and can perform differently from the value of the market as a whole, which may have a greater impact if the Fund's portfolio is concentrated in a country, group of countries, region, market, industry, group of industries, sector or asset class. The value of securities of smaller issuers can be more volatile than that of larger issuers.

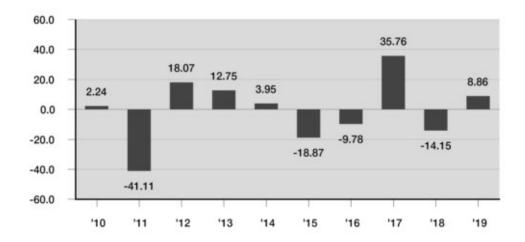
Non-Diversified Risk. The Fund is classified as a "non-diversified" fund under the 1940 Act. Therefore, the Fund may invest a relatively high percentage of its assets in a smaller number of issuers or may invest a larger proportion of its assets in a single issuer. Moreover, the gains and losses on a single investment may have a greater impact on the Fund's NAV and may make the Fund more volatile than more diversified funds. The Fund may be particularly vulnerable to this risk because the Vietnam Index is comprised of a limited number of companies.

Concentration Risk. The Fund's assets may be concentrated in a particular sector or sectors or industry or group of industries to the extent the Vietnam Index concentrates in a particular sector or sectors or industry or group of industries. To the extent that the Fund is concentrated in a particular sector or sectors or industry or group of industries, the Fund will be subject to the risk that economic, political or other conditions that have a negative effect on those sectors and/or industries may negatively impact the Fund to a greater extent than if the Fund's assets were invested in a wider variety of sectors or industries.

PERFORMANCE

The bar chart that follows shows how the Fund performed for the calendar years shown. The table below the bar chart shows the Fund's average annual returns (before and after taxes). The bar chart and table provide an indication of the risks of investing in the Fund by comparing the Fund's performance from year to year and by showing how the Fund's average annual returns for the one year, five year, ten year and/or since inception periods, as applicable, compared with the Fund's benchmark index and a broad measure of market performance. All returns assume reinvestment of dividends and distributions. The Fund's past performance (before and after taxes) is not necessarily indicative of how the Fund will perform in the future. Updated performance information is available online at www.vaneck.com.

Annual Total Returns (%)—Calendar Years



Best Quarter: 29.34% 1Q '12 **Worst Quarter:** -17.84% 2Q '18

Average Annual Total Returns for the Periods Ended December 31, 2019

The after-tax returns presented in the table below are calculated using the highest historical individual federal marginal income tax rates and do not reflect the impact of state and local taxes. Your actual after-tax returns will depend on your specific tax situation and may differ from those shown below. After-tax returns are not relevant to investors who hold Shares of the Fund through tax-deferred arrangements, such as 401(k) plans or individual retirement accounts.

	Past One Year	Past Five Years	Past Ten Years
VanEck Vectors Vietnam ETF (return before taxes)	8.86%	-1.47%	-2.53%
VanEck Vectors Vietnam ETF (return after taxes on distributions)	8.66%	-2.10%	-3.20%
VanEck Vectors Vietnam ETF (return after taxes on distributions	5.34%	-1.37%	-2.10%
and sale of Fund Shares)			
MVIS Vietnam Index (reflects no deduction for fees, expenses or	9.74%	-0.52%	-1.93%
taxes, except withholding taxes)			
S&P 500® Index (reflects no deduction for fees, expenses or taxes)	31.49%	11.70%	13.56%

See "License Agreements and Disclaimers" for important information about the Fund's benchmark index.

PORTFOLIO MANAGEMENT

Investment Adviser. Van Eck Associates Corporation.

Portfolio Managers. The following individuals are jointly and primarily responsible for the day-to-day management of the Fund's portfolio:

Name	Title with Adviser	Date Began Managing the Fund
Peter H. Liao	Portfolio Manager	August 2009
Guo Hua (Jason) Jin	Portfolio Manager	March 2018

VANECK VECTORS® VIETNAM ETF (continued)

PURCHASE AND SALE OF FUND SHARES

For important information about the purchase and sale of Fund Shares, tax information and payments to broker-dealers and other financial intermediaries, please turn to the "Summary Information About Purchases and Sales of Fund Shares, Taxes and Payments to Broker-Dealers and Other Financial Intermediaries" section of this Prospectus.

SUMMARY INFORMATION ABOUT PURCHASES AND SALES OF FUND SHARES, TAXES AND PAYMENTS TO BROKER-DEALERS AND OTHER FINANCIAL INTERMEDIARIES

PURCHASE AND SALE OF FUND SHARES

The Funds issue and redeem Shares at NAV only in a large specified number of Shares each called a "Creation Unit," or multiples thereof. A Creation Unit consists of 50,000 Shares.

Individual Shares of a Fund may only be purchased and sold in secondary market transactions through brokers. Shares of the Funds are listed on the Exchange, and because Shares trade at market prices rather than NAV, Shares of the Funds may trade at a price greater than NAV (i.e., a "premium") or less than NAV (i.e., a "discount").

TAX INFORMATION

Each Fund's distributions are taxable and will generally be taxed as ordinary income or capital gains.

PAYMENTS TO BROKER-DEALERS AND OTHER FINANCIAL INTERMEDIARIES

The Adviser and its related companies may pay broker-dealers or other financial intermediaries (such as a bank) for the sale of the Fund Shares and related services. These payments may create a conflict of interest by influencing your broker-dealer or other intermediary or its employees or associated persons to recommend the Fund over another investment. Ask your financial adviser or visit your financial intermediary's website for more information.

ADDITIONAL INFORMATION ABOUT THE FUNDS' INVESTMENT STRATEGIES AND RISKS

PRINCIPAL INVESTMENT STRATEGIES

The Adviser anticipates that, generally, each Fund will hold or gain exposure to all of the securities that comprise its benchmark index (the "Index") in proportion to their weightings in such Index. However, under various circumstances, it may not be possible or practicable to purchase all of those securities in those weightings. In these circumstances, a Fund may purchase a sample of securities in its Index. There also may be instances in which the Adviser may choose to underweight or overweight a security in a Fund's Index, purchase securities not in the Fund's Index that the Adviser believes are appropriate to substitute for certain securities in such Index or utilize various combinations of other available investment techniques in seeking to replicate as closely as possible, before fees and expenses, the price and yield performance of the Fund's Index. Each Fund may sell securities that are represented in its Index in anticipation of their removal from its Index or purchase securities not represented in its Index in anticipation of their addition to such Index. Each Fund may also, in order to comply with the tax diversification requirements of the Internal Revenue Code of 1986, as amended (the "Internal Revenue Code"), temporarily invest in securities not included in its Index that are expected to be highly correlated with the securities included in its Index.

FUNDAMENTAL AND NON-FUNDAMENTAL POLICIES

Each Fund's investment objective and each of its other investment policies are non-fundamental policies that may be changed by the Board of Trustees without shareholder approval, except as noted in this Prospectus or the Statement of Additional Information ("SAI") under the section entitled "Investment Policies and Restrictions—Investment Restrictions."

RISKS OF INVESTING IN THE FUNDS

The following section provides additional information regarding the principal risks identified under "Principal Risks of Investing in the Fund" in each Fund's "Summary Information" section followed by additional risk information. The risks listed below are applicable for each Fund unless otherwise noted.

Investors in the Funds should be willing to accept a high degree of volatility in the price of the Funds' Shares and the possibility of significant losses. An investment in the Funds involves a substantial degree of risk. An investment in the Funds is not a deposit with a bank and is not insured or guaranteed by the Federal Deposit Insurance Corporation or any other government agency. Therefore, you should consider carefully the following risks before investing in the Funds, each of which could significantly and adversely affect the value of an investment in a Fund.

Special Risk Considerations of Investing in African Issuers. (VanEck Vectors Africa Index ETF only.) Investments in securities of African issuers, including issuers located outside of Africa that generate significant revenues from Africa, involve risks and special considerations not typically associated with investments in the U.S. securities markets. Such heightened risks include, among others, expropriation and/or nationalization of assets, restrictions on and government intervention in international trade, confiscatory taxation, political instability, including authoritarian and/or military involvement in governmental decision making, armed conflict, terrorism, infectious disease outbreaks, strained international relations related to border disputes, the impact on the economy as a result of civil war, and social instability as a result of religious, ethnic and/or socioeconomic unrest and, in certain countries, genocidal warfare. Unanticipated political or social developments may result in sudden and significant investment losses. Additionally, Africa is located in a part of the world that has historically been prone to natural disasters, such as droughts, and is economically sensitive to environmental events.

The securities markets in Africa are underdeveloped and are often considered to be less correlated to global economic cycles than those markets located in more developed countries or geographic regions. In addition, there may be no single centralized securities exchange on which securities are traded. As a result, securities markets in Africa are subject to greater risks associated with market volatility, lower market capitalization, lower trading volume, illiquidity, inflation, greater price fluctuations, uncertainty regarding the existence of trading markets, governmental control and heavy regulation of labor and industry. Additionally, certain countries in Africa generally have less developed capital markets than traditional emerging market countries and, consequently, the risks of investing in foreign securities are magnified in such countries. There may also be a high concentration of trading volume in a small number of issuers, investors and financial intermediaries representing a limited number of sectors or industries. Brokers may be fewer in number and less well capitalized than brokers in more developed regions. Moreover, trading on securities markets may be suspended altogether.

Certain economies in African countries depend to a significant degree upon exports of primary commodities such as agricultural products, gold, silver, copper, diamonds and oil. These economies therefore are vulnerable to changes in commodity prices, which in turn may be affected by a variety of factors. Additionally, certain issuers in which the Fund invests may operate in, or have dealings with, countries subject to sanctions and/or embargoes imposed by the U.S. government and the United Nations. As a result, an issuer may sustain damage to its reputation if it is identified as an issuer which operates in, or had dealings with, such countries. The Fund, as an investor in such issuers, will be indirectly subject to those risks.

Certain governments in Africa may restrict or control to varying degrees the ability of foreign investors to invest in securities of issuers located or operating in those countries. These restrictions and/or controls may at times limit or prevent foreign investment in securities of issuers located or operating in countries in Africa. For example, there may be prohibitions or substantial restrictions on foreign investing in the capital markets of certain countries in Africa or in certain sectors or industries of such countries. Moreover, certain countries in Africa may require governmental approval or special licenses prior to investments by foreign investors and may limit the amount of investments by foreign investors in a particular industry and/or issuer and may limit such

foreign investment to a certain class of securities of an issuer that may have less advantageous rights than the classes available for purchase by domiciliaries of those countries and/or impose additional taxes on foreign investors. A delay in obtaining a government approval or a license would delay investments in a particular country, and, as a result, the Fund may not be able to invest in certain securities while approval is pending. The government of a particular country may also withdraw or decline to renew a license that enables the Fund to invest in such country.

Some investors have suffered losses due to the inability of the newly privatized entities to adjust quickly to a competitive environment or to changing regulatory and legal standards. Additionally, certain African countries, such as South Africa, are characterized by a two-tiered economy, with one rivaling developed countries and the other exhibiting many characteristics of developing countries. This accounts for an uneven distribution of wealth and income and high rates of unemployment. Although economic reforms have been enacted to promote growth and foreign investments, there can be no assurance that these programs will achieve the desired results.

Investing in certain African countries involves risks of less uniformity in accounting and reporting requirements, less reliable securities valuation, and greater risk associated with custody of securities than investing in developed countries. Less information may be available about companies in which the Fund invests because many African companies are not subject to uniform accounting, auditing and financial reporting standards, or to other regulatory practices and requirements required of U.S. companies. These factors, among others, make investing in issuers located or operating in countries in Africa significantly riskier than investing in issuers located or operating in more developed countries, and any one of them could cause a decline in the value of the Fund's Shares.

There may be a risk of loss due to the imposition of restrictions on repatriation of capital invested. In addition, certain African countries have currencies pegged to the U.S. dollar. If such currency pegs are abandoned, such abandonment could cause sudden and significant currency adjustments, which could impact the Fund's investment returns in those countries. There may be limitations or delays in the convertibility or repatriation of certain African currencies, which would adversely affect the U.S. dollar value and/or liquidity of the Fund's investments denominated in such African currencies, may impair the Fund's ability to achieve its investment objective and/or may impede the Fund's ability to satisfy redemption requests in a timely manner. For these or other reasons, the Fund could seek to suspend redemptions of Creation Units, including in the event that an emergency exists in which it is not reasonably practicable for the Fund to dispose of its securities or to determine its NAV. The Fund could also, among other things, limit or suspend creations of Creation Units. During the period that creations or redemptions are affected, the Fund's shares could trade at a significant premium or discount to their NAV. In the case of a period during which creations are suspended, the Fund could experience substantial redemptions, which may exacerbate the discount to NAV at which the Fund's shares trade, cause the Fund to experience increased transaction costs, and cause the Fund to make greater taxable distributions to shareholders of the Fund. When the Fund holds illiquid investments, its portfolio may be harder to value. Political and social unrest in certain regions of Africa may negatively affect the value of an investment in the Fund.

Special Risk Considerations of Investing in Brazilian Issuers. (VanEck Vectors Brazil Small-Cap ETF only.) Investments in securities of Brazilian issuers, including issuers located outside of Brazil that generate significant revenues from Brazil, involve risks and special considerations not typically associated with investments in the U.S. securities markets. Such risks include, among others, a high level of price volatility in the Brazilian equity and currency markets, chronic structural public sector deficits, a rising unemployment rate and disparities of wealth. The Brazilian economy has been characterized by frequent, and occasionally drastic, interventions by the Brazilian government, including the imposition of wage and price controls, exchange controls, limiting imports, blocking access to bank accounts and other measures. The Brazilian government has often changed monetary, taxation, credit, trade and other policies to influence the core of Brazil's economy. Additionally, Brazilian accounting, auditing and financial standards and requirements differ from those in the United States, and this may affect the tax consequences with respect to and valuation of investments in the Fund.

Actions taken by the Brazilian government concerning the economy may have significant effects on Brazilian companies and on market conditions and prices of Brazilian securities. Brazil's economy may be subject to sluggish economic growth due to, among other things, weak consumer spending, political turmoil, high rates of inflation and low commodity prices. Brazil suffers from chronic structural public sector deficits. Additionally, the process of privatizing certain entities by the Brazilian government may cause privatized entities to suffer losses due to, among other things, the inability to adjust to a competitive environment.

The market for Brazilian securities is directly influenced by the flow of international capital, and economic and market conditions of certain countries, especially emerging market countries. As a result, adverse economic conditions or developments in other emerging market countries have at times significantly affected the availability of credit in the Brazilian economy and resulted in considerable outflows of funds and declines in the amount of foreign currency invested in Brazil. In addition, currency devaluations and economic or political developments in any Central and South American country could have a significant adverse effect on the entire region, including Brazil.

Investments in Brazilian securities may be subject to certain restrictions on foreign investment. Brazilian law provides that whenever a serious imbalance in Brazil's balance of payments exists or is anticipated, the Brazilian government may impose temporary restrictions on the remittance to foreign investors of the proceeds of their investment in Brazil and on the conversion of the Brazilian real into foreign currency. The likelihood of such restrictions may be affected by the extent of Brazil's foreign currency

ADDITIONAL INFORMATION ABOUT THE FUNDS' INVESTMENT STRATEGIES AND RISKS (continued)

revenues, the size of Brazil's debt service burden relative to the economy as a whole, and political constraints to which Brazil may be subject. Brazilian investment and repatriation controls could also affect the Fund's ability to operate and to qualify for the favorable tax treatment afforded to regulated investment companies for U.S. federal income tax purposes.

Brazil has historically experienced high rates of inflation and a high level of debt, each of which may constrain economic growth. Brazil suffers from high levels of corruption, crime and income disparity. The Brazilian economy and Brazilian companies may also be adversely affected by significant public health concerns and associated declines in tourism.

The Brazilian economy is heavily dependent upon commodity prices and international trade. The Brazilian securities markets are smaller, less liquid and more volatile than U.S. securities markets and the market for Brazilian securities is influenced by economic and market conditions of certain countries, especially emerging market countries in Central and South America. Unanticipated political or social developments may result in sudden and significant investment losses. An increase in prices for commodities, such as petroleum, the depreciation of the Brazilian real and future governmental measures seeking to maintain the value of the Brazilian real in relation to the U.S. dollar, may trigger increases in inflation in Brazil and may slow the rate of growth of the Brazilian economy. Conversely, appreciation of the Brazilian real relative to the U.S. dollar may lead to the deterioration of Brazil's current account and balance of payments as well as limit the growth of exports.

Because the Fund's assets will be invested primarily in equity securities of Brazilian issuers, the income received by the Fund will be principally in Brazilian real. The Fund's exposure to the Brazilian real and changes in value of the Brazilian real versus the U.S. dollar may result in reduced returns for the Fund. Moreover, the Fund may incur costs in connection with conversions between U.S. dollars and Brazilian real.

Special Risk Considerations of Investing in Egyptian Issuers. (VanEck Vectors Egypt Index ETF only.) Investments in securities of Egyptian issuers, including issuers located outside of Egypt that generate significant revenue from Egypt, involve risks and special considerations not typically associated with investments in the U.S. securities markets. Such heightened risks include, among others, the imposition of capital controls, expropriation and/or nationalization of assets, confiscatory taxation, regional conflict, political instability, including authoritarian and/or military involvement in governmental decision making, armed conflict, the impact on the economy as a result of civil unrest and social instability as a result of religious, ethnic and/or socioeconomic unrest. Poor living standards, disparities of wealth and limitations on political freedom have contributed to the unstable environment. Unanticipated or sudden political or social developments may result in sudden and significant investment losses. Issuers in Egypt are subject to less stringent requirements regarding accounting, auditing, financial reporting and record keeping than are issuers in more developed markets, and therefore, all material information may not be available or reliable. These factors, among others, make investing in issuers located or operating in Egypt significantly riskier than investing in issuers located or operating in more developed countries, and any one of them could cause a decline in the value of the Fund's Shares.

The securities markets in Egypt are underdeveloped and may be less correlated to global economic cycles than those markets located in more developed countries. Securities markets in Egypt are subject to greater risks associated with market volatility, lower market capitalization, lower trading volume, illiquidity, inflation, greater price fluctuations, uncertainty regarding the existence of trading markets, governmental control and heavy regulation of labor and industry. These risks could cause the Fund's shares to trade at a significant premium or discount to its NAV. Moreover, trading on securities markets may be suspended altogether, including the possibility that securities markets may be closed for an extended period of time due to political and civil unrest.

The government in Egypt may restrict or control to varying degrees the ability of foreign investors to invest in securities of issuers located or operating in Egypt. These restrictions and/or controls may at times limit or prevent foreign investment in securities of issuers located or operating in Egypt. For example, there may be prohibitions or substantial restrictions on foreign investing in Egypt's capital markets or in certain sectors or industries. Moreover, Egypt may require governmental approval or special licenses prior to investments by foreign investors and may limit the amount of investments by foreign investors in a particular industry and/or issuer and may limit such foreign investment to a certain class of securities of an issuer that may have less advantageous rights than the classes available for purchase by domiciliaries of Egypt and/or impose additional taxes on foreign investors. There may be a risk of loss due to the imposition of restrictions on repatriation of capital invested.

Egypt entered into a bilateral investment treaty with the United States, designed to encourage and protect U.S. investment in Egypt. However, there may be a risk of loss due to expropriation and/or nationalization of assets, confiscation of assets and property or the imposition of restrictions on foreign investments and on repatriation of capital invested, particularly if the bilateral investment treaty with the United States is not fully implemented or fails in its purpose. Other diplomatic developments could adversely affect investments in Egypt, particularly as Egypt is involved in negotiations for various regional conflicts.

Egypt's economy is dependent on trade with certain key trading partners, including the United States. Reduction in spending by these economies on Egyptian products and services or negative changes in any of these economies may cause an adverse impact on Egypt's economy. The Egyptian economy is also heavily dependent on tourism, export of oil and gas, and shipping services revenues from the Suez Canal. Tourism receipts are vulnerable to terrorism, spillovers from conflicts in the region, and potential political instability. Political unrest and terrorist attacks has, in the past, and may, in the future, hurt tourism. As Egypt produces and exports oil and gas, any acts of terrorism or armed conflict causing disruptions of oil and gas exports could affect the Egyptian economy and, thus, adversely affect the financial condition, results of operations or prospects of companies in which

a may invest. Furthermore, any acts of terrorism or armed conflict in Egypt or regionally could divert demand for the use of the Suez Canal, thereby reducing revenues from the Suez Canal.

In addition, there may be limitations or delays in the convertibility or repatriation of the Egyptian pound which would adversely affect the U.S. dollar value and/or liquidity of the Fund's investments denominated in the Egyptian pound, may impair the Fund's ability to achieve its investment objective and/or may impede the Fund's ability to satisfy redemption requests in a timely manner. When the Fund holds illiquid investments, its portfolio may be harder to value.

In Egypt, the marketability of quoted shares is limited due to the restricted opening hours of stock exchanges, a narrow range of investors and a relatively high proportion of market value being concentrated in the hands of a relatively small number of shareholders. In addition, because Egyptian stock exchanges on which the Fund's portfolio securities may trade are open when the Exchange is closed, the Fund may be subject to heightened risk associated with market movements.

Special Risk Considerations of Investing in Indian Issuers. (VanEck Vectors India Growth Leaders ETF only.) Investments in securities of Indian issuers involve risks and special considerations not typically associated with investments in the U.S. securities markets. Such heightened risks include, among others, greater government control over the economy, political and legal uncertainty, competition from low-cost issuers of other emerging economies in Asia, currency fluctuations or blockage of foreign currency exchanges and the risk of nationalization or expropriation of assets. Large portions of many Indian companies remain in the hands of individuals and corporate governance standards of Indian companies may be weaker and less transparent, which may increase the risk of loss and unequal treatment of investors. In addition, religious and border disputes persist in India. India has experienced civil unrest and hostilities with neighboring countries, including Pakistan, and the Indian government has confronted separatist movements in several Indian states. India has also experienced acts of terrorism that have targeted foreigners, which have had a negative impact on tourism, an important sector of the Indian economy. India has tested nuclear arms, and the threat of deployment of such weapons could hinder development of the Indian economy and escalating tensions could impact the broader region.

The Indian securities markets are smaller and less liquid than securities markets in more developed economies and are subject to greater price volatility. Issuers in India are subject to less stringent requirements regarding accounting, auditing and financial reporting than are issuers in more developed markets, and therefore, all material information may not be available or reliable. India also has less developed clearance and settlement procedures, and there have been times when settlements have been unable to keep pace with the volume of securities and have been significantly delayed. Indian stock exchanges have experienced problems such as temporary exchange closures, broker defaults, settlement delays and strikes by brokers that have affected the market price and liquidity of the securities of Indian companies. In addition, the governing bodies of the Indian stock exchanges have from time to time restricted securities from trading, limited price movements and restricted margin requirements. Further, from time to time, disputes have occurred between listed companies and the Indian stock exchanges and other regulatory bodies that, in some cases, have had a negative effect on market sentiment. In addition, inflation in India may be at very high levels. High inflation may lead to the adoption of corrective measures designed to moderate growth, regulate prices of staples and other commodities and otherwise contain inflation. Such measures could inhibit economic activity in India. Additionally, each of the factors described below could have a negative impact on the Fund's performance and increase the volatility of the Fund.

Economic Risk. The Indian government has exercised and continues to exercise significant influence over many aspects of the economy, and the number of public sector enterprises in India is substantial. Accordingly, Indian government actions in the future could have a significant effect on the Indian economy. The Indian government has experienced chronic structural public sector deficits. High amounts of debt and public spending could have an adverse impact on India's economy. Services are the major source of economic growth, accounting for half of India's output with less than one quarter of its labor force. Additionally, the Indian economy may be dependent upon agriculture. About two-thirds of the workforce is in agriculture. The Fund's investments may be susceptible to adverse weather changes including the threat of monsoons and other natural disasters. Despite strong growth, the World Bank and others express concern about the combined state and federal budget deficit.

Regulatory Risk. Under the Foreign Portfolio Investors Regulations, 2019 ("FPI Regulations") of the Securities and Exchange Board of India ("SEBI"), a foreign portfolio investor ("FPI"), is subject to certain restrictions on buying, selling or otherwise dealing in securities.

The Subsidiary, a wholly owned subsidiary located in the Republic of Mauritius, is registered as a FPI with the SEBI in order to obtain the ability to make and dispose of investments. There can be no assurance that the Subsidiary will continue to qualify for the FPI license. Loss of the FPI registration could adversely impact the ability of the Fund to make investments in India.

SEBI imposes certain limitations on participation in a FPI by Non-Resident Indians ("NRI"), Overseas Citizens of India ("OCI") or Resident Indians ("RI"). The Fund may compulsorily redeem units held by such investor(s) or take other actions in order to comply with applicable Indian law.

The Subsidiary's investments will be made in accordance with investment restrictions prescribed under the FPI Regulations. If new policy announcements or regulations in India are made, including potential policies with retroactive effect which require changes in the structure or operations of the Fund, these may adversely impact the performance of the Fund.

In addition, FPIs that are domiciled in countries which are classified as "high-risk" jurisdictions or that are monitored by the Financial Action Task Force may be subject to additional compliance requirements and/or increased monitoring by the designated depository participant and/or the SEBI. These policies are constantly evolving and could have an adverse impact on the Fund.

Investment and Repatriation Restrictions. The Reserve Bank of India ("RBI"), the Indian counterpart of the Federal Reserve Bank in the United States, imposes certain limits on the foreign ownership of Indian securities. In general, if an investment does not result in transfer of ownership and control of the resident Indian company from resident Indian citizens or transfer of ownership or control to persons resident outside India, the aggregate ownership by all FPIs in an Indian issuer is limited to up to 49% of the paid-up capital on a fully diluted basis of the Indian company or the sectoral or statutory cap, whichever is lower. The aggregate holding of a single FPI, whether directly or through offshore derivative instruments ("ODIs") or a combination thereof, in an Indian issuer must be less than 10% of the total paid-up equity capital on a fully diluted basis of such Indian issuer. SEBI, the Indian counterpart of the SEC in the United States, monitors foreign holdings and periodically announces current foreign ownership limitations and changes to such limits. These restrictions and/or controls may at times limit or prevent foreign investment in securities of issuers located or operating in India and may inhibit the Fund's ability to track the India Index.

In the case of an ultimate beneficial owner who has direct or indirect common shareholding/beneficial ownership/beneficial interest of more than 50% in an FPI and an ODI subscriber entity or two or more FPIs/ODI subscribers, the participation through ODIs would be aggregated with the direct holding of FPIs or the other concerned ODI subscribers while determining whether the above investment cap in an Indian company has been triggered.

Tax Risk. The Subsidiary is a wholly-owned subsidiary of the Trust in Mauritius. The tax risks relevant in this regard are:

Indirect Transfer Risk: Where Shares are sold by investors/redeemed by the Fund, gains from such transfer could be subject to tax in India if certain thresholds are met. For more information about this issue, please see "Indian Tax Status" below.

Exposure to Permanent Establishment ("PE"): While the Fund believes that the activities of the Subsidiary or the Adviser should not create a PE of the Subsidiary or the Adviser in India, the Indian tax authorities may claim that these activities have resulted in a PE of the Adviser and/or the Subsidiary in India. Under such circumstances, the profits of the Subsidiary to the extent attributable to the PE would be subject to taxation in India.

General Anti-Avoidance Rules ("GAAR"): GAAR in the Indian Income Tax Act, 1961 ("ITA 1961"), effective April 1, 2017, empowers the tax authorities to investigate and declare any arrangement as an "impermissible avoidance arrangement." For additional details on GAAR, please refer to "Tax Information" under the section titled "Shareholder Information."

Renegotiation of the India-Mauritius Double Taxation Avoidance Treaty (Treaty):On May 10, 2016, India and Mauritius entered into the 2016 Protocol, which amended the Treaty. The 2016 Protocol allows India to tax capital gains which arise from alienation of shares of an Indian resident company acquired by a Mauritian tax resident. For more information about this issue, please see "Tax Information—India-Mauritius Double Tax Avoidance Treaty." There can be no assurance that (i) the terms of the Treaty will continue to be upheld by the Supreme Court of India and will not be amended or subject to a different interpretation in the future or (ii) the Subsidiary will continue to be deemed a tax resident by Mauritius. Any change in the provisions of the Treaty or in its applicability to the Subsidiary could result in the imposition of withholding and other taxes on the Subsidiary by India, which would reduce the return to the Fund on its investments.

The Fund intends to elect to "pass-through" to the Fund's shareholders as a deduction or credit the amount of foreign taxes paid by the Fund. The taxes passed through to shareholders are included in each shareholder's income. Certain shareholders, including some non-U.S. shareholders, are not entitled to the benefit of a deduction or credit with respect to foreign taxes paid by the Fund. Other foreign taxes, such as transfer taxes, may be imposed on the Fund, but would not give rise to a credit, or be eligible to be passed through to shareholders.

Subsidiary Risks. The Fund may cease utilizing the Subsidiary in the future. Ceasing to utilize the Subsidiary could result in realized gains for the Fund, in capital gains tax liability and other tax liability in India and Mauritius and in other associated liabilities.

Limitations on the Subsidiary's Ability to Make Distributions or Pay Redemption Proceeds to the Fund. Under applicable laws in Mauritius, the Subsidiary can only make distributions if the value of its assets is greater than the sum of the value of its liabilities and its stated capital. In addition, the Subsidiary is subject to limitations under applicable laws in Mauritius on payments of redemption proceeds depending on its accumulated losses for accounting purposes. These limitations may adversely affect the ability of the Subsidiary to make distributions or pay redemption proceeds to the Fund, which may negatively affect the Fund.

Special Risk Considerations of Investing in Indonesian Issuers. (VanEck Vectors Indonesia Index ETF only.) Investments in securities of Indonesian issuers, including issuers located outside of Indonesia that generate significant revenues from Indonesia, involve risks and special considerations not typically associated with investments in the U.S. securities markets. Such heightened risks include, among others, expropriation and/or nationalization of assets, restrictions on and government intervention in international trade, confiscatory taxation, currency devaluations, high rates of inflation, corruption, political instability, including authoritarian and/or military involvement in governmental decision making, sectarian and separatist violence, armed conflict, acts of terrorism, the impact on the economy as a result of civil war, and social instability as a result of religious, ethnic and/or socioeconomic unrest. In addition, the Indonesian economy is dependent upon trade with other nations, including China, Japan, Singapore and the United States. Adverse conditions or changes in relationships with Indonesia's major trading partners may significantly impact the Indonesian economy. Indonesia is particularly vulnerable to the effects of an economic slowdown in China, which has been a major source of demand growth for Indonesia's commodity exports. Indonesia is also vulnerable to economic weakness in Japan, which remains one of Indonesia's largest single export markets. Indonesia has experienced acts of terrorism that have targeted foreigners. Such acts of terrorism have had a negative impact on tourism, an important sector of the Indonesian economy.

Indonesia has, in the past, applied prudent macroeconomic efforts and policy reforms that have led to modest growth in recent years, but many economic development problems remain, including poverty and unemployment, corruption, inadequate infrastructure, a complex regulatory environment and unequal resource distribution among regions.

Indonesia is considered an emerging market and its securities markets are characterized by a small number of company listings and are underdeveloped and often considered to be less correlated to global economic cycles than those markets located in more developed countries. As a result, securities markets in Indonesia are subject to greater risks associated with market volatility, lower market capitalization, lower trading volume, illiquidity, inflation, greater price fluctuations, uncertainty regarding the existence of trading markets, governmental control and heavy regulation of labor and industry. These factors, coupled with restrictions on investment by foreigners, limit the supply of securities available for investment by the Fund. This will affect the rate at which the Fund is able to invest in Indonesian securities, the purchase and sale prices for such securities and the timing of purchases and sales. Moreover, trading on securities markets may be suspended altogether.

The government in Indonesia may restrict or control to varying degrees the ability of foreign investors to invest in securities of issuers located or operating in Indonesia. These restrictions and/or controls may at times limit or prevent foreign investment in securities of issuers located or operating in Indonesia. Moreover, governmental approval or special licenses may be required prior to investments by foreign investors and may limit the amount of investments by foreign investors in a particular industry and/or issuer and may limit such foreign investment to a certain class of securities of an issuer that may have less advantageous rights than the classes available for purchase by domiciliaries of Indonesia and/or impose additional taxes on foreign investors. Indonesia's securities laws are unsettled and judicial enforcement of contracts with foreign entities is inconsistent and, as a result of pervasive corruption, is subject to the risk that cases will not be judged impartially. Indonesia has employed a program of monetary loosening through reductions in interest rates and implemented a number of reforms to encourage investment. Although Indonesia's central bank has continued to utilize monetary policies to promote growth, there can be no guarantee such efforts will be sufficient or that additional stimulus policies will not be necessary in the future.

Indonesia is located in a part of the world that has historically been prone to natural disasters such as tsunamis, earthquakes, volcanoes, and typhoons, and is economically sensitive to environmental events. Any such event could result in a significant adverse impact on Indonesia's economy. These factors, among others, make investing in issuers located or operating in Indonesia significantly riskier than investing in issuers located or operating in more developed countries, and any one of them could cause a decline in the value of each Fund's Shares.

Special Risk Considerations of Investing in Israeli Issuers. (VanEck Vectors Israel ETF only.) Investments in securities of Israeli issuers, including issuers located outside of Israel that generate significant revenues from Israel, involve risks and special considerations that are not typically associated with investments in the U.S. securities markets. Israel's economy depends on imports of certain key items such as crude oil, natural gas, coal, grains, raw materials and military equipment. Reduction in spending on Israeli products and services or changes in any of these other economies may adversely impact the Fund. The government of Israel may change the way in which Israeli companies are taxed, or may impose taxes on foreign investments. Such actions could have a negative impact on the overall market for Israeli securities and on the Fund. Israel's relations with the Palestinian Authority and its neighboring countries Lebanon, Syria and Iran, among others, have at times been strained due to territorial disputes, historical animosities or security concerns, which may cause uncertainty in the Israeli markets and adversely affect the overall economy.

Israel has experienced a history of hostile relations with several countries in the Middle-East region. Israel and its citizens have also been the target of periodic acts of terrorism that have the potential to disrupt economic activity in the country, and certain terrorist groups are committed to violence against Israel. U.S.-designated terrorist groups, such as Hezbollah and Hamas, operate in close proximity to Israel's borders and frequently threaten Israel with attack. Current hostilities and the potential for future hostilities may diminish the value of companies whose principal operations or headquarters are located in Israel. Actual hostilities or the threat of future hostilities may cause significant volatility in the share price of companies based in or having significant operations in Israel.

ADDITIONAL INFORMATION ABOUT THE FUNDS' INVESTMENT STRATEGIES AND RISKS (continued)

Due to political or civil unrest in Israel, the Israeli securities market may be closed for extended periods of time or trading on the Israeli securities market may be suspended altogether. In addition, the Israeli government may restrict or control to varying degrees the ability of foreign investors to invest in securities of issuers located or operating in Israel. These restrictions and/or controls may at times limit or prevent foreign investment in securities of issuers located or operating in Israel and may inhibit the Fund's ability to track the Israel Index. There may also be less information concerning the securities of Israeli companies available to the public than the securities of U.S. companies. There is also potential difficulty in obtaining or enforcing a court judgment, and the unique characteristics of securities of Israeli companies and the Israeli securities market may have a negative impact on the Fund.

The Fund's investments in the securities of Israeli issuers may experience more rapid and extreme changes in value than funds with investments solely in securities of U.S. companies or funds that invest across a larger spectrum of the foreign market. This is because the securities market in Israel is relatively small, with a limited number of companies representing a smaller number of industries. Israeli issuers are not subject to the same degree of regulation as U.S. issuers.

Special Risk Considerations of Investing in Russian Issuers. (VanEck Vectors Russia ETF and VanEck Vectors Russia Small-Cap ETF only.) Investments in securities of Russian issuers, including issuers located outside of Russia that generate significant revenues from Russia, involve risks and special considerations not typically associated with investments in the U.S. securities markets. Such heightened risks include, among others, expropriation and/or nationalization of assets, restrictions on and government intervention in international trade, confiscatory or punitive taxation, regional conflict, political instability, including authoritarian and/or military involvement in governmental decision making, armed conflict, the imposition of economic sanctions by other nations, the impact on the economy as a result of civil war, and social instability as a result of religious, ethnic and/or socioeconomic unrest. Additionally, because Russia produces and exports large volumes of oil and gas, the Russian economy is particularly sensitive to the price of oil and gas on the world market, and a decline in the price of oil and gas could have a significant negative impact on the Russian economy.

Investments in securities of Russian issuers also includes the risk of delays in settling portfolio transactions and the risk of loss arising out of the system of share registration and custody used in Russia. Additionally, there are risks in connection with the maintenance of a Fund's portfolio securities and cash with foreign sub-custodians and securities depositories, including the risk that appropriate sub-custody arrangements will not be available to the Fund. There is also the risk that a Fund's ownership rights in portfolio securities could be lost through fraud or negligence because ownership in shares of Russian companies is recorded by the companies themselves and by registrars, rather than by a central registration system. In addition, the risk that a Fund may not be able to pursue claims on behalf of its shareholders because of the system of share registration and custody, and because Russian banking institutions and registrars are not guaranteed by the Russian government.

The securities markets of Russia are underdeveloped and are often considered to be less correlated to global economic cycles than those markets located in more developed countries. As a result, securities markets in Russia are subject to greater risks associated with market volatility, lower market capitalization, lower trading volume, inflation, greater price fluctuations, uncertainty regarding the existence of trading markets, governmental control and heavy regulation of labor and industry. Additionally, certain investments in Russia may become less liquid in response to market developments or adverse investor perceptions, or become illiquid after purchase by the Fund, particularly during periods of market turmoil. When the Fund holds illiquid investments, its portfolio may be harder to value, especially in changing markets. Moreover, trading on securities markets in Russia may be suspended altogether.

The Russian economy is heavily dependent upon the export of a range of commodities, including industrial metals, forestry products, oil and gas. Accordingly, it is strongly affected by international commodity prices and is particularly vulnerable to any weakening in global demand for these products. Any decline in the price of oil and gas could have a significant negative impact on the Russian economy. Foreign investors also face a high degree of currency risk when investing in Russian securities and a lack of available currency hedging instruments. In addition, Eastern European markets remain relatively underdeveloped and can be particularly sensitive to political and economic developments; adverse events in Eastern European countries may greatly impact the Russian economy.

The government in Russia may restrict or control to varying degrees the ability of foreign investors to invest in securities of issuers located or operating in Russia. These restrictions and/or controls may at times limit or prevent foreign investment in securities of issuers located or operating in Russia. Moreover, governmental approval or special licenses may be required prior to investments by foreign investors and may limit the amount of investments by foreign investors in a particular industry and/or issuer and may limit such foreign investment to a certain class of securities of an issuer that may have less advantageous rights than the classes available for purchase by domiciliaries of Russia and/or impose additional taxes on foreign investors. Less information may be available about companies in which the Fund invests because many companies that are tied economically to Russia are not subject to accounting, auditing and financial reporting standards or to other regulatory practices required by U.S. companies. These factors, among others, make investing in issuers located or operating in Russia significantly riskier than investing in issuers located or operating in more developed countries, and any one of them could cause a decline in the value of each Fund's Shares.

As a result of events involving Russia, the United States and the EU have in the past, and may in the future, imposed sanctions on certain Russian entities and individuals and certain sectors of Russia's economy, which may result in, among other things, the devaluation of Russian currency, a downgrade in the country's credit rating, and/or a decline in the value and liquidity of Russian

securities, property or interests. The United States and other nations or international organizations may impose additional economic sanctions or take other actions that may adversely affect Russia-exposed issuers and companies in various sectors of the Russian economy, including, but not limited to, the financials, energy, metals and mining, engineering, and defense and defense- related materials sectors. These sanctions, any future sanctions or other actions, or even the threat of further sanctions or other actions or actions by the United States to modify or ease sanctions, may negatively affect the value and/or liquidity of a Fund's portfolio and may impair a Fund's ability to achieve its investment objective. For example, a Fund may be prohibited from investing in securities issued by companies subject to such sanctions. In addition, the sanctions may require a Fund to freeze its existing investments in Russian companies, prohibiting a Fund from buying, selling or otherwise transacting in these investments. Any retaliatory actions by Russia may further impair the value and liquidity of a Fund's portfolio and potentially disrupt its operations. Uncertainty as to future relations between Russia and the United States or EU countries may also cause a decline in the value of each Fund's Shares. Such events or any future events may have an adverse impact on the economies and debts of other markets as well.

For these or other reasons, a Fund could seek to suspend redemptions of Creation Units, including in the event that an emergency exists in which it is not reasonably practicable for the Fund to dispose of its securities or to determine its NAV. A Fund could also, among other things, limit or suspend creations of Creation Units. During the period that creations or redemptions are affected, a Fund's shares could trade at a significant premium or discount to their NAV. In the case of a period during which creations are suspended, a Fund could experience substantial redemptions, which may exacerbate the discount to net asset value at which the Fund's shares trade, cause the Fund to experience increased transaction costs, and cause the Fund to make greater taxable distributions to shareholders of the Fund. A Fund may also change its investment objective by, for example, seeking to track an alternative index, or the Fund could liquidate all or a portion of its assets, which may be at unfavorable prices.

Many Eastern European countries, including Russia, continue to move toward market economies at different paces with different characteristics. Most Eastern European securities markets, including the Russian securities market, suffer from thin trading activity, dubious investor protections and often a dearth of reliable corporate information. Information and transaction costs, differential taxes and sometimes political or transfer risk give a comparative advantage to the domestic investor rather than the foreign investor. The Russian government continues to control a large share of economic activity in the region. Political and economic reforms are too recent to establish a definite trend away from centrally planned economics and state-owned industries. Many of Russia's businesses have failed to mobilize the available factors of production because the country's privatization program virtually ensured the predominance of the old management teams that are largely non-market- oriented in their management approach. In addition, there is the risk that the Russian tax system will not be reformed to prevent inconsistent, retroactive, and/or exorbitant taxation, or, in the alternative, the risk that a reformed tax system may result in the inconsistent and unpredictable enforcement of the new tax laws. The Russian government owns shares in corporations in a range of sectors including banking, energy production and distribution, automotive, transportation and telecommunications. Additionally, because Russia produces and exports large volumes of oil and gas, the Russian economy is particularly sensitive to the price of oil and gas on the world market, and a decline in the price of oil and gas could have a significant negative impact on the Russian economy. Political and economic events in Russia may have significant adverse effects on the Russian Ruble and on the value and liquidity of each Fund's investments.

Special Risk Considerations of Investing in Vietnamese Issuers. (VanEck Vectors Vietnam ETF only.) Investments in securities of Vietnamese issuers, including issuers located outside of Vietnam that generate significant revenues from Vietnam, involve risks and special considerations not typically associated with investments in the U.S. securities markets. Such heightened risks include, among others, expropriation and/or nationalization of assets, restrictions on and government intervention in international trade, confiscatory taxation, political instability, including authoritarian and/or military involvement in governmental decision making, armed conflict, the impact on the economy as a result of civil war, and social instability as a result of religious, ethnic and/or socioeconomic unrest. Vietnam is dependent on trading relationships with certain key trading partners, including the United States, China and Japan, and as a result may be adversely affected if demand for Vietnam's exports in those nations decline. Vietnam may be heavily dependent upon international trade and, consequently, Vietnam may be negatively affected by trade barriers, exchange controls, managed adjustments in relative currency values and other protectionist measures imposed or negotiated by the countries with which it trades. The economy may also be adversely affected by economic conditions in the countries with which it trades. Vietnam is also subject to certain environmental risks, including typhoons and floods, as well as rapid environmental degradation due to industrialization and lack of regulation, which may negatively impact the value of investments in Vietnam.

The securities markets in Vietnam are underdeveloped and are often considered to be less correlated to global economic cycles than those markets located in more developed countries. As a result, securities markets in Vietnam are subject to greater risks associated with market volatility, lower market capitalization, lower trading volume, illiquidity, greater price fluctuations, uncertainty regarding the existence of trading markets, governmental control, heavy regulation of labor and industry and inflation. Vietnam has experienced, and may in the future experience, a high inflation rate, which is at least partially a result of the country's large trade deficit. Due to governmental focus on economic growth at the expense of currency stability, the inflation rate may continue at a high level and economic stability could be threatened. Moreover, trading on securities markets may be suspended altogether. The Vietnamese economy also suffers from excessive intervention by the Communist government. Many companies listed on the

ADDITIONAL INFORMATION ABOUT THE FUNDS' INVESTMENT STRATEGIES AND RISKS (continued)

exchanges are still partly state-owned and have a degree of state influence in their operations. State owned and operated companies tend to be less efficient than privately owned companies, due to lack of market competition.

Regulations in Vietnam may require the Fund to execute trades of securities of Vietnamese companies through a single broker. As a result, the Adviser will have less flexibility to choose among brokers on behalf of the Fund than is typically the case for investment managers. In addition, because the process of purchasing securities in Vietnam requires that payment to the local broker occur prior to receipt of securities, failure of the broker to deliver the securities will adversely affect the Fund.

The government in Vietnam may restrict or control to varying degrees the ability of foreign investors to invest in securities of issuers located or operating in Vietnam. These restrictions and/or controls may at times limit or prevent foreign investment in securities of issuers located or operating in Vietnam. Moreover, Vietnam may require governmental approval or special licenses prior to investments by foreign investors and may also require governmental approval in connection with the repatriation of capital by foreign investors. The Vietnamese government may limit the amount of investments by foreign investors in a particular industry and/or issuer and may limit such foreign investment to a certain class of securities of an issuer that may have less advantageous rights than the classes available for purchase by domiciliaries of Vietnam and/or impose additional taxes on foreign investors. In addition, there is the risk that if Vietnam's balance of payments declines, Vietnam may impose temporary restrictions on foreign capital remittances. Additionally, investments in Vietnam may require the Fund to adopt special procedures, seek local government approvals or take other actions, each of which may involve additional costs to the Fund. These factors, among others, make investing in issuers located or operating in Vietnam significantly riskier than investing in issuers located or operating in more developed countries, and any one of them could cause a decline in the value of the Fund's Shares.

Special Risk Considerations of Investing in European Issuers. (VanEck Vectors Russia ETF and VanEck Vectors Russia Small-Cap ETF only.) Investments in securities of European issuers involve risks and special considerations not typically associated with investments in the U.S. securities markets. The EMU of the EU requires member countries to comply with restrictions on inflation rates, deficits, interest rates, debt levels and fiscal and monetary controls, each of which may significantly affect every country in Europe. Decreasing imports or exports, changes in governmental or EU regulations on trade, changes in the exchange rate of the euro, the default or threat of default by an EU member country on its sovereign debt, and/or an economic recession in an EU member country may have a significant adverse effect on the economies of EU member countries and on major trading partners outside Europe. The European financial markets have previously experienced, and may continue to experience, volatility and have been adversely affected, and may in the future be affected, by concerns about economic downturns, credit rating downgrades, rising government debt levels and possible default on or restructuring of government debt in several European countries. These events have adversely affected, and may in the future affect, the value and exchange rate of the euro and may continue to significantly affect the economies of every country in Europe, including EU member countries that do not use the euro and non-EU member countries. In a referendum held on June 23, 2016, voters in the UK voted to leave the EU, creating economic and political uncertainty in its wake. On January 31, 2020, the UK officially withdrew from the EU. A transition phase has commenced and is scheduled to conclude on December 31, 2020. During the transition phase, the UK effectively remains in the EU from an economic perspective but no longer has any political representation in the EU parliament. Significant uncertainty exists regarding the effects such withdrawal will have on the euro, European economies and the global markets.

Responses to the financial problems by European governments, central banks and others, including austerity measures and reforms, may not work, may result in social unrest and may limit future growth and economic recovery or have other unintended consequences. Further defaults or restructurings by governments and other entities of their debt could have additional adverse effects on economies, financial markets and asset valuations around the world. In addition, one or more countries may abandon the euro and/or withdraw from the EU. The impact of these actions, especially if they occur in a disorderly fashion, is not clear but could be significant and far-reaching.

Risk of Investing in Foreign Securities. Investments in the securities of foreign issuers involve risks beyond those associated with investments in U.S. securities. These additional risks include greater market volatility, the availability of less reliable financial information, higher transactional and custody costs, taxation by foreign governments, decreased market liquidity and political instability. Because certain foreign securities markets may be limited in size, the activity of large traders may have an undue influence on the prices of securities that trade in such markets. Certain foreign markets that have historically been considered relatively stable may become volatile in response to changed conditions or new developments. Increased interconnectivity of world economies and financial markets increases the possibility that adverse developments and conditions in one country or region will affect the stability of economies and financial markets in other countries or regions. Each Fund invests in securities of issuers located in countries whose economies are heavily dependent upon trading with key partners. Any reduction in this trading may have an adverse impact on a Fund's investments. Because each Fund may invest in securities denominated in foreign currencies and some of the income received by each Fund may be in foreign currencies, changes in currency exchange rates may negatively impact each Fund's return. The risks of investing in emerging and frontier market countries are greater than risks associated with investments in foreign developed countries.

Foreign issuers are often subject to less stringent requirements regarding accounting, auditing, financial reporting and record keeping than are U.S. issuers, and therefore, not all material information may be available or reliable. Securities exchanges or foreign governments may adopt rules or regulations that may negatively impact a Fund's ability to invest in foreign securities or

may prevent the Fund from repatriating its investments. A Fund may also invest in depositary receipts which involve similar risks to those associated with investments in foreign securities. In addition, a Fund may not receive shareholder communications or be permitted to vote the securities that it holds, as the issuers may be under no legal obligation to distribute shareholder communications.

Certain foreign markets may rely heavily on particular industries or foreign capital and are more vulnerable to diplomatic developments, the imposition of economic sanctions against a particular country or countries, organizations, entities and/or individuals, changes in international trade patterns, trade barriers, and other protectionist or retaliatory measures. The United States and other nations or international organizations may impose economic sanctions or take other actions that may adversely affect issuers of specific countries. Economic sanctions could, among other things, effectively restrict or eliminate a Fund's ability to purchase or sell securities or groups of securities for a substantial period of time, and may make the Fund's investments in such securities harder to value. These sanctions, any future sanctions or other actions, or even the threat of further sanctions or other actions, may negatively affect the value and liquidity of a Fund.

Also, certain issuers located in foreign countries in which a Fund invests may operate in, or have dealings with, countries subject to sanctions and/or embargoes imposed by the U.S. Government and the United Nations and/or countries identified by the U.S. Government as state sponsors of terrorism. As a result, an issuer may sustain damage to its reputation if it is identified as an issuer which operates in, or has dealings with, such countries. A Fund, as an investor in such issuers, will be indirectly subject to those risks

Risk of Investing in Emerging and Frontier Market Issuers. (VanEck Vectors Africa Index ETF, VanEck Vectors Brazil Small-Cap ETF, VanEck Vectors Egypt Index ETF, VanEck Vectors India Growth Leaders ETF, VanEck Vectors Indonesia Index ETF, VanEck Vectors Russia ETF, VanEck Vectors Russia Small-Cap ETF and VanEck Vectors Vietnam ETF only.) Certain Funds invest in securities of emerging market issuers and frontier market issuers. Emerging and frontier market countries include countries in Africa, as well as the following countries: Brazil, Egypt, India, Indonesia, Russia and Vietnam.

Frontier market countries generally have smaller economies and less developed capital markets than traditional emerging markets, and, as a result, the risks of investing in frontier market countries are magnified. Investment in securities of emerging and frontier market issuers involves risks not typically associated with investments in securities of issuers in more developed countries that may negatively affect the value of your investment in a Fund. Such heightened risks may include, among others, expropriation and/ or nationalization of assets, restrictions on and government intervention in international trade, confiscatory taxation, political instability, including authoritarian and/or military involvement in governmental decision making, armed conflict, the impact on the economy as a result of civil war, crime (including drug violence) and social instability as a result of religious, ethnic and/or socioeconomic unrest. Issuers in certain emerging and frontier market countries are subject to less stringent requirements regarding accounting, auditing, financial reporting and record keeping than are issuers in more developed markets, and therefore, all material information may not be available or reliable. Emerging and frontier markets are also more likely to experience problems with the clearing and settling of trades, as well as the holding of securities by local banks, agents and depositories. Low trading volumes and volatile prices in less developed markets may make trades harder to complete and settle, and governments or trade groups may compel local agents to hold securities in designated depositories that may not be subject to independent evaluation. Local agents are held only to the standards of care of their local markets. In general, the less developed a country's securities markets are, the greater the likelihood of custody problems. Additionally, each of the factors described below could have a negative impact on a Fund's performance and increase the volatility of the Fund.

Securities Markets. Securities markets in emerging and frontier market countries are underdeveloped and are often considered to be less correlated to global economic cycles than those markets located in more developed countries. Securities markets in emerging and frontier market countries are subject to greater risks associated with market volatility, lower market capitalization, lower trading volume, illiquidity, inflation, greater price fluctuations, uncertainty regarding the existence of trading markets, governmental control and heavy regulation of labor and industry. These factors, coupled with restrictions on foreign investment and other factors, limit the supply of securities available for investment by a Fund. This will affect the rate at which a Fund is able to invest in emerging and frontier market countries, the purchase and sale prices for such securities and the timing of purchases and sales. Emerging and frontier markets can experience high rates of inflation, deflation and currency devaluation. The prices of certain securities listed on securities markets in emerging and frontier market countries have been subject to sharp fluctuations and sudden declines, and no assurance can be given as to the future performance of listed securities in general. Volatility of prices may be greater than in more developed securities markets. Moreover, securities markets in emerging and frontier market countries may be closed for extended periods of time or trading on securities markets may be suspended altogether due to political or civil unrest. Market volatility may also be heightened by the actions of a small number of investors. Brokerage firms in emerging and frontier market countries may be fewer in number and less established than brokerage firms in more developed markets. Since a Fund may need to effect securities transactions through these brokerage firms, the Fund is subject to the risk that these brokerage firms will not be able to fulfill their obligations to the Fund. This risk is magnified to the extent a Fund effects securities transactions through a single brokerage firm or a small number of brokerage firms. In addition, the infrastructure for the safe custody of securities and for purchasing and selling securities, settling trades, collecting dividends, initiating corporate actions, and following corporate activity is not as well developed in emerging and frontier market countries as is the case in certain more developed markets.

Political and Economic Risk. Certain emerging and frontier market countries have historically been subject to political instability and their prospects are tied to the continuation of economic and political liberalization in the region. Instability may result from factors such as government or military intervention in decision making, terrorism, civil unrest, extremism or hostilities between neighboring countries. Any of these factors, including an outbreak of hostilities could negatively impact a Fund's returns. Extremist groups in certain countries in the Middle East and North Africa region have traditionally held anti-Western views and are opposed to openness to foreign investments. Egypt borders the Gaza Strip and Israel and there are risks of further instability and violence in the region. Limited political and democratic freedoms in emerging and frontier market countries might cause significant social unrest. These factors may have a significant adverse effect on an emerging or frontier market country's economy.

Many emerging and frontier market countries may be heavily dependent upon international trade and, consequently, may continue to be negatively affected by trade barriers, exchange controls, managed adjustments in relative currency values and other protectionist measures imposed or negotiated by the countries with which it trades. They also have been, and may continue to be, adversely affected by economic conditions in the countries with which they trade.

In addition, commodities (such as oil, gas and minerals) represent a significant percentage of certain emerging markets' exports and these economies are particularly sensitive to fluctuations in commodity prices. Adverse economic events in one country may have a significant adverse effect on other countries of this region. In addition, most emerging market countries have experienced, at one time or another, severe and persistent levels of inflation, including, in some cases, hyperinflation. This has, in turn, led to high interest rates, extreme measures by governments to keep inflation in check, and a generally debilitating effect on economic growth. Although inflation in many countries has lessened, there is no guarantee it will remain at lower levels. The political history of certain emerging market countries has been characterized by political uncertainty, intervention by the military in civilian and economic spheres, and political corruption. Such events could reverse favorable trends toward market and economic reform, privatization, and removal of trade barriers, and result in significant disruption in securities markets in the region.

Also, from time to time, certain issuers located in emerging and frontier market countries in which a Fund invests may operate in, or have dealings with, countries subject to sanctions and/or embargoes imposed by the U.S. Government and the United Nations and/or countries identified by the U.S. Government as state sponsors of terrorism. As a result, an issuer may sustain damage to its reputation if it is identified as an issuer which operates in, or has dealings with, such countries. A Fund, as an investor in such issuers, will be indirectly subject to those risks.

The economies of one or more countries in which a Fund may invest may be in various states of transition from a planned economy to a more market oriented economy. The economies of such countries differ from the economies of most developed countries in many respects, including levels of government involvement, states of development, growth rates, control of foreign exchange and allocation of resources. Economic growth in these economies may be uneven both geographically and among various sectors of their economies and may also be accompanied by periods of high inflation. Political changes, social instability and adverse diplomatic developments in these countries could result in the imposition of additional government restrictions including expropriation of assets, confiscatory taxes or nationalization of some or all of the property held by the underlying issuers of securities included in a Fund's Index. There is no guarantee that the governments of these countries will not revert back to some form of planned or non-market oriented economy, and such governments continue to be active participants in many economic sectors through ownership positions and regulation. The allocation of resources in such countries is subject to a high level of government control. Such countries' governments may strictly regulate the payment of foreign currency denominated obligations and set monetary policy. Through their policies, these governments may provide preferential treatment to particular industries or companies. The policies set by the government of one of these countries could have a substantial effect on that country's economy.

Investment and Repatriation Restrictions. The government in an emerging or frontier market country may restrict or control to varying degrees the ability of foreign investors to invest in securities of issuers located or operating in such emerging and frontier market countries. These restrictions and/or controls may at times limit or prevent foreign investment in securities of issuers located or operating in emerging and frontier market countries and may inhibit a Fund's ability to track its Index. In addition, a Fund may not be able to buy or sell securities or receive full value for such securities. Moreover, certain emerging and frontier market countries may require governmental approval or special licenses prior to investments by foreign investors and may limit the amount of investments by foreign investors in a particular industry and/or issuer; may limit such foreign investment to a certain class of securities of an issuer that may have less advantageous rights than the classes available for purchase by domiciliaries of such emerging and frontier market countries; and/or may impose additional taxes on foreign investors. A delay in obtaining a required government approval or a license would delay investments in those emerging and frontier market countries, and, as a result, a Fund may not be able to invest in certain securities while approval is pending. The government of certain emerging and frontier market countries may also withdraw or decline to renew a license that enables a Fund to invest in such country. These factors make investing in issuers located or operating in emerging and frontier market countries significantly riskier than investing in issuers located or operating in more developed countries, and any one of them could cause a decline in the value of a Fund's Shares.

Additionally, investments in issuers located in certain emerging and frontier market countries may be subject to a greater degree of risk associated with governmental approval in connection with the repatriation of investment income, capital or the proceeds of sales of securities by foreign investors. Moreover, there is the risk that if the balance of payments in an emerging or frontier market country declines, the government of such country may impose temporary restrictions on foreign capital remittances. Consequently, a Fund could be adversely affected by delays in, or a refusal to grant, required governmental approval for repatriation of capital, as well as by the application to the Fund of any restrictions on investments. Furthermore, investments in emerging and frontier market countries may require a Fund to adopt special procedures, seek local government approvals or take other actions, each of which may involve additional costs to the Fund.

Available Disclosure About Emerging and Frontier Market Issuers. Issuers located or operating in emerging and frontier market countries are not subject to the same rules and regulations as issuers located or operating in more developed countries. Therefore, there may be less financial and other information publicly available with regard to issuers located or operating in emerging and frontier market countries and such issuers are not subject to the uniform accounting, auditing and financial reporting standards applicable to issuers located or operating in more developed countries.

Foreign Currency Considerations. A Fund's assets that are invested in equity securities of issuers in emerging and frontier market countries will generally be denominated in foreign currencies, and the income received by a Fund from these investments will be principally in foreign currencies. The value of an emerging or frontier market country's currency may be subject to a high degree of fluctuation. This fluctuation may be due to changes in interest rates, the effects of monetary policies issued by the United States, foreign governments, central banks or supranational entities, the imposition of currency controls or other national or global political or economic developments. The economies of certain emerging and frontier market countries can be significantly affected by currency devaluations. Certain emerging and frontier market countries may also have managed currencies which are maintained at artificial levels relative to the U.S. dollar rather than at levels determined by the market. This type of system can lead to sudden and large adjustments in the currency which, in turn, can have a disruptive and negative effect on foreign investors.

A Fund's exposure to an emerging or frontier market country's currency and changes in value of such foreign currencies versus the U.S. dollar may reduce a Fund's investment performance and the value of your investment in the Fund. Meanwhile, a Fund will compute and expects to distribute its income in U.S. dollars, and the computation of income will be made on the date that the income is earned by a Fund at the foreign exchange rate in effect on that date. Therefore, if the value of the respective emerging or frontier market country's currency falls relative to the U.S. dollar between the earning of the income and the time at which a Fund converts the relevant emerging or frontier market country's currency to U.S. dollars, the Fund may be required to liquidate certain positions in order to make distributions if the Fund has insufficient cash in U.S. dollars to meet distribution requirements under the Internal Revenue Code. The liquidation of investments, if required, could be at disadvantageous prices or otherwise have an adverse impact on a Fund's performance.

Certain emerging and frontier market countries also restrict the free conversion of their currency into foreign currencies, including the U.S. dollar. There is no significant foreign exchange market for many such currencies and it would, as a result, be difficult for a Fund to engage in foreign currency transactions designed to protect the value of the Fund's interests in securities denominated in such currencies. Furthermore, if permitted, a Fund may incur costs in connection with conversions between U.S. dollars and an emerging or frontier market country's currency. Foreign exchange dealers realize a profit based on the difference between the prices at which they are buying and selling various currencies. Thus, a dealer normally will offer to sell a foreign currency to a Fund at one rate, while offering a lesser rate of exchange should the Fund desire immediately to resell that currency to the dealer. A Fund will conduct its foreign currency exchange transactions either on a spot (.e., cash) basis at the spot rate prevailing in the foreign currency exchange market, or through entering into forward, futures or options contracts to purchase or sell foreign currencies. The VanEck Vectors India Growth Leaders ETF does not expect to hedge its currency risk.

Operational and Settlement Risk. In addition to having less developed securities markets, emerging and frontier market countries have less developed custody and settlement practices than certain developed countries. Rules adopted under the 1940 Act permit a Fund to maintain its foreign securities and cash in the custody of certain eligible non-U.S. banks and securities depositories. Banks in emerging and frontier market countries that are eligible foreign sub-custodians may be recently organized or otherwise lack extensive operating experience. In addition, in certain emerging and frontier market countries there may be legal restrictions or limitations on the ability of a Fund to recover assets held in custody by a foreign sub-custodian in the event of the bankruptcy of the sub-custodian. Because settlement systems in emerging and frontier market countries may be less organized than in other developed markets, there may be a risk that settlement may be delayed and that cash or securities of the Fund may be in jeopardy because of failures of or defects in the systems. Under the laws in many emerging and frontier market countries, a Fund may be required to release local shares before receiving cash payment or may be required to make cash payment prior to receiving local shares, creating a risk that the Fund may surrender cash or securities without ever receiving securities or cash from the other party. Settlement systems in emerging and frontier market countries also have a higher risk of failed trades and back to back settlements may not be possible.

A Fund may not be able to convert a foreign currency to U.S. dollars in time for the settlement of redemption requests. In the event of a redemption request from an AP, a Fund will be required to deliver U.S. dollars to the AP on the settlement date. In the event that a Fund is not able to convert the foreign currency to U.S. dollars in time for settlement, which may occur as a result of the delays described above, the Fund may be required to liquidate certain investments and/or borrow money in order to fund such redemption. The liquidation of investments, if required, could be at disadvantageous prices or otherwise have an adverse impact on the Fund's performance (e.g., by causing the Fund to overweight foreign currency denominated holdings and underweight other holdings which were sold to fund redemptions). In addition, a Fund will incur interest expense on any borrowings and the borrowings will cause the Fund to be leveraged, which may magnify gains and losses on its investments.

In certain frontier and emerging market countries, the marketability of quoted shares may be limited due to the restricted opening hours of stock exchanges, and a narrow range of investors and a relatively high proportion of market value may be concentrated in the hands of a relatively small number of shareholders. In addition, because certain frontier and emerging market countries' stock exchanges on which a Fund's portfolio securities may trade are open when the Exchange is closed, the Fund may be subject to heightened risk associated with market movements. Trading volume may be lower on certain frontier and emerging market countries' stock exchanges than on more developed securities markets and equities may be generally less liquid. The infrastructure for clearing, settlement and registration on the primary and secondary markets of certain frontier and emerging market countries are less developed than in certain other markets and under certain circumstances this may result in a Fund experiencing delays in settling and/or registering transactions in the markets in which it invests, particularly if the growth of foreign and domestic investment in certain frontier and emerging market countries places an undue burden on such investment infrastructure. Such delays could affect the speed with which a Fund can transmit redemption proceeds and may inhibit the initiation and realization of investment opportunities at optimum times.

Certain issuers in emerging and frontier market countries may utilize share blocking schemes. Share blocking refers to a practice, in certain foreign markets, where voting rights related to an issuer's securities are predicated on these securities being blocked from trading at the custodian or sub-custodian level for a period of time around a shareholder meeting. These restrictions have the effect of barring the purchase and sale of certain voting securities within a specified number of days before and, in certain instances, after a shareholder meeting where a vote of shareholders will be taken. Share blocking may prevent the Fund from buying or selling securities for a period of time. During the time that shares are blocked, trades in such securities will not settle. The blocking period can last up to several weeks. The process for having a blocking restriction lifted can be quite onerous with the particular requirements varying widely by country. In addition, in certain countries, the block cannot be removed. As a result of the ramifications of voting ballots in markets that allow share blocking, the Adviser, on behalf of the Fund, reserves the right to abstain from voting proxies in those markets.

Corporate and Securities Laws. Securities laws in emerging and frontier market countries are relatively new and unsettled and, consequently, there is a risk of rapid and unpredictable change in laws regarding foreign investment, securities regulation, title to securities and shareholder rights. Accordingly, foreign investors may be adversely affected by new or amended laws and regulations. In addition, the systems of corporate governance to which emerging and frontier market issuers are subject may be less advanced than those systems to which issuers located in more developed countries are subject, and therefore, shareholders of issuers located in emerging and frontier market countries may not receive many of the protections available to shareholders of issuers located in more developed countries. In circumstances where adequate laws and shareholder rights exist, it may not be possible to obtain swift and equitable enforcement of the law. In addition, the enforcement of systems of taxation at federal, regional and local levels in emerging and frontier market countries may be inconsistent and subject to sudden change.

Foreign Currency Risk. Because a Fund's assets that are invested in equity securities of issuers in emerging market countries may be denominated in foreign currencies, the proceeds received by the Fund from these investments will generally be in foreign currencies. A Fund's exposure to foreign currencies and changes in the value of foreign currencies versus the U.S. dollar may result in reduced returns for the Fund. Moreover, a Fund may incur costs in connection with conversions between U.S. dollars and foreign currencies. Several factors may affect the price of euros and the British pound sterling, including the debt level and trade deficit of the EMU and the UK, inflation and interest rates of the EMU and the UK and investors' expectations concerning inflation and interest rates and global or regional political, economic or financial events and situations. The European financial markets have recently experienced volatility and adverse trends due to economic downturns or concerns about rising government debt levels of certain European countries, each of which may require external assistance to meet its obligations and run the risk of default on its debt, possible bail-out by the rest of the EU or debt restructuring. Assistance given to an EU member state may be dependent on a country's implementation of reforms, including austerity measures, in order to curb the risk of default on its debt, and a failure to implement these reforms or increase revenues could result in a deep economic downturn. These events have adversely affected the exchange rate of the euro and may adversely affect the Fund and its investments. The UK's recent vote to leave the EU has impacted, and may further impact, the value of the euro and the British pound sterling, and has caused volatility and uncertainty in European and global markets. In addition, one or more countries may abandon the euro and the impact of these actions, especially if conducted in a disorderly manner, may have significant and far-reaching consequences on the euro. The value of certain emerging market country's currency may be subject to a high degree of fluctuation. This fluctuation may be due to changes in interest rates, investors' expectations concerning inflation and interest rates, the emerging market country's debt levels and trade deficit, the effects of monetary policies issued by the United States, foreign governments, central banks or supranational entities, the imposition of currency controls or other national or global political or economic developments. For example, certain emerging market countries have experienced economic challenges and liquidity issues with respect to their currency. The economies of certain emerging market countries can be significantly affected by currency devaluations. Certain emerging market countries may also have managed currencies which are maintained at artificial levels relative to the U.S. dollar rather than at levels determined by the market. This type of system could lead to sudden and large adjustments in the currency, which in turn, may have a negative effect on a Fund and its investments.

Risk of Investing in Depositary Receipts. A Fund may invest in depositary receipts which involve similar risks to those associated with investments in foreign securities. Depositary receipts are receipts listed on U.S. or foreign exchanges issued by banks or trust companies that entitle the holder to all dividends and capital gains that are paid out on the underlying foreign shares. The issuers of certain depositary receipts are under no obligation to distribute shareholder communications to the holders of such receipts, or to pass through to them any voting rights with respect to the deposited securities. Investments in depositary receipts may be less liquid than the underlying shares in their primary trading market and, if not included in a Fund's Index, may negatively affect the Fund's ability to replicate the performance of its Index. In addition, investments in depositary receipts that are not included in the Index may lead to tracking error.

Risk of Investing in the Basic Materials Sector. (VanEck Vectors Africa Index ETF, VanEck Vectors Brazil Small-Cap ETF, VanEck Vectors Egypt Index ETF, VanEck Vectors Indonesia Index ETF, VanEck Vectors Russia ETF and VanEck Vectors Russia Small-Cap ETF only.) A Fund will be sensitive to, and its performance may depend to a greater extent on, the overall condition of the basic materials sector. Companies engaged in the production and distribution of basic materials may be adversely affected by changes in world events, political and economic conditions, energy conservation, environmental policies, commodity price volatility, changes in exchange rates, imposition of import controls, increased competition, depletion of resources and labor relations.

Risk of Investing in the Communication Services Sector. (VanEck Vectors Africa Index ETF, VanEck Vectors Russia ETF and VanEck Vectors Russia Small-Cap ETF only.) A Fund will be sensitive to, and its performance may depend to a greater extent on, the overall condition of the communication services sector. Companies in the communication services sector may be affected by industry competition, substantial capital requirements, government regulations and obsolescence of communications products and services due to technological advancement.

Risk of Investing in the Consumer Discretionary Sector. (VanEck Vectors Africa Index ETF, VanEck Vectors Brazil Small-Cap ETF, and VanEck Vectors Indonesia Index ETF only.) A Fund will be sensitive to, and its performance may depend to a greater extent on, the overall condition of the consumer discretionary sector. Companies in the consumer discretionary sector are subject to fluctuations in supply and demand. These companies may also be adversely affected by changes in consumer spending as a result of world events, political and economic conditions, commodity price volatility, changes in exchange rates, imposition of import controls, increased competition, depletion of resources and labor relations.

Risk of Investing in the Consumer Staples Sector. (VanEck Vectors Egypt Index ETF, VanEck Vectors India Growth Leaders ETF, VanEck Vectors Indonesia Index ETF and VanEck Vectors Vietnam ETF only.) A Fund will be sensitive to, and its performance may depend to a greater extent on, the overall condition of the consumer staples sector. Companies in the consumer staples sector may be adversely affected by changes in the worldwide economy, consumer spending, competition, demographics and consumer preferences, exploration and production spending. Companies in this sector are also affected by changes in government regulation, world events and economic conditions.

Risk of Investing in the Energy Sector. (VanEck Vectors Russia ETF only.) The Fund will be sensitive to, and its performance may depend to a greater extent on, the overall condition of the energy sector. Companies operating in the energy sector are subject to risks including, but not limited to, economic growth, worldwide demand, political instability in the regions that the companies operate, government regulation stipulating rates charged by utilities, interest rate sensitivity, oil price volatility, the cost of providing the specific utility services and other factors that they cannot control.

The energy sector is cyclical and is highly dependent on commodity prices; prices and supplies of energy may fluctuate significantly over short and long periods of time due to, among other things, national and international political changes, Organization of Petroleum Exporting Countries ("OPEC") policies, changes in relationships among OPEC members and between OPEC and oil-importing nations, the regulatory environment, taxation policies, and the economy of the key energy-consuming countries. Commodity prices have recently been subject to increased volatility and declines, which may negatively affect companies in which the Fund invests.

Companies in the energy sector may be adversely affected by terrorism, natural disasters or other catastrophes. Companies in the energy sector are at risk of civil liability from accidents resulting in injury, loss of life or property, pollution or other environmental damage claims and risk of loss from terrorism and natural disasters. Disruptions in the oil industry or shifts in fuel consumption may significantly impact companies in this sector. Significant oil and gas deposits are located in emerging markets countries where corruption and security may raise significant risks, in addition to the other risks of investing in emerging markets.

ADDITIONAL INFORMATION ABOUT THE FUNDS' INVESTMENT STRATEGIES AND RISKS (continued)

Companies in the energy sector may also be adversely affected by changes in exchange rates, tax treatment, government regulation and intervention, negative perception, efforts at energy conservation and world events in the regions in which the companies operate (e.g., expropriation, nationalization, confiscation of assets and property or the imposition of restrictions on foreign investments and repatriation of capital, military coups, social unrest, violence or labor unrest). Because a significant portion of revenues of companies in this sector is derived from a relatively small number of customers that are largely composed of governmental entities and utilities, governmental budget constraints may have a significant impact on the stock prices of companies in this sector. The energy sector is highly regulated. Entities operating in the energy sector are subject to significant regulation of nearly every aspect of their operations by federal, state and local governmental agencies. Such regulation can change rapidly or over time in both scope and intensity. Stricter laws, regulations or enforcement policies could be enacted in the future which would likely increase compliance costs and may materially adversely affect the financial performance of companies in the energy sector.

A downturn in the energy sector of the economy, adverse political, legislative or regulatory developments or other events could have a larger impact on the Fund than on an investment company that does not invest a substantial portion of its assets in the energy sector. At times, the performance of securities of companies in the energy sector may lag the performance of other sectors or the broader market as a whole. The price of oil, natural gas and other fossil fuels may decline and/or experience significant volatility, which could adversely impact companies operating in the energy sector.

Risk of Investing in the Financials Sector. (VanEck Vectors Africa Index ETF, VanEck Vectors Egypt Index ETF, VanEck Vectors India Growth Leaders ETF, VanEck Vectors Indonesia Index ETF, VanEck Vectors Israel ETF, VanEck Vectors Russia ETF, VanEck Vectors Russia Small-Cap ETF and VanEck Vectors Vietnam ETF only.) A Fund will be sensitive to, and its performance may depend to a greater extent on, the overall condition of the financials sector. Companies in the financials sector may be subject to extensive government regulation that affects the scope of their activities, the prices they can charge and the amount of capital they must maintain. The profitability of companies in the financials sector may be adversely affected by increases in interest rates, by loan losses, which usually increase in economic downturns, and by credit downgrades. In addition, the financials sector has undergone, and may continue to undergo, changes, including continuing consolidations, development of new products and structures and changes to its regulatory framework. Furthermore, some companies in the financials sector perceived as benefitting from government intervention in the past may be subject to future government- imposed restrictions on their businesses or face increased government involvement in their operations. Increased government involvement in the financials sector, including measures such as taking ownership positions in financial institutions, could result in a dilution of the Fund's investments in financial institutions.

Risk of Investing in the Health Care Sector. (VanEck Vectors Israel ETF only.) A Fund will be sensitive to, and its performance may depend to a greater extent on, the overall condition of the health care sector. Companies in the health care sector may be affected by extensive government regulation, restrictions on government reimbursement for medical expenses, rising costs of medical products and services, pricing pressure, an increased emphasis on outpatient services, limited number of products, industry innovation, changes in technologies and other market developments. Many health care companies are heavily dependent on patent protection. The expiration of patents may adversely affect the profitability of these companies. Many health care companies are subject to extensive litigation based on product liability and similar claims. Health care companies are subject to competitive forces that may make it difficult to raise prices and, in fact, may result in price discounting. Many new products in the health care sector may be subject to regulatory approvals. The process of obtaining such approvals may be long and costly. Companies in the health care sector may be thinly capitalized and may be susceptible to product obsolescence.

Risk of Investing in the Industrials Sector. (VanEck Vectors Russia Small-Cap ETF and VanEck Vectors Vietnam ETF only.) A Fund will be sensitive to, and its performance may depend to a greater extent on, the overall condition of the industrials sector. Companies in the industrials sector may be adversely affected by changes in government regulation, world events and economic conditions. In addition, companies in the industrials sector may be adversely affected by environmental damages, product liability claims and exchange rates. The stock prices of companies in the industrials sector are affected by supply and demand both for their specific product or service and for industrial sector products in general. The products of manufacturing companies may face product obsolescence due to rapid technological developments and frequent new product introduction. In addition, the industrials sector may also be adversely affected by changes or trends in commodity prices, which may be influenced or characterized by unpredictable factors.

Risk of Investing in the Information Technology Sector. (VanEck Vectors India Growth Leaders ETF, VanEck Vectors Israel ETF and VanEck Vectors Vietnam ETF only.) A Fund will be sensitive to, and its performance may depend to a greater extent on, the overall condition of the information technology sector. Information technology companies face intense competition, both domestically and internationally, which may have an adverse effect on profit margins. Information technology companies may have limited product lines, markets, financial resources or personnel. The products of information technology companies may face product obsolescence due to rapid technological developments and frequent new product introduction, unpredictable changes in growth rates and competition for the services of qualified personnel. Companies in the information technology sector are heavily dependent on patent protection and the expiration of patents may adversely affect the profitability of these companies.

Risk of Investing in the Real Estate Sector. (VanEck Vectors Egypt Index ETF, VanEck Vectors Russia Small-Cap ETF and VanEck Vectors Vietnam ETF only.) A Fund will be sensitive to, and its performance may depend to a greater extent on, the overall condition of the real estate sector. Companies in the real estate sector include companies that invest in real estate, such as REITs and real estate management and development companies. Companies that invest in real estate are subject to the risks of owning real estate directly as well as to risks that relate specifically to the way that such companies operate, including management risk (such companies are dependent upon the management skills of a few key individuals and may have limited financial resources). Adverse economic, business or political developments affecting real estate could have a major effect on the values of the Fund's investments. Investing in real estate is subject to such risks as decreases in real estate values, overbuilding, increased competition and other risks related to local or general economic conditions, increases in operating costs and property taxes, changes in zoning laws, casualty or condemnation losses, possible environmental liabilities, regulatory limitations on rent, possible lack of availability of mortgage financing, market saturation, fluctuations in rental income and the value of underlying properties and extended vacancies of properties. Certain real estate securities have a relatively small market capitalization, which may tend to increase the volatility of the market price of these securities. Real estate securities have limited diversification and are, therefore, subject to risks inherent in operating and financing a limited number of projects. Real estate securities are also subject to heavy cash flow dependency and defaults by borrowers or tenants.

Risk of Investing in the Utilities Sector. (VanEck Vectors Brazil Small-Cap ETF and VanEck Vectors Russia Small-Cap ETF only.) A Fund will be sensitive to, and its performance may depend to a greater extent on, the overall condition of the utilities sector. Issuers in the utilities sector are subject to a variety of factors that may adversely affect their business or operations, including high interest costs in connection with capital construction and improvement programs, difficulty in raising capital in adequate amounts on reasonable terms in periods of high inflation and unsettled capital markets, and the effects of economic slowdowns and surplus capacity. Companies in the utilities sector are subject to extensive regulation, including governmental regulation of rates charged to customers, and may face difficulty in obtaining regulatory approval of new technologies. The effects of a U.S. national energy policy and lengthy delays and greatly increased costs and other problems associated with the design, construction, licensing, regulation and operation of nuclear facilities for electric generation, including, among other considerations, the problems associated with the use of radioactive materials and the disposal of radioactive wastes, may adversely affect companies in the utilities sector. Certain companies in the utilities sector may be inexperienced and may suffer potential losses resulting from a developing deregulatory environment. Technological innovations may render existing plants, equipment or products obsolete. Companies in the utilities sector may face increased competition from other providers of utility services. The potential impact of terrorist activities on companies in the utilities sector and its customers and the impact of natural or man-made disasters may adversely affect the utilities sector. Issuers in the utilities sector also may be subject to regulation by various governmental authorities and may be affected by the imposition of special tariffs and changes in tax laws, regulatory policies and accounting standards.

Risk of Investing in Micro-Capitalization Companies. (VanEck Vectors Israel ETF only.) The Fund may invest in micro-capitalization companies. These companies are subject to substantially greater risks of loss and price fluctuations because their earnings and revenues tend to be less predictable (and some companies may be experiencing significant losses), and their share prices tend to be more volatile and their markets less liquid than companies with larger market capitalizations. Micro-capitalization companies may be newly formed or in the early stages of development, with limited product lines, markets or financial resources and may lack management depth. In addition, there may be less public information available about these companies. The shares of micro-capitalization companies tend to trade less frequently than those of larger, more established companies, which can adversely affect the pricing of these securities and the future ability to sell these securities. Also, it may take a long time before the Fund realizes a gain, if any, on an investment in a micro-capitalization company.

Risk of Investing in Small- and/or Medium-Capitalization Companies. A Fund may invest in small- and/or medium-capitalization companies and, therefore will be subject to certain risks associated with small- and/or medium-capitalization companies. These companies are often subject to less analyst coverage and may be in early and less predictable periods of their corporate existences, with little or no record of profitability. In addition, these companies often have greater price volatility, lower trading volume and less liquidity than larger more established companies. These companies tend to have smaller revenues, narrower product lines, less management depth and experience, smaller shares of their product or service markets, fewer financial resources and less competitive strength than large-capitalization companies. Returns on investments in securities of small- and/or medium-capitalization companies could trail the returns on investments in securities of larger companies.

Risk of Cash Transactions. Unlike other ETFs, VanEck Vectors Africa Index ETF, VanEck Vectors Brazil Small-Cap ETF, VanEck Vectors Egypt Index ETF, VanEck Vectors India Growth Leaders ETF and VanEck Vectors Vietnam ETF effect their creations and redemptions at least partially for in-kind securities and partially for cash, rather than wholly for in-kind securities. Because these Funds currently intend to effect a portion of redemptions for cash, rather than in-kind distributions, they may be required to sell portfolio securities in order to obtain the cash needed to distribute redemption proceeds, which involves transaction costs that the Funds may not have incurred had they effected redemptions entirely in kind. These costs may include brokerage costs and/or taxable gains or losses, which may be imposed on the Funds and decrease the Fund's NAV to the extent such costs are not offset by a transaction fee payable by an AP. If a Fund recognizes gain on these sales, this generally will cause the Fund to recognize gain it might not otherwise have recognized if it were to distribute portfolio securities in-kind, or to recognize such gain sooner than

would otherwise be required. As a result, an investment in such Fund may be less tax-efficient than an investment in a more conventional ETF. Other ETFs generally are able to make in-kind redemptions and avoid realizing gains in connection with transactions designed to raise cash to meet redemption requests. The Funds generally intend to distribute these gains to shareholders to avoid being taxed on this gain at the Fund level and otherwise comply with the special tax rules that apply to it. This strategy may cause shareholders to be subject to tax on gains they would not otherwise be subject to, or at an earlier date than, if they had made an investment in a different ETF. Additionally, transactions may have to be carried out over several days if the securities market is relatively illiquid and may involve considerable transaction fees and taxes.

Equity Securities Risk. The value of the equity securities held by each Fund may fall due to general market and economic conditions, perceptions regarding the markets in which the issuers of securities held by a Fund participate, or factors relating to specific issuers in which a Fund invests. For example, an adverse event, such as an unfavorable earnings report, may result in a decline in the value of equity securities of an issuer held by a Fund; the price of the equity securities of an issuer may be particularly sensitive to general movements in the securities markets; or a drop in the securities markets may depress the price of most or all of the equities securities held by a Fund. In addition, the equity securities of an issuer in a Fund's portfolio may decline in price if the issuer fails to make anticipated dividend payments. Equity securities are subordinated to preferred securities and debt in a company's capital structure with respect to priority in right to a share of corporate income, and therefore will be subject to greater dividend risk than preferred securities or debt instruments. In addition, while broad market measures of equity securities have historically generated higher average returns than fixed income securities, equity securities have generally also experienced significantly more volatility in those returns, although under certain market conditions fixed income securities may have comparable or greater price volatility.

A change in the financial condition, market perception or the credit rating of an issuer of securities included in a Fund's Index may cause the value of its securities to decline.

Risk of Investing in Other Funds. Each Fund may invest in shares of other funds, including ETFs. As a result, a Fund will indirectly be exposed to the risks of an investment in the underlying funds. Shares of other funds have many of the same risks as direct investments in common stocks or bonds. In addition, the market value of such funds' shares is expected to rise and fall as the value of the underlying index or securities rise and fall. If the shares of such funds are traded on a secondary market, the market value of such funds' shares may differ from the NAV of the particular fund. As a shareholder in a fund, each Fund will also bear its ratable share of the underlying fund's expenses. At the same time, each Fund will continue to pay its own investment management fees and other expenses. The expenses of such underlying funds will not, however, be counted towards a Fund's expense cap.

Market Risk. The prices of the securities in the Funds are subject to the risks associated with investing in the securities market, including general economic conditions, sudden and unpredictable drops in value, exchange trading suspensions and closures and public health risks. These risks may be magnified if certain social, political, economic and other conditions and events (such as natural disasters, epidemics and pandemics, terrorism, conflicts and social unrest) adversely interrupt the global economy; in these and other circumstances, such events or developments might affect companies world-wide. Overall securities values could decline generally or could underperform other investments. An investment in the Funds may lose money.

Operational Risk. Each Fund is exposed to operational risk arising from a number of factors, including but not limited to, human error, processing and communication errors, errors of the Fund's service providers, counterparties or other third- parties, failed or inadequate processes and technology or system failures.

Index Tracking Risk. Each Fund's return may not match the return of its Index for a number of reasons. For example, a Fund incurs a number of operating expenses, including taxes, not applicable to its Index and incurs costs associated with buying and selling securities, especially when rebalancing the Fund's securities holdings to reflect changes in the composition of its Index, or raising cash to meet redemptions or deploying cash in connection with newly created Creation Units (if the Fund effects creations and redemptions for cash), which are not factored into the return of its Index. Transaction costs, including brokerage costs, will decrease a Fund's NAV to the extent not offset by the transaction fee payable by an AP. Market disruptions and regulatory restrictions could have an adverse effect on a Fund's ability to adjust its exposure to the required levels in order to track its Index. There is no assurance that the Index Providers (defined herein) or any agents that may act on their behalf will compile each Fund's Index accurately, or that each Index will be determined, composed or calculated accurately. Errors in respect of the quality, accuracy and completeness of the data used to compile an Index may occur from time to time and may not be identified and corrected by the Index Providers for a period of time or at all, particularly where the indices are less commonly used as benchmarks by funds or managers. Therefore, gains, losses or costs associated with errors of the Index Providers or their agents will generally be borne by the applicable Fund and its shareholders. For example, during a period where a Fund's Index contains incorrect constituents, the Fund would have market exposure to such constituents and would be underexposed to an Index's other constituents. Such errors may negatively or positively impact a Fund and its shareholders. Any gains due to the Index Provider's or others' errors will be kept by the applicable Fund and its shareholders and any losses resulting from an Index Providers' or others' errors will be borne by the applicable Fund and its shareholders. When a Fund's Index is rebalanced and the Fund in turn rebalances its portfolio to attempt to increase the correlation between the Fund's portfolio and its respective Index, any transaction costs and market exposure arising from such portfolio rebalancing will be borne directly by the applicable Fund

and its shareholders. A Fund may not be fully invested at times, either as a result of cash flows into the Fund (if the Fund effects creations and redemptions for cash) or reserves of cash held by the Fund to pay expenses or meet redemptions. Apart from scheduled rebalances, the Index Providers or their agents may carry out additional ad hoc rebalances to a Fund's Index. Therefore, errors and additional ad hoc rebalances carried out by the Index Providers or their agents to a respective Index may increase the costs to and the tracking error risk of the Funds. In addition, a Fund may not invest in certain securities and/or other assets included in its Index, or invest in them in the exact proportions in which they are represented in its Index, due to legal restrictions or limitations imposed by the governments of certain countries, certain Exchange listing standards, a lack of liquidity in markets in which such securities trade, potential adverse tax consequences or other regulatory reasons (such as diversification requirements). A lack of liquidity may be due to various events, including markets events, economic conditions or investor perceptions. Illiquid securities may be difficult to value and their value may be lower than market price of comparable liquid securities, which would negatively affect a Fund's performance. Moreover, a Fund may be delayed in purchasing or selling securities included in its Index. Any issues a Fund encounters with regard to currency convertibility (including the cost of borrowing funds, if any) and repatriation may also increase the index tracking risk. When markets are volatile, the ability to sell securities at fair value prices may be adversely impacted and may result in additional trading costs and/or increase the index tracking risk. Certain Funds may also need to rely on borrowings to meet redemptions, which may lead to increased expenses. For tax efficiency purposes, a Fund may sell certain securities, and such sale may cause the Fund to realize a loss and deviate from the performance of its Index. Certain Funds may accept cash in connection with a purchase of Creation Units or effect their redemptions in cash rather than in-kind and, as a result, a Fund's ability to match the return of its respective Index will be affected.

Pursuant to the methodology of the Index Provider used to calculate and maintain the India Index, when a security in the India Index reaches its limitation on foreign ownership, it may not be removed from the India Index that day. The VanEck Vectors India Growth Leaders ETF, however, may be forced to sell securities at inopportune times or for prices other than at current market values or may elect not to sell such securities on the day that they are removed from the India Index, due to market conditions or otherwise. Due to these factors, the variation between the VanEck Vectors India Growth Leaders ETF's annual return and the return of the India Index may increase.

In addition, with respect to VanEck Vectors Vietnam ETF, pursuant to the methodology of the Index Provider used to calculate and maintain the Vietnam Index, a company may be removed from the Vietnam Index at a quarterly rebalancing as a result of reaching its limitation on foreign ownership. Consequently, VanEck Vectors Vietnam ETF may be forced to sell securities at inopportune times or for prices other than at current market values or may elect not to sell such securities on the day that they are removed from the Vietnam Index, due to market conditions or otherwise. Due to these factors, the variation between the VanEck Vector Vietnam ETF's annual return and the return of the Vietnam Index may increase.

Each Fund may fair value certain of the foreign securities and/or underlying currencies or other assets it holds, except those securities primarily traded on exchanges that close at the same time the Fund calculates its NAV. To the extent a Fund calculates its NAV based on fair value prices and the value of its Index is based on securities' closing prices on local foreign markets (i.e., the value of its Index is not based on fair value prices) or if a Fund otherwise calculates its NAV based on prices that differ from those used in calculating its Index, the Fund's ability to track its Index may be adversely affected. The need to comply with the tax diversification and other requirements of the Internal Revenue Code may also impact a Fund's ability to replicate the performance of its Index. In addition, if a Fund utilizes depositary receipts and other derivative instruments that are not included in its Index, its return may not correlate as well with the returns of its Index as would be the case if the Fund purchased all the securities in its Index directly. Actions taken in response to proposed corporate actions may result in increased tracking error. In light of the factors discussed above, a Fund's return may deviate significantly from the return of its Index.

With respect to VanEck Vectors Russia ETF and VanEck Vectors Russia Small-Cap ETF only, in the event economic sanctions are imposed by the United States against certain Russian companies, VanEck Vectors Russia ETF and VanEck Vectors Russia Small-Cap ETF may not be able to fully replicate the Russia Index and the Russia Small-Cap Index by investing in the relevant securities, which may lead to increased tracking error.

In light of the above factors, VanEck Vectors Africa Index ETF's and VanEck Vectors Egypt Index ETF's returns may deviate significantly from the return of the Africa Index and the Egypt Index.

Index tracking risk may be heightened during times of increased market volatility or other unusual market conditions. Changes to the composition of a Fund's Index in connection with a rebalancing or reconstitution of the Index may cause the Fund to experience increased volatility, during which time the Fund's index tracking risk may be heightened.

Authorized Participant Concentration Risk. A Fund may have a limited number of financial institutions that act as APs, none of which are obligated to engage in creation and/or redemption transactions. To the extent that those APs exit the business, or are unable to or choose not to process creation and/or redemption orders, and no other AP is able to step forward to create and redeem, there may be a significantly diminished trading market for Shares or Shares may trade like closed-end funds at a discount (or premium) to NAV and possibly face trading halts and/or de-listing. The AP concentration risk may be heightened in scenarios where APs have limited or diminished access to the capital required to post collateral.

No Guarantee of Active Trading Market. While Shares are listed on the Exchange, there can be no assurance that an active trading market for the Shares will be maintained. Further, secondary markets may be subject to irregular trading activity, wide bid/ask spreads and extended trade settlement periods in times of market stress because market makers and APs may step away from making a market in the Shares and in executing creation and redemption orders, which could cause a material deviation in a Fund's market price from its NAV. The Distributor (defined herein), does not maintain a secondary market in the Shares. Investors purchasing and selling shares in the secondary market may not experience investment results consistent with those experienced by those APs creating and redeeming directly with a Fund.

Decisions by market makers or APs to reduce their role or "step away" from these activities in times of market stress could inhibit the effectiveness of the arbitrage process in maintaining the relationship between the underlying value of a Fund's portfolio securities and the Fund's market price. This reduced effectiveness could result in Fund Shares trading at a price which differs materially from NAV and also in greater than normal intraday bid/ask spreads for Fund Shares.

Trading Issues. Trading in Shares on the Exchange may be halted due to market conditions or for reasons that, in the view of the Exchange, make trading in Shares inadvisable. In addition, trading in Shares on the Exchange is subject to trading halts caused by extraordinary market volatility pursuant to the Exchange's "circuit breaker" rules. If a trading halt or unanticipated early close of the Exchange occurs, a shareholder may be unable to purchase or sell shares of a Fund. There can be no assurance that the requirements of the Exchange necessary to maintain the listing of a Fund will continue to be met or will remain unchanged.

Passive Management Risk. Unlike many investment companies, the Funds are not "actively" managed. Therefore, unless a specific security is removed from its Index, a Fund generally would not sell a security because the security's issuer is in financial trouble. If a specific security is removed from a Fund's Index, the Fund may be forced to sell such security at an inopportune time or for prices other than at current market values. An investment in a Fund involves risks similar to those of investing in any fund that invests in equity securities traded on an exchange, such as market fluctuations caused by such factors as economic and political developments, changes in interest rates and perceived trends in security prices. Each Fund's Index may not contain the appropriate or a diversified mix of securities for any particular economic cycle. The timing of changes in the securities of a Fund's portfolio in seeking to replicate its Index could have a negative effect on the Fund. Unlike with an actively managed fund, the Adviser does not use techniques or defensive strategies designed to lessen the effects of market volatility or to reduce the impact of periods of market decline. Additionally, unusual market conditions may cause a Fund's Index provider to postpone a scheduled rebalance or reconstitution, which could cause a Fund's Index to vary from its normal or expected composition. This means that, based on market and economic conditions, a Fund's performance could be lower than funds that may actively shift their portfolio assets to take advantage of market opportunities or to lessen the impact of a market decline or a decline in the value of one or more issuers.

Shareholder Risk. Certain shareholders, including other funds advised by the Adviser, may from time to time own a substantial amount of a Fund's Shares. In addition, a third party investor, the Adviser or an affiliate of the Adviser, an AP, a market maker, or another entity may invest in a Fund and hold its investment for a limited period of time. There can be no assurance that any large shareholder would not redeem its investment. Redemptions by shareholders could have a negative impact on a Fund. In addition, transactions by large shareholders may account for a large percentage of the trading volume on the Exchange, as applicable, and may, therefore, have a material effect on the market price of the Shares.

Fund Shares Trading, Premium/Discount Risk and Liquidity of Fund Shares. Disruptions to creations and redemptions, the existence of market volatility or potential lack of an active trading market for Shares (including through a trading halt), as well as other factors, may result in Shares trading at a significant premium or discount to NAV or to the intraday value of a Fund's holdings. The NAV of the Shares will fluctuate with changes in the market value of a Fund's securities holdings. The market price of Shares will fluctuate, in some cases materially, in accordance with changes in NAV and the intraday value of a Fund's holdings, as well as supply and demand on the Exchange. The Adviser cannot predict whether Shares will trade below, at or above their NAV. Given the fact that Shares can be created and redeemed by APs in Creation Units, the Adviser believes that large discounts or premiums to the NAV of Shares should not be sustained in the long-term. While the creation/redemption feature is designed to make it likely that Shares normally will trade close to the value of a Fund's holdings, market prices are not expected to correlate exactly to the Fund's NAV due to timing reasons, supply and demand imbalances and other factors. The price differences may be due, in large part, to the fact that supply and demand forces at work in the secondary trading market for Shares may be closely related to, but not necessarily identical to, the same forces influencing the prices of the securities of a Fund's portfolio of investments trading individually or in the aggregate at any point in time. If a shareholder purchases Shares at a time when the market price is at a premium to the NAV or sells Shares at a time when the market price is at a discount to the NAV, the shareholder may pay significantly more or receive significantly less than the underlying value of the Shares that were bought or sold or the shareholder may be unable to sell his or her Shares. Any of these factors, discussed above and further below, may lead to the Shares trading at a premium or discount to a Fund's NAV. In addition, because certain of a Fund's underlying securities trade on exchanges that are closed when the Exchange (i.e., the exchange that Shares of the Fund trade on) is open, there are likely to be deviations between the expected value of an underlying security and the closing security's price (i.e., the last quote from its closed foreign market) resulting in premiums or discounts to NAV that may be greater than those experienced by other ETFs. In addition, the securities held by a Fund may be traded in markets that close at a different time than the Exchange. Liquidity in those securities may be reduced after the applicable closing times. Accordingly, during the time when the Exchange is open but

after the applicable market closing, fixing or settlement times, bid/ask spreads and the resulting premium or discount to the Shares' NAV may widen. Additionally, in stressed market conditions, the market for a Fund's Shares may become less liquid in response to deteriorating liquidity in the markets for the Fund's underlying portfolio holdings. There are various methods by which investors can purchase and sell Shares. Investors should consult their financial intermediaries before purchasing or selling Shares of the Funds.

When you buy or sell Shares of a Fund through a broker, you will likely incur a brokerage commission or other charges imposed by brokers. In addition, the market price of Shares, like the price of any exchange-traded security, includes a bid/ask spread charged by the market makers or other participants that trade the particular security. The spread of a Fund's Shares varies over time based on the Fund's trading volume and market liquidity and may increase if the Fund's trading volume, the spread of the Fund's underlying securities, or market liquidity decrease. In times of severe market disruption, including when trading of a Fund's holdings may be halted, the bid/ask spread may increase significantly. This means that Shares may trade at a discount to a Fund's NAV, and the discount is likely to be greatest during significant market volatility.

Issuer-Specific Changes Risk. (VanEck Vectors Egypt Index ETF, VanEck Vectors Russia Small-Cap ETF and VanEck Vectors Vietnam ETF only.) The value of individual securities or particular types of securities in a Fund's portfolio can be more volatile than the market as a whole and can perform differently from the value of the market as a whole, which may have a greater impact if the Fund's portfolio is concentrated in a country, group of countries, region, market, industry, group of industries, sector or asset class. The value of securities of smaller issuers can be more volatile than that of larger issuers. A change in the financial condition, market perception or the credit rating of an issuer of securities included in a Fund's Index may cause the value of its securities to decline.

Non-Diversified Risk. (VanEck Vectors Egypt Index ETF, VanEck Vectors Indonesia Index ETF, VanEck Vectors Israel ETF, VanEck Vectors Russia ETF, VanEck Vectors Russia Small-Cap ETF and VanEck Vectors Vietnam ETF only.) Each Fund is a separate investment portfolio of VanEck Vectors ETF Trust (the "Trust"), which is an open-end investment company registered under the 1940 Act. Each Fund is classified as a "non-diversified" fund under the 1940 Act. As a result, each Fund is subject to the risk that it will be more volatile than a diversified fund because the Fund may invest its assets in a smaller number of issuers or may invest a larger proportion of its assets in a single issuer. Moreover, the gains and losses on a single investment may have a greater impact on a Fund's NAV and may make the Fund more volatile than more diversified funds. Certain Funds may be particularly vulnerable to this risk because their respective Indices are comprised of a limited number of companies.

Non-Diversification Risk. (VanEck Vectors India Growth Leaders ETF only.) The Fund may become classified as non-diversified under the 1940 Act solely as a result of a change in relative market capitalization or index weighting of one or more constituents of its Index. If the Fund becomes non-diversified, it may invest a greater portion of assets in securities of a smaller number of individual issuers than a diversified fund. As a result, changes in the market value of a single investment could cause greater fluctuations in share price than would occur in a more diversified fund.

Concentration Risk. A Fund's assets may be concentrated in a particular sector or sectors or industry or group of industries to the extent that its respective Index concentrates in a particular sector or sectors or industry or group of industries. The securities of many or all of the companies in the same sector or industry may decline in value due to developments adversely affecting such sector or industry. By concentrating its assets in a particular sector or sectors or industry or group of industries, a Fund is subject to the risk that economic, political or other conditions that have a negative effect on those sectors and/or industry or groups of industries may negatively impact a Fund to a greater extent than if the Fund's assets were invested in a wider variety of sectors or industries.

ADDITIONAL NON-PRINCIPAL INVESTMENT STRATEGIES

Each Fund may invest in securities not included in its respective Index, money market instruments, including repurchase agreements or other funds which invest exclusively in money market instruments, convertible securities, structured notes (notes on which the amount of principal repayment and interest payments are based on the movement of one or more specified factors, such as the movement of a particular stock or stock index) and/or certain derivatives, which the Adviser believes will help a Fund track its Index. Depositary receipts not included in an Index may be used by a Fund in seeking performance that corresponds to its Index and in managing cash flows, and may count towards compliance with a Fund's 80% policy. Certain Funds may also utilize participation notes to seek performance that corresponds to its respective Index. Each Fund may also invest, to the extent permitted by the 1940 Act, in other affiliated and unaffiliated funds, such as open- end or closed-end management investment companies, including other ETFs. A Fund will not invest as part of a temporary defensive strategy to protect against potential securities market declines.

BORROWING MONEY

Each Fund may borrow money from a bank up to a limit of one-third of the market value of its assets. Each Fund has entered or intends to enter into a credit facility to borrow money for temporary, emergency or other purposes, including the funding of Shareholder redemption requests, trade settlements and as necessary to distribute to shareholders any income required to maintain such Fund's status as a regulated investment company. To the extent that a Fund borrows money, it may be leveraged; at such times, the Fund will appreciate or depreciate in value more rapidly than its Index. Leverage generally has the effect of increasing the amount of loss or gain a Fund might realize, and may increase volatility in the value of such Fund's investments.

LENDING PORTFOLIO SECURITIES

Each Fund may lend its portfolio securities to brokers, dealers and other financial institutions desiring to borrow securities to complete transactions and for other purposes. In connection with such loans, a Fund receives cash, U.S. government securities and stand-by letters of credit not issued by the Fund's bank lending agent equal to at least 102% of the value of the portfolio securities being loaned. This collateral is marked-to-market on a daily basis. Although a Fund will receive collateral in connection with all loans of its securities holdings, the Fund would be exposed to a risk of loss should a borrower fail to return the borrowed securities (e.g., the Fund would have to buy replacement securities and the loaned securities may have appreciated beyond the value of the collateral held by the Fund) or become insolvent. A Fund may pay fees to the party arranging the loan of securities. In addition, a Fund will bear the risk that it may lose money because the borrower of the loaned securities fails to return the securities in a timely manner or at all. Each Fund could also lose money in the event of a decline in the value of any cash collateral or in the value of investments made with the cash collateral. These events could trigger adverse tax consequences for a Fund. Substitute payments for dividends received by a Fund for securities loaned out by a Fund will not be considered qualified dividend income.

ADDITIONAL NON-PRINCIPAL RISKS

Risk of Investing in Derivatives. Derivatives are financial instruments whose values are based on the value of one or more reference assets or indicators, such as a security, currency, interest rate, or index. A Fund's use of derivatives involves risks different from, and possibly greater than, the risks associated with investing directly in securities and other more traditional investments. Moreover, although the value of a derivative is based on an underlying asset or indicator, a derivative typically does not carry the same rights as would be the case if a Fund invested directly in the underlying securities, currencies or other assets.

Derivatives are subject to a number of risks, such as potential changes in value in response to market developments, or in the case of "over-the-counter" derivatives, as a result of a counterparty's credit quality, and the risk that a derivative transaction may not have the effect the Adviser anticipated. Derivatives also involve the risk of mispricing or improper valuation and the risk that changes in the value of a derivative may not achieve the desired correlation with the underlying asset or indicator. Derivative transactions can create investment leverage and may be highly volatile, and a Fund could lose more than the amount it invests. The use of derivatives may increase the amount and affect the timing and character of taxes payable by shareholders of a Fund.

Many derivative transactions are entered into "over-the-counter" without a central clearinghouse; as a result, the value of such a derivative transaction will depend on, among other factors, the ability and the willingness of a Fund's counterparty to perform its obligations under the transaction. If a counterparty were to default on its obligations, a Fund's contractual remedies against such counterparty may be subject to bankruptcy and insolvency laws, which could affect the Fund's rights as a creditor (e.g., the Fund may not receive the net amount of payments that it is contractually entitled to receive). A liquid secondary market may not always exist for a Fund's derivative positions at any time, and a Fund may not be able to initiate or liquidate a swap position at an advantageous time or price, which may result in significant losses.

In November 2019, the Securities and Exchange Commission ("SEC") published a proposed rulemaking related to the use of derivatives and certain other transactions by registered investment companies that would, if adopted, for the most part rescind the guidance of the SEC and its staff regarding asset segregation and cover transactions. Instead of complying with current guidance, the fund would need to trade derivatives and other transactions that create future payment or delivery obligations (except reverse repurchase agreements and similar financing transactions) subject to a value-at-risk ("VaR") leverage limit, certain other derivatives risk management program and testing requirements and requirements related to board reporting. These new requirements would apply unless the fund is qualified as a "limited derivatives user," as defined in the SEC's proposal. The fund trading reverse repurchase agreements or similar financing transactions would need to aggregate the amount of indebtedness associated with the reverse repurchase agreements or similar financing transactions with the aggregate amount of any other senior securities representing indebtedness when calculating the fund's asset coverage ratio. Reverse repurchase agreements or similar financing transactions would not be included in the calculation of whether the fund is a limited derivatives user, but for the fund subject to the VaR testing, reverse repurchase agreements and similar financing transactions would be included for purposes of such testing. Any new requirements, if adopted, may increase the cost of the fund's investments and cost of doing business, which could adversely affect investors.

Participation Notes. Participation Notes ("P-Notes") are issued by banks or broker-dealers and are designed to offer a return linked to the performance of a particular underlying equity security or market. P-Notes can have the characteristics or take the form of various instruments, including, but not limited to, certificates or warrants. The holder of a P-Note that is linked to a particular underlying security is entitled to receive any dividends paid in connection with the underlying security. However, the holder of a P-Note generally does not receive voting rights as it would if it directly owned the underlying security.

P-Notes constitute direct, general and unsecured contractual obligations of the banks or broker-dealers that issue them, which therefore subject a Fund to counterparty risk, as discussed below.

Investments in P-Notes involve certain risks in addition to those associated with a direct investment in the underlying foreign securities or foreign securities markets whose return they seek to replicate. For instance, there can be no assurance that the trading price of a P-Note will equal the value of the underlying foreign security or foreign securities market that it seeks to replicate. As the purchaser of a P-Note, a Fund is relying on the creditworthiness of the counterparty issuing the P-Note and has no rights under a P-Note against the issuer of the underlying security. Therefore, if such counterparty were to become insolvent or default

on its obligations, a Fund would lose its investment. The risk that a Fund may lose its investments due to the insolvency of a single counterparty may be amplified to the extent the Fund purchases P-Notes issued by one issuer or a small number of issuers. P-Notes also include transaction costs in addition to those applicable to a direct investment in securities. In addition, a Fund's use of P-Notes may cause the Fund's performance to deviate from the performance of the portion of its Index to which the Fund is gaining exposure through the use of P-Notes.

Due to liquidity and transfer restrictions, the secondary markets on which P-Notes are traded may be less liquid than the markets for other securities, which may lead to the absence of readily available market quotations for securities in a Fund's portfolio and may cause the value of the P-Notes to decline. The ability of a Fund to value its securities may become more difficult and the judgment in the application of fair value procedures may play a greater role in the valuation of a Fund's securities due to reduced availability of reliable objective pricing data. Consequently, while such determinations will be made in good faith, it may nevertheless be more difficult for a Fund to accurately assign a daily value to such securities.

Leverage Risk. To the extent that a Fund borrows money or utilizes certain derivatives, it may be leveraged. Leveraging generally exaggerates the effect on NAV of any increase or decrease in the market value of a Fund's portfolio securities. To manage the risk associated with leveraging, a Fund may segregate liquid assets, or otherwise "cover" its derivatives position in a manner consistent with the 1940 Act and the rules and SEC interpretations thereunder. A Fund may modify its asset segregation policies at any time to comply with any changes in the SEC's positions regarding asset segregation.

TAX ADVANTAGED PRODUCT STRUCTURE

Unlike many conventional mutual funds which are only bought and sold at closing NAVs, the Shares of each Fund have been designed to be tradable in a secondary market on an intra-day basis and to be created and redeemed in-kind, except for VanEck Vectors Africa Index ETF, VanEck Vectors Brazil Small-Cap ETF, VanEck Vectors Egypt Index ETF, VanEck Vectors India Growth Leaders ETF and VanEck Vectors Vietnam ETF, whose Shares are created and redeemed partially or principally for cash, in Creation Units at each day's market close. These in-kind arrangements are designed to mitigate the adverse effects on a Fund's portfolio that could arise from frequent cash purchase and redemption transactions that affect the NAV of the Fund. Moreover, in contrast to conventional mutual funds, where frequent redemptions can have an adverse tax impact on taxable shareholders because of the need to sell portfolio securities which, in turn, may generate taxable gain, the in-kind redemption mechanism of certain Funds, to the extent used, generally is not expected to lead to a tax event for shareholders whose Shares are not being redeemed.

PORTFOLIO HOLDINGS

A description of each Fund's policies and procedures with respect to the disclosure of the Fund's portfolio securities is available in the Funds' SAI.

Board of Trustees. The Board of Trustees of the Trust has responsibility for the general oversight of the management of the Funds, including general supervision of the Adviser and other service providers, but is not involved in the day-to-day management of the Trust. A list of the Trustees and the Trust officers, and their present positions and principal occupations, is provided in the Funds' SAI.

Investment Adviser. Under the terms of an Investment Management Agreement between the Trust and Van Eck Associates Corporation with respect to the Funds (the "Investment Management Agreement"), Van Eck Associates Corporation serves as the adviser to each Fund and, subject to the supervision of the Board of Trustees, is responsible for the day-to-day investment management of the Funds. As of January 31, 2020, the Adviser managed approximately \$54.4 billion in assets. The Adviser has been an investment adviser since 1955 and also acts as adviser or sub-adviser to mutual funds, other ETFs, other pooled investment vehicles and separate accounts. The Adviser's principal business address is 666 Third Avenue, 9th Floor, New York, New York 10017. A discussion regarding the Board of Trustees' approval of the Investment Management Agreement is available in the Trust's semi-annual report for the period ended June 30, 2019.

For the services provided to each Fund under the Investment Management Agreement, each Fund pays the Adviser monthly fees based on a percentage of each Fund's average daily net assets at the annual rate of 0.50%. From time to time, the Adviser may waive all or a portion of its fee. Until at least May 1, 2021, the Adviser has agreed to waive fees and/or pay Fund expenses to the extent necessary to prevent the operating expenses of each Fund (excluding acquired fund fees and expenses, interest expense, depositary receipt fees up to 0.10% and 0.08% of the average daily net assets for VanEck Vectors Russia ETF and VanEck Vectors Russia Small-Cap ETF, respectively, trading expenses, taxes and extraordinary expenses and, with respect to VanEck Vectors India Growth Leaders ETF, expenses of the Subsidiary) from exceeding 0.57% (with respect to VanEck Vectors Indonesia Index ETF), 0.59% (with respect to VanEck Vectors Brazil Small-Cap ETF and VanEck Vectors Israel ETF), 0.62% (with respect to VanEck Vectors Russia Small-Cap ETF), 0.76% (with respect to VanEck Vectors Vietnam ETF), 0.76% (with respect to VanEck Vectors Africa Index ETF), 0.85% (with respect to VanEck Vectors India Growth Leaders ETF) and 0.94% (with respect to VanEck Vectors Egypt Index ETF) of its average daily net assets per year.

Each Fund is responsible for all of its expenses, including the investment advisory fees, costs of transfer agency, custody, legal, audit and other services, interest, taxes, any distribution fees or expenses, offering fees or expenses and extraordinary expenses.

Administrator, Custodian and Transfer Agent. Van Eck Associates Corporation is the administrator for the Funds (the "Administrator"), and State Street and Trust Company ("State Street") is the custodian of the Funds' assets and provides transfer agency and fund accounting services to the Funds. The Administrator is responsible for certain clerical, recordkeeping and/or bookkeeping services which are required to be provided pursuant to the Investment Management Agreement.

Distributor. Van Eck Securities Corporation is the distributor of the Shares (the "Distributor"). The Distributor will not distribute Shares in less than Creation Units, and does not maintain a secondary market in the Shares. The Shares are traded in the secondary market.

PORTFOLIO MANAGERS

The portfolio managers who currently share joint responsibility for the day-to-day management of each Fund's portfolio are Peter H. Liao, CFA, and Guo Hua (Jason) Jin. Mr. Liao has been employed by the Adviser as an analyst since the summer of 2004 and has been a portfolio manager since 2006. Mr. Liao graduated from New York University in 2004 with a Bachelor of Arts in Economics and Mathematics. Mr. Jin has been employed by the Adviser as an analyst since January 2007 and has been a portfolio manager since 2018. Mr. Jin graduated from the State University of New York at Buffalo in 2004 with a Bachelor of Science degree in Business Administration with a concentration in Financial Analysis. Messrs. Liao and Jin also serve as portfolio managers for certain other investment companies and pooled investment vehicles advised by the Adviser. See the Funds' SAI for additional information about the portfolio managers' compensation, other accounts managed by the portfolio managers and their respective ownership of Shares.

DETERMINATION OF NAV

The NAV per Share for each Fund is computed by dividing the value of the net assets of the Fund (.e., the value of its total assets less total liabilities) by the total number of Shares outstanding. Expenses and fees, including the management fee, are accrued daily and taken into account for purposes of determining NAV. The NAV of each Fund is determined each business day as of the close of trading (ordinarily 4:00 p.m., Eastern time) on the New York Stock Exchange.

The values of each Fund's portfolio securities are based on the securities' closing prices on the markets on which the securities trade, when available. Due to the time differences between the United States and certain countries in which certain Funds invest, securities on these exchanges may not trade at times when Shares of the Fund will trade. In the absence of a last reported sales price, or if no sales were reported, and for other assets for which market quotes are not readily available, values may be based on quotes obtained from a quotation reporting system, established market makers or by an outside independent pricing service. Debt instruments with remaining maturities of more than 60 days are valued at the evaluated mean price provided by an outside independent pricing service. If an outside independent pricing service is unable to provide a valuation, the instrument is valued at the mean of the highest bid and the lowest asked quotes obtained from one or more brokers or dealers selected by the Adviser. Prices obtained by an outside independent pricing service may use information provided by market makers or estimates of market values obtained from yield data related to investments or securities with similar characteristics and may use a computerized grid matrix of securities and its evaluations in determining what it believes is the fair value of the portfolio securities. Short-term debt instruments having a maturity of 60 days or less are valued at amortized cost. Any assets or liabilities denominated in currencies other than the U.S. dollar are converted into U.S. dollars at the current market rates on the date of valuation as quoted by one or more sources. If a market quotation for a security or other asset is not readily available or the Adviser believes it does not otherwise accurately reflect the market value of the security or asset at the time a Fund calculates its NAV, the security or asset will be fair valued by the Adviser in accordance with the Trust's valuation policies and procedures approved by the Board of Trustees. Each Fund may also use fair value pricing in a variety of circumstances, including but not limited to, situations when the value of a security in the Fund's portfolio has been materially affected by events occurring after the close of the market on which the security is principally traded (such as a corporate action or other news that may materially affect the price of a security) or trading in a security has been suspended or halted. In addition, each Fund that holds foreign equity securities currently expects that it will fair value certain of the foreign equity securities held by the Fund each day the Fund calculates its NAV, except those securities principally traded on exchanges that close at the same time the Fund calculates its NAV.

Accordingly, a Fund's NAV may reflect certain portfolio securities' fair values rather than their market prices at the time the exchanges on which they principally trade close. Fair value pricing involves subjective judgments and it is possible that a fair value determination for a security or other asset is materially different than the value that could be realized upon the sale of such security or asset. In addition, fair value pricing could result in a difference between the prices used to calculate a Fund's NAV and the prices used by such Fund's Index. This may adversely affect a Fund's ability to track its Index. With respect to securities that are principally traded on foreign exchanges, the value of a Fund's portfolio securities may change on days when you will not be able to purchase or sell your Shares.

INTRADAY VALUE

The trading prices of the Funds' Shares in the secondary market generally differ from the Funds' daily NAV and are affected by market forces such as the supply of and demand for Fund Shares and underlying securities held by each Fund, economic conditions and other factors. Information regarding the intraday value of the Funds' Shares ("IIV") is disseminated every 15 seconds throughout each trading day by the Exchange or by market data vendors or other information providers. The IIV is based on the current market value of the securities and/or cash required to be deposited in exchange for a Creation Unit. The IIV does not necessarily reflect the precise composition of the current portfolio of securities held by each Fund at a particular point in time or the best possible valuation of the current portfolio. Therefore, the IIV should not be viewed as a "real-time" update of the Funds' NAV, which is computed only once a day. The IIV is generally determined by using current market quotations and/or price quotations obtained from broker-dealers and other market intermediaries that may trade in the portfolio securities held by each Fund and valuations based on current market rates. The quotations and/or valuations of certain Fund holdings may not be updated during U.S. trading hours if such holdings do not trade in the United States. Each Fund is not involved in, or responsible for, the calculation or dissemination of the IIV and makes no warranty as to its accuracy.

RULE 144A AND OTHER UNREGISTERED SECURITIES

An AP (i.e., a person eligible to place orders with the Distributor to create or redeem Creation Units of a Fund) that is not a "qualified institutional buyer," as such term is defined under Rule 144A of the Securities Act of 1933, as amended ("Securities Act"), will not be able to receive, as part of a redemption, restricted securities eligible for resale under Rule 144A or other unregistered securities.

BUYING AND SELLING EXCHANGE-TRADED SHARES

The Shares of the Funds are listed on the Exchange. If you buy or sell Shares in the secondary market, you will incur customary brokerage commissions and charges and may pay some or all of the "spread," which is any difference between the bid price and the ask price. The spread varies over time for a Fund's Shares based on a Fund's trading volume and market liquidity, and is generally lower if the Funds have high trading volume and market liquidity, and generally higher if the Funds have little trading volume and market liquidity (which is often the case for funds that are newly launched or small in size). In times of severe market

disruption or low trading volume in a Fund's Shares, this spread can increase significantly. It is anticipated that the Shares will trade in the secondary market at prices that may differ to varying degrees from the NAV of the Shares. During periods of disruptions to creations and redemptions or the existence of extreme market volatility, the market prices of Shares are more likely to differ significantly from the Shares' NAV.

The Depository Trust Company ("DTC") serves as securities depository for the Shares. (The Shares may be held only in book-entry form; stock certificates will not be issued.) DTC, or its nominee, is the record or registered owner of all outstanding Shares. Beneficial ownership of Shares will be shown on the records of DTC or its participants (described below). Beneficial owners of Shares are not entitled to have Shares registered in their names, will not receive or be entitled to receive physical delivery of certificates in definitive form and are not considered the registered holder thereof. Accordingly, to exercise any rights of a holder of Shares, each beneficial owner must rely on the procedures of: (i) DTC; (ii) "DTC Participants,"i.e., securities brokers and dealers, banks, trust companies, clearing corporations and certain other organizations, some of whom (and/or their representatives) own DTC; and (iii) "Indirect Participants,"i.e., brokers, dealers, banks and trust companies that clear through or maintain a custodial relationship with a DTC Participant, either directly or indirectly, through which such beneficial owner holds its interests. The Trust understands that under existing industry practice, in the event the Trust requests any action of holders of Shares, or a beneficial owner desires to take any action that DTC, as the record owner of all outstanding Shares, is entitled to take, DTC would authorize the DTC Participants to take such action and that the DTC Participants would authorize the Indirect Participants and beneficial owners owning through such DTC Participants to take such action and would otherwise act upon the instructions of beneficial owners owning through them. As described above, the Trust recognizes DTC or its nominee as the owner of all Shares for all purposes. For more information, see the section entitled "Book Entry Only System" in the Funds' SAI.

The Exchange is open for trading Monday through Friday and is closed on weekends and the following holidays: New Year's Day, Martin Luther King, Jr. Day, Presidents' Day, Good Friday, Memorial Day, Independence Day, Labor Day, Thanksgiving Day and Christmas Day. Because non-U.S. exchanges may be open on days when a Fund does not price its Shares, the value of the securities in the Fund's portfolio may change on days when shareholders will not be able to purchase or sell a Fund's Shares.

The right of redemption by an AP may be suspended or the date of payment postponed (1) for any period during which the Exchange is closed (other than customary weekend and holiday closings); (2) for any period during which trading on the Exchange is suspended or restricted; (3) for any period during which an emergency exists as a result of which disposal of the Shares of a Fund or determination of its NAV is not reasonably practicable; or (4) in such other circumstance as is permitted by the SEC.

Market Timing and Related Matters. The Funds impose no restrictions on the frequency of purchases and redemptions. Frequent purchases and redemptions of Fund Shares may attempt to take advantage of a potential arbitrage opportunity presented by a lag between a change in the value of a Fund's portfolio securities after the close of the primary markets for a Fund's portfolio securities and the reflection of that change in a Fund's NAV ("market timing"). The Board of Trustees considered the nature of each Fund (i.e., a fund whose Shares are expected to trade intraday), that the Adviser monitors the trading activity of APs for patterns of abusive trading, that the Funds reserve the right to reject orders that may be disruptive to the management of or otherwise not in the Funds' best interests, and that each Fund may fair value certain of its securities. Given this structure, the Board of Trustees determined that it is not necessary to impose restrictions on the frequency of purchases and redemptions for the Funds at the present time.

DISTRIBUTIONS

Net Investment Income and Capital Gains. As a shareholder of a Fund, you are entitled to your share of such Fund's distributions of net investment income and net realized capital gains on its investments. Each Fund pays out substantially all of its net earnings to its shareholders as "distributions."

Each Fund typically earns income dividends from stocks and interest from debt securities. These amounts, net of expenses, are typically passed along to Fund shareholders as dividends from net investment income. Each Fund realizes capital gains or losses whenever it sells securities. Net capital gains are distributed to shareholders as "capital gain distributions."

Net investment income, if any, and net capital gains, if any, are typically distributed to shareholders at least annually. Dividends may be declared and paid more frequently to improve index tracking or to comply with the distribution requirements of the Code. In addition, in situations where a Fund acquires investment securities after the beginning of a dividend period, a Fund may elect to distribute at least annually amounts representing the full dividend yield net of expenses on the underlying investment securities, as if the Fund owned the underlying investment securities for the entire dividend period. If a Fund so elects, some portion of each distribution may result in a return of capital, which, for tax purposes, is treated as a return of your investment in Shares. You will be notified regarding the portion of the distribution which represents a return of capital.

Distributions in cash may be reinvested automatically in additional Shares of a Fund only if the broker through which you purchased Shares makes such option available.

TAX INFORMATION

As with any investment, you should consider how your Fund investment will be taxed. The tax information in this Prospectus is provided as general information. You should consult your own tax professional about the tax consequences of an investment in a Fund, including the possible application of foreign, state and local taxes. Unless your investment in a Fund is through a tax-exempt entity or tax-deferred retirement account, such as a 401(k) plan, you need to be aware of the possible tax consequences when: (i) the Fund makes distributions, (ii) you sell Shares in the secondary market or (iii) you create or redeem Creation Units.

Taxes on Distributions. As noted above, each Fund expects to distribute net investment income, if any, at least annually, and any net realized long-term or short-term capital gains, if any, annually. Each Fund may also pay a special distribution at any time to comply with U.S. federal tax requirements.

In general, your distributions are subject to U.S. federal income tax when they are paid, whether you take them in cash or reinvest them in a Fund. Distributions of net investment income, including net short-term gains, if any, are generally taxable as ordinary income. Whether distributions of capital gains represent long-term or short-term capital gain is determined by how long a Fund owned the investments that generated them, rather than how long you have owned your Shares. Distributions of net short-term capital gains in excess of net long—term capital losses, if any, are generally taxable as ordinary income. Distributions of net long-term capital gains in excess of net short-term capital losses, if any, that are properly reported as capital gain dividends are generally taxable as long-term capital gains. Long-term capital gains of non-corporate shareholders are generally taxable at a maximum rate of 15% or 20%, depending on whether the shareholder's income exceeds certain threshold amounts.

The Funds may receive dividends, the distribution of which the Fund may report as qualified dividends. In the event that a Fund receives such a dividend and reports the distribution of such dividend as a qualified dividend, the dividend may be taxed at the maximum capital gains rates of 15% or 20%, provided holding period and other requirements are met at both the shareholder and the Fund level. There can be no assurance that any significant portion of the Fund's distributions will be eligible for qualified dividend treatment.

Distributions in excess of a Fund's current and accumulated earnings and profits are treated as a tax-free return of your investment to the extent of your basis in the Shares, and generally as capital gain thereafter. A return of capital, which for tax purposes is treated as a return of your investment, reduces your basis in Shares, thus reducing any loss or increasing any gain on a subsequent taxable disposition of Shares. A distribution will reduce a Fund's NAV per Share and may be taxable to you as ordinary income or capital gain even though, from an economic standpoint, the distribution may constitute a return of capital.

Dividends, interest and gains from non-U.S. investments of a Fund may give rise to withholding and other taxes imposed by foreign countries. Tax conventions between certain countries and the United States may, in some cases, reduce or eliminate such taxes.

If more than 50% of a Fund's total assets at the end of its taxable year consist of foreign securities, the Fund may elect to "pass through" to its investors certain foreign income taxes paid by the Fund, with the result that each investor will (i) include in gross income, even though not actually received, the investor's pro rata share of the Fund's foreign income taxes, and (ii) either deduct (in calculating U.S. taxable income) or credit (in calculating U.S. federal income), subject to certain holding period and other limitations, the investor's pro rata share of the Fund's foreign income taxes. It is expected that more than 50% of each Fund's assets will consist of foreign securities.

Backup Withholding. Each Fund may be required to withhold a percentage of your distributions and proceeds if you have not provided a taxpayer identification number or social security number or otherwise established a basis for exemption from backup withholding. The backup withholding rate for individuals is currently 24%. This is not an additional tax and may be refunded, or credited against your U.S. federal income tax liability, provided certain required information is furnished to the IRS.

Taxes on the Sale or Cash Redemption of Exchange Listed Shares. Currently, any capital gain or loss realized upon a sale of Shares is generally treated as long-term capital gain or loss if the Shares have been held for more than one year and as a short term capital gain or loss if held for one year or less. However, any capital loss on a sale of Shares held for six months or less is treated as long-term capital loss to the extent that capital gain dividends were paid with respect to such Shares. The ability to deduct capital losses may be limited. To the extent that a Fund shareholder's Shares are redeemed for cash, this is normally treated as a sale for tax purposes.

Taxes on Creations and Redemptions of Creation Units. A person who exchanges securities for Creation Units generally will recognize a gain or loss. The gain or loss will be equal to the difference between the market value of the Creation Units at the time of exchange and the sum of the exchanger's aggregate basis in the securities surrendered and the amount of any cash paid for such Creation Units. A person who exchanges Creation Units for securities will generally recognize a gain or loss equal to the difference between the exchanger's basis in the Creation Units and the sum of the aggregate market value of the securities received. The IRS, however, may assert that a loss realized upon an exchange of primarily securities for Creation Units cannot be deducted currently under the rules governing "wash sales," or on the basis that there has been no significant change in economic position. Persons exchanging securities for Creation Units or redeeming Creation Units should consult their own tax adviser with respect to whether wash sale rules apply and when a loss might be deductible and the tax treatment of any creation or redemption transaction.

SHAREHOLDER INFORMATION (continued)

Under current U.S. federal income tax laws, any capital gain or loss realized upon a redemption (or creation) of Creation Units held as capital assets is generally treated as long-term capital gain or loss if the Shares (or securities surrendered) have been held for more than one year and as a short-term capital gain or loss if the Shares (or securities surrendered) have been held for one year or less.

If you create or redeem Creation Units, you will be sent a confirmation statement showing how many Shares you created or sold and at what price.

Medicare Tax. An additional 3.8% Medicare tax is imposed on certain net investment income (including ordinary dividends and capital gain distributions received from a Fund and net gains from redemptions or other taxable dispositions of Fund Shares) of U.S. individuals, estates and trusts to the extent that such person's "modified adjusted gross income" (in the case of an individual) or "adjusted gross income" (in the case of an estate or trust) exceeds certain threshold amounts.

Non-U.S. Shareholders. Dividends paid by the Funds to non-U.S. shareholders are generally subject to withholding tax at a 30% rate or a reduced rate specified by an applicable income tax treaty to the extent derived from investment income and short-term capital gains. Dividends paid by the Funds from net tax-exempt income or long-term capital gains are generally not subject to such withholding tax. Properly-reported dividends are generally exempt from U.S. federal withholding tax where they (i) are paid in respect of the Funds' "qualified net interest income" (generally, the Funds' U.S. source interest income, other than certain contingent interest and interest from obligations of a corporation or partnership in which the Fund is at least a 10% shareholder, reduced by expenses that are allocable to such income); or (ii) are paid in respect of the Funds' "qualified short-term capital gains" (generally, the excess of the Fund's net short-term capital gain over the Fund's long-term capital loss for such taxable year). However, depending on its circumstances, the Funds may report all, some or none of its potentially eligible dividends as such qualified net interest income or as qualified short-term capital gains and/or treat such dividends, in whole or in part, as ineligible for this exemption from withholding.

Any capital gain realized by a non-U.S. shareholder upon a sale of Shares of a Fund will generally not be subject to U.S. federal income or withholding tax unless (i) the gain is effectively connected with the shareholder's trade or business in the United States, or in the case of a shareholder who is a nonresident alien individual, the shareholder is present in the United States for 183 days or more during the taxable year and certain other conditions are met or (ii) the Fund is or has been a U.S. real property holding corporation, as defined below, at any time within the five-year period preceding the date of disposition of the Fund's Shares or, if shorter, within the period during which the non-U.S. shareholder has held the Shares. Generally, a corporation is a U.S. real property holding corporation if the fair market value of its U.S. real property interests, as defined in the Internal Revenue Code and applicable regulations, equals or exceeds 50% of the aggregate fair market value of its worldwide real property interests and its other assets used or held for use in a trade or business. A Fund may be, or may prior to a non-U.S. shareholder's disposition of Shares become, a U.S. real property holding corporation. If a Fund is or becomes a U.S. real property holding corporation, so long as the Fund's Shares are regularly traded on an established securities market, only a non-U.S. shareholder who holds or held (at any time during the shorter of the five year period preceding the date of disposition or the holder's holding period) more than 5% (directly or indirectly as determined under applicable attribution rules of the Internal Revenue Code) of the Fund's Shares will be subject to United States federal income tax on the disposition of Shares.

As part of the Foreign Account Tax Compliance Act, ("FATCA"), a Fund may be required to withhold a 30% tax on certain types of U.S. sourced income (e.g., dividends, interest, and other types of passive income), paid to (i) foreign financial institutions ("FFIs"), including non-U.S. investment funds, unless they agree to collect and disclose to the IRS information regarding their direct and indirect U.S. account holders and (ii) certain nonfinancial foreign entities ("NFFEs"), unless they certify certain information regarding their direct and indirect U.S. owners. To avoid possible withholding, FFIs will need to enter into agreements with the IRS which state that they will provide the IRS information, including the names, account numbers and balances, addresses and taxpayer identification numbers of U.S. account holders and comply with due diligence procedures with respect to the identification of U.S. accounts as well as agree to withhold tax on certain types of withholdable payments made to non-compliant foreign financial institutions or to applicable foreign account holders who fail to provide the required information to the IRS, or similar account information and required documentation to a local revenue authority, should an applicable intergovernmental agreement be implemented. NFFEs will need to provide certain information regarding each substantial U.S. owner or certifications of no substantial U.S. ownership, unless certain exceptions apply, or agree to provide certain information to the IRS.

While some parts of the FATCA rules have not been finalized, a Fund may be subject to the FATCA withholding obligation, and also will be required to perform due diligence reviews to classify foreign entity investors for FATCA purposes. Investors are required to agree to provide information necessary to allow a Fund to comply with the FATCA rules. If a Fund is required to withhold amounts from payments pursuant to FATCA, investors will receive distributions that are reduced by such withholding amounts.

Non-U.S. shareholders are advised to consult their tax advisors with respect to the particular tax consequences to them of an investment in the Funds, including the possible applicability of the U.S. estate tax.

The foregoing discussion summarizes some of the consequences under current U.S. federal income tax law of an investment in a Fund. It is not a substitute for personal tax advice. Consult your own tax advisor about the potential tax consequences of an

investment in a Fund under all applicable tax laws. Changes in applicable tax authority could materially affect the conclusions discussed above and could adversely affect the Funds, and such changes often occur.

Mauritian Tax Status. The Subsidiary is wholly owned by VanEck Vectors India Growth Leaders ETF (for purposes of this section, the "Fund") and is a tax resident of Mauritius. The Subsidiary is regulated by the Financial Services Commission in Mauritius ("FSC"), which has issued a Category 1 Global Business License (which has been renamed the "Global Business License" effective January 1, 2019) to the Subsidiary to conduct the business of "investment holding" under the Financial Services Act 2007 ("FSA 07"). The Subsidiary has applied for a tax residence certificate ("TRC") from the Mauritius Revenue Authority (the "MRA") through the FSC to be able to benefit from the network of tax treaties in Mauritius. The TRC is issued by the MRA subject to the subsidiary meeting certain tests and conditions and is renewable on an annual basis.

The Subsidiary will be taxed in Mauritius on income derived from its investments in the portfolio companies at the rate of 15%.

Prior to certain changes made by the Finance (Miscellaneous Provisions) Act 2018 ("FA 18") to the Mauritius Income Tax Act 1995 ("ITA 95"), effective January 1, 2019, a company holding a Category 1 Global Business License was entitled to claim a deemed tax credit on foreign source income at a rate which was the higher of:

- (a) the actual foreign tax paid (including if the Mauritius company holds more than 5% of the issued capital of a company effecting a dividend distribution, a proportionate share of the foreign tax paid by such company) on such income; or
- (b) a deemed foreign tax representing 80% of the Mauritius tax on such income.

The ITA 95 defines "foreign source income" as income which is not derived from Mauritius. This includes, in the case of a corporation holding a Category 1 Global Business License, income derived from transactions with "non-residents." For a person other than an individual, the term "non-resident" has been defined based upon criteria such as economic interests and place of incorporation.

Effective January 1, 2019, the regime of deemed tax credit on foreign source income available to corporations holding a Category 1 Global Business License has been abolished and a partial exemption regime has been introduced whereby a corporation holding a Global Business License will be granted an exemption of 80% on specified income subject to meeting certain additional substance requirements. The exemption will apply on the following:

- foreign source dividend, provided the dividend has not been allowed as a deduction in the source country;
- foreign source interest income;
- profit attributable to a permanent establishment of a resident company in a foreign company;
- foreign source income derived by a collective investment scheme, closed-end funds, CIS manager, administrator, investment adviser or asset manager licensed or approved by the FSC; and
- income derived by companies engaged in ship and aircraft leasing.

No actual foreign tax credit will be allowed on foreign source income where the 80% exemption has been claimed.

However, the holder of a Category 1 Global Business License, where such license was issued on or before October 16, 2017, will be grandfathered until June 30, 2021. The regime of deemed tax credit on foreign source income will, therefore, continue to apply to the Subsidiary until June 30, 2021.

Under the ITA 95, dividends paid to shareholders that do not otherwise derive income from Mauritius are not subject to Mauritius income tax. Moreover, there are no withholding taxes on dividends paid by a Mauritian resident company to its non- resident and resident shareholders. Distributions paid to shareholders following a redemption of shares are not subject to Mauritius income tax provided that the shareholder does not hold its shares in the course of trading activities.

There is no Mauritius capital gains tax on the disposal of shares. However, following changes to the India-Mauritius tax treaty in 2016, the rights to tax capital gains on the alienation of shares in an Indian Company has shifted to India. Any gain arising from the alienation of shares acquired before April 1, 2017 will be grandfathered. However, capital gains arising from the alienation of shares acquired after March 31, 2017 and disposed post April 1, 2019 will be taxed at full domestic rate in India.

Profits made from the disposal of securities in the course of trading activities may be liable to income tax at the applicable rate. Under ITA 95, interests paid by a corporation holding a Global Business License out of its foreign source income to non-residents that do not conduct any business in Mauritius are not subject to Mauritius income tax.

Substance Requirements. In determining whether a corporation holding a Global Business License is managed and controlled from Mauritius, the FSC shall have regard to such matters as it deems necessary in the circumstances and in particular but without limitation to whether that corporation:

(a) has at least 2 directors, resident in Mauritius, of sufficient caliber to exercise independence of mind and judgment;

- (b) maintains, at all times, its principal bank account in Mauritius;
- (c) keeps and maintains, at all times, its accounting records at its registered office in Mauritius;
- (d) prepares its statutory financial statements and causes such financial statements to be audited in Mauritius; and
- (e) provides for meetings of directors to include at least 2 directors from Mauritius.

In addition to the requirements mentioned above, when determining whether a corporation holding a Global Business License is managed and controlled from Mauritius, the FSC will also consider whether a corporation meets at least one of the following criteria:

- (a) the corporation has or shall have office premises in Mauritius;
- (b) the corporation employs or shall employ on a full-time basis, at the administrative/technical level, at least one person who shall be resident in Mauritius:
- (c) the corporation's constitution contains a clause whereby all disputes arising out of the constitution shall be resolved by way of arbitration in Mauritius;
- (d) the corporation holds, or is expected to hold, within the next 12 months, assets (excluding cash held in a bank account or shares/interests in another corporation holding a Global Business License) that are worth at least \$100,000 in Mauritius:
- (e) the corporation's shares are listed on a securities exchange licensed by the Commission;
- (f) the corporation has, or is expected to have, a yearly expenditure in Mauritius that can be reasonably expected from any similar corporation that is controlled and managed from Mauritius.

Moreover, section 71 of FSA 07 has been amended by FA 18 such that a corporation holding a Global Business License must at all times:

- (a) carry out the core income generating activities in or from Mauritius by:
 - employing either directly or indirectly a reasonable number of suitably qualified persons to carry out the core activities;
 and
 - having a minimum level of expenditure, which is proportionate to its level of activities;
- (b) be managed and controlled from Mauritius; and
- (c) be administered by a management company.

Compliance with the Foreign Account Tax Compliance Act ("FATCA"). On September 27, 2013, the Government of Mauritius and the Government of the United States signed an Agreement for the Exchange of Information Relating to Taxes (the "Agreement") to set the legal framework to enable the exchange of tax information between the two countries. That was followed by the signing of another agreement known as the Inter-Governmental Agreement (the "Model 1 IGA") to improve international tax compliance and to implement FATCA. The Agreement provides for the exchange of tax information (upon request, spontaneous and automatic) between Mauritius and the United States. The Model 1 IGA provides for the automatic reporting and exchange of information in relation to financial accounts held with Mauritius Financial Institutions by U.S. account holders and the reciprocal exchange of information regarding U.S. accounts held by Mauritius residents. According to the Model 1 IGA, Mauritius Financial Institutions are not subject to 30% withholding tax on US source income provided they comply with the requirements of FATCA. The Agreement for the Exchange of Information Relating to Taxes (United States of America—FATCA Implementation) Regulations 2014 (the "FATCA Regulations"), which gives effect to both the Agreement and the Model 1 IGA, became operational on August 29, 2014.

Compliance with the Convention on Mutual Administrative Assistance in Tax Matters. On June 23, 2015, the Government of Mauritius signed the Convention on Mutual Administrative Assistance in Tax Matters (the "Convention"), which was developed jointly by the Organization for Economic Cooperation and Development ("OECD") and the Council of Europe, and amended Section 76 of the ITA 95 to enable the implementation of the common reporting standard ("CRS"). Under CRS, financial institutions in Mauritius have to report annually to the MRA on the financial accounts held by non-residents for eventual exchange with relevant treaty partners. Amendments may be brought to Mauritius laws to introduce the obligations adopted by Mauritius pursuant to the Convention. Different and potentially obligatory disclosure requirements may be imposed in respect of investors as a result of CRS, local legislation implementing CRS and/or other legislation similar to CRS.

Additional Disclosure Obligations. As a result of FATCA, CRS or any other legislation under which disclosure may be necessary or desirable which may apply to the Subsidiary, investors may be required to provide the Board of Directors of the Subsidiary (the "Subsidiary Board") with all information and documents as the Subsidiary Board may require. The Subsidiary may disclose such information regarding the investors as may be required by the Government of Mauritius pursuant to FATCA, CRS or applicable

laws or regulations in connection therewith (including, without limitation, the disclosure of certain non-public personal information regarding the investors to the extent required).

Prevention of Money Laundering and Terrorist Financing in Mauritius. Under the Mauritius Financial Intelligence and Anti-Money Laundering Act 2002, in Mauritius an offense of money laundering carries a fine not exceeding 2,000,000 Mauritius rupees (approximately \$69,200) and a term of imprisonment not exceeding 10 years. Consequently, the Fund will carry out a due diligence selection process, based on generally accepted industry norms, prior to accepting investors. This will include but may not be limited to: (a) applying the 'know your client' principle by making sure that investors provide valid proof of identification; (b) maintaining records of identification information; (c) determining that potential investors are not known or suspected terrorists by checking their names against a list of known or suspected terrorists; (d) informing investors that information they provide may be used to verify their identity; and (e) monitoring investors' money transactions, that is, the level of subscriptions. To ensure compliance with the Financial Intelligence and Anti-Money Laundering Act 2002, the Anti-Money Laundering and Countering the Financing of Terrorism Handbook 2020 as supplemented by the Code on the Prevention of Money Laundering and Terrorist Financing issued by the Financial Services Commission in Mauritius, an investor will be required to provide certain information/ documents for the purpose of verifying the identity of the investor and source of funds and obtain confirmation that the subscription monies do not represent, directly or indirectly, the proceeds of any crime. The request for information may be exempted where an investor (other than an agent acting on behalf of underlying principals) is a regulated financial services business based in Mauritius or in an equivalent jurisdiction (that is subject to the supervision of a public authority) or in the case of public companies listed on recognized stock/investment exchanges.

By way of example, an individual will be required to produce a copy of a passport or identification card duly certified by a public authority such as a notary public, the police or an accountant together with evidence of his address, such as a utility bill or bank statement. In the case of corporate applicants, this may require production of a certified copy of the certificate of incorporation (and any change of name) and the memorandum and articles of association (or equivalent), and of the names and residential and business addresses of all directors and beneficial owners, the passport copies and utility bills of directors and controllers as well as due diligence on source of funds of the corporate entity. The details given above are by way of example only and the Fund may request such information and documentation as it considers necessary to verify the identity of an investor. In the event of delay or failure on the part of an investor to produce any information required for verification purposes, the Fund may refuse to accept the application and the subscription monies relating thereto or may refuse to process a redemption request until proper information has been provided.

Indian Tax Status. The taxation of the Subsidiary in India is governed by the provisions of the ITA 1961, the Treaty and the 2016 Protocol (defined below).

In order to claim the beneficial provisions of the Treaty (discussed below), the Subsidiary must be a tax resident of Mauritius and should obtain a TRC pertaining to the relevant period from the FSC. Further, the Subsidiary should be eligible for the benefits under the Treaty if it is incorporated in Mauritius and has been issued a TRC by the MRA.

Additionally, under the amendments to the ITA 1961 brought in through the Finance Act, 2013, the Subsidiary may have to provide to the tax authorities such other documents and information, as may be prescribed.

Under amendments to the Income Tax Rules, 1962 dated May 1, 2013, persons seeking to avail of Treaty benefits are required to furnish their return of income (irrespective of whether such income is liable to tax in India or not) from assessment years 2013-2014 onwards in the manner prescribed under the ITA 1961. For purposes of filing tax returns, a permanent account number or PAN (i.e., a taxpayer identification number) is required.

India-Mauritius Double Tax Avoidance Treaty.On May 10, 2016, India and Mauritius entered into a protocol (the "2016 Protocol") amending the double-tax Treaty between the two countries. The 2016 Protocol went into effect on July 19, 2016.

Taxation of capital gains arising to the Subsidiary. Subject to the discussion below regarding Grandfathered Investments, the 2016 Protocol allows India to tax capital gains from alienation of shares of an Indian resident company acquired by a Mauritian tax resident. Taxation of capital gains arising to the Subsidiary should be as under:

- (a) Capital gains from the sale of listed equity shares or units of equity oriented mutual funds made off the floor of the stock exchange or zero coupon bonds, held for 12 months or less are taxable as short-term capital gains at the rate of 30% (excluding the applicable surcharge and health and education cess). For those securities held for more than 12 months, capital gains shall be taxed at the rate of 10% (excluding the applicable surcharge and health and education cess);
- (b) Capital gains from the sale of unlisted securities (other than those covered above) held for 36 months (for securities other than shares) and 24 months (for shares) or less are taxable at the rate of 30% (excluding the applicable surcharge and health and education cess), and those held for more than 36 months (for securities other than shares) and 24 months (for shares) shall be taxed at the rate of 10% (excluding the applicable surcharge and health and education cess);

- (c) Capital gains from the sale of listed Indian equity shares or units of equity oriented mutual funds made on the floor of the stock exchange and subject to Securities Transaction Tax ("STT") and held for 12 months or less are taxable at the rate of 15% (excluding the applicable surcharge and health and education cess) and those held for more than 12 months shall be taxed at the rate of 10% (excluding the applicable surcharge and health and education cess) for gains exceeding 100,000 Indian rupees; and
- (d) Capital gains arising from the transfer of foreign currency convertible bonds and depositary receipts outside India between non-resident investors should not be subject to tax in India.

Taxation of capital gains arising to the Subsidiary from Grandfathered Investments. Under the 2016 Protocol, gains made on shares of an Indian company acquired by a Mauritius resident entity before April 1, 2017 are grandfathered ("Grandfathered Investments") and continue to be exempt from Indian capital gains tax irrespective of the date on which such shares are sold. If the Subsidiary qualifies as a Mauritius resident entity under Mauritius income tax laws, has a valid TRC and is eligible for benefits under the Treaty, the Subsidiary will not be subject to Indian tax on capital gains derived from Grandfathered Investments. Even if the gains earned by the Subsidiary are considered business profits, such capital gains are not taxable in India if the Subsidiary does not have a PE in India.

Taxation of Dividends. Dividends paid by Indian companies on or after April 1, 2020 will no longer be subject to dividend distribution tax in the hands of the Indian company, but instead be subject to tax in the hands of the shareholder. The dividend income paid to non-Indian shareholders is taxable under Indian law at 20%. Under the Treaty, the rate of withholding on dividends applicable to the Subsidiary as a resident of Mauritius can be reduced to:

- (a) 5% if the Subsidiary holds directly at least 10% of the capital of the company paying the dividends; and
- (b) 15% in all other cases.

Taxation of Interest. Interest income from loans provided or debt securities held in India will be taxed at the rate of 7.5% under the Treaty (from the financial year which begins after the Protocol comes into force) provided the Subsidiary qualifies as the beneficial owner of the interest income unless the ITA 1961 provides a more beneficial tax rate, in which case such beneficial rate of withholding will be applicable. For instance, interest income with respect to investment in certain rupee denominated bonds payable to an FPI on or after June 1, 2013 and before July 1, 2023 should be taxable at the rate of 5% (exclusive of applicable surcharge and cess). The Finance Act, 2020 also provides a lower withholding tax rate of 5% on the interest payable to an FPI in respect of the investment made in municipal debt security, during the period beginning from April 1, 2020 and ending on July 1, 2023.

In the event that the benefits of the Treaty are not available to the Subsidiary, or the Subsidiary is held to have a permanent establishment in India, its income from India will be taxed in accordance with the rules under ITA 1961. In light of the particularized nature of tax consequences, you are advised to consult your own tax adviser with respect to the specific tax consequences of purchasing interests in the Fund.

Securities Transaction Tax

All transactions entered on a recognized stock exchange in India are subject to the STT in accordance with the ITA 1961. The Subsidiary will be liable to pay STT in respect of dealings in Indian securities purchased or sold on the Indian stock exchanges. The applicable rates of STT are set out below:

Transactions/ Particulars	Payable by Purchaser	Payable by Seller
Purchase/sale of an equity share in a company or unit of an equity oriented mutual fund - delivery based transaction in recognized stock exchange	0.1%	0.1%
Sale of equity share in a company or unit of an equity oriented mutual fund - transaction in a recognized stock exchange, settled otherwise than by actual delivery	N.A.	0.025%
Sale of unlisted shares under an offer for sale to the public	N.A	0.2%
Sale of an option in securities	N.A	0.05%
Sale of an option in securities, where option is exercised	0.125%	N.A.
Sale of futures in securities	N.A.	0.01%
Sale of unit of an equity oriented fund to a mutual fund	N.A.	0.001%

GAAR. GAAR became effective April 1, 2017. Under the Finance Act, 2012, upon declaration of an arrangement as an 'impermissible avoidance agreement', the tax authorities can disregard entities in a structure, reallocate income and expenditure between parties to the arrangement, alter the tax residence of such entities and the legal situs of assets involved, treat debt as

equity and vice versa. The tax authorities also have the power to deny benefits under the Treaty. The CBDT has clarified that GAAR will not interplay with the right of the taxpayer to select or choose the method of implementing a transaction. GAAR shall not be invoked merely on the ground that the entity is located in a tax efficient jurisdiction.

Taxation of Indirect Transfer of Indian Assets. Under ITA 1961, Indian capital gains tax can be imposed on income arising from the transfer of shares in a company registered outside India which derives, directly or indirectly, its value substantially from the assets located in India. Under the provisions of Finance Act, 2017, assets or capital assets held by non-residents by way of investment, directly or indirectly, in a Category I or Category II FPI were exempted from applicability of the indirect transfer provisions (described in the foregoing paragraph). Pursuant to implementation of the FPI Regulations in 2019, under which there are only two categories of FPIs, the Finance Act, 2020 has restricted the exemption (discussed in the foregoing paragraph) to Category I FPIs under the FPI Regulations.

Taxation under indirect transfer provisions (if and as applicable) may be subject to relief under an applicable tax treaty, subject to compliance with the applicable requirements under the treaty and the furnishing of requisite documents to the Indian income tax authorities, including a TRC.

The levels and bases of taxation and any relevant reliefs from taxation referred to in this document may change, any reliefs referred to are the ones which currently apply and their value may differ from investor to investor.

Taxation of Shareholders

For investors in the Fund who are tax residents outside India and who do not carry on any business activities in India, there should be no Indian income tax implications on distributions received from the Fund. However, where shares in the Fund are sold by the investors, gains from such transfer could be subject to tax in India as outlined under the heading "Taxation of Indirect Transfer of Indian Assets" above, subject to applicable tax treaty relief.

Please note that the above description is based on current provisions of Mauritius and Indian law, and any change or modification made by subsequent legislation, regulation, or administrative or judicial decision could increase the Indian tax liability of the Subsidiary and thus reduce the return to Fund shareholders.

INDEX PROVIDERS

The Africa Index, Brazil Small-Cap Index, Egypt Index, Indonesia Index, Russia Index, Russia Small-Cap Index and Vietnam Index are published by MV Index Solutions GmbH ("MVIS"), which is a wholly owned subsidiary of the Adviser.

The Israel Index is published by BlueStar Global Investors, LLC ("BlueStar").

The India Index is published by MarketGrader.com Corp. ("MarketGrader"), an independent global equity research and index provider.

BlueStar, MarketGrader and MVIS are each referred to herein as an "Index Provider" and collectively, the "Index Providers." The Index Providers do not sponsor, endorse, or promote the Funds and bear no liability with respect to the Funds or any security.

MVIS® GDP AFRICA INDEX

The Africa Index is a rules-based, modified-capitalization-weighted, float-adjusted index and is intended to give investors a means of tracking the overall performance of the publicly traded companies in Africa. The Africa Index includes local listings of companies that are incorporated in or doing substantial business in Africa. A GDP capping scheme is applied.

To be initially eligible for the Africa Index, (i) companies must be incorporated in Africa or have at least 50% of their revenues/ related assets in Africa and (ii) their stocks must have a market capitalization of greater than \$150 million as of the end of the month prior to the month in which a rebalancing date occurs.

The Africa Index is the exclusive property of MVIS (a wholly owned subsidiary of the Adviser), which has contracted with Solactive AG to maintain and calculate the Africa Index. Solactive AG uses its best efforts to ensure that the Africa Index is calculated correctly. Irrespective of its obligations towards MVIS, Solactive AG has no obligation to point out errors in the Africa Index to third parties. VanEck Vectors Africa Index ETF is not sponsored, endorsed, sold or promoted by MVIS and MVIS makes no representation regarding the advisability of investing in VanEck Vectors Africa Index ETF.

The Africa Index is reconstituted and rebalanced quarterly. MVIS may delay or change a scheduled rebalancing or reconstitution of the Africa Index or the implementation of certain rules at its sole discretion.

MVIS® BRAZIL SMALL-CAP INDEX

The Brazil Small-Cap Index is a rules based, modified capitalization weighted, float adjusted index intended to give investors a means of tracking the overall performance of publicly traded small-capitalization companies that are incorporated in or doing substantial business in Brazil.

To be initially eligible for the Brazil Small-Cap Index, (i) companies must be incorporated in Brazil or have at least 50% of their revenues/related assets in Brazil and (ii) their stocks must have a market capitalization of greater than \$150 million as of the end of the month prior to the month in which a rebalancing date occurs.

The Brazil Small-Cap Index is the exclusive property of MVIS (a wholly owned subsidiary of the Adviser), which has contracted with Solactive AG to maintain and calculate the Brazil Small-Cap Index. Solactive AG uses its best efforts to ensure that the Brazil Small-Cap Index is calculated correctly. Irrespective of its obligations towards MVIS, Solactive AG has no obligation to point out errors in the Brazil Small-Cap Index to third parties. VanEck Vectors Brazil Small-Cap ETF is not sponsored, endorsed, sold or promoted by MVIS and MVIS makes no representation regarding the advisability of investing in VanEck Vectors Brazil Small-Cap ETF.

The Brazil Small-Cap Index is reconstituted semi-annually and rebalanced quarterly. MVIS may delay or change a scheduled rebalancing or reconstitution of the Brazil Small-Cap Index or the implementation of certain rules at its sole discretion.

MVIS® EGYPT INDEX

The Egypt Index is a rules based, modified capitalization weighted, float adjusted index intended to give investors a means of tracking the overall performance of publicly traded companies that are incorporated in or doing substantial business in Egypt.

To be initially eligible for the Egypt Index, (i) companies must be incorporated in Egypt or have at least 50% of their revenues/ related assets in Egypt and (ii) their stocks must have a market capitalization of greater than \$150 million as of the end of the month prior to the month in which a rebalancing date occurs.

The Egypt Index is the exclusive property of MVIS (a wholly owned subsidiary of the Adviser), which has contracted with Solactive AG to maintain and calculate the Egypt Index. Solactive AG uses its best efforts to ensure that the Egypt Index is calculated correctly. Irrespective of its obligations towards MVIS, Solactive AG has no obligation to point out errors in the Egypt Index to third parties. VanEck Vectors Egypt Index ETF is not sponsored, endorsed, sold or promoted by MVIS and MVIS makes no representation regarding the advisability of investing in VanEck Vectors Egypt Index ETF.

The Egypt Index is reconstituted and rebalanced quarterly. MVIS may delay or change a scheduled rebalancing or reconstitution of the Egypt Index or the implementation of certain rules at its sole discretion.

MARKETGRADER INDIA ALL-CAP GROWTH LEADERS INDEX

The India Index is a modified market capitalization weighted, float adjusted index designed to track Indian companies that the Index Provider has determined exhibit favorable fundamental characteristics according to the Index Provider's proprietary scoring methodology. The Index Provider creates a numerical score based on indicators measuring four fundamental characteristics for companies that are eligible for index inclusion, derived from public company filings and stock prices. The four fundamental characteristics are growth, value, profitability and cash flow. The resulting score is a weighted average of these indicators.

To be initially eligible for the India Index, companies must be domiciled in India and listed on an eligible stock exchange, as determined by the Index Provider. From this universe of companies, the top-ranked names according to the Index Provider's proprietary score are included, and then weighted according to their free-float market capitalization.

The India Index is rebalanced semi-annually. The Index Provider may delay or change a scheduled rebalancing or reconstitution of the India Index or the implementation of certain rules at its sole discretion.

MVIS® INDONESIA INDEX

The Indonesia Index is a rules based, modified capitalization weighted, float adjusted index intended to give investors a means of tracking the overall performance of publicly traded companies that are incorporated in or doing substantial business in Indonesia.

To be initially eligible for the Indonesia Index, (i) companies must be incorporated in Indonesia or have at least 50% of their revenues/related assets in Indonesia and (ii) their stocks must have a market capitalization of greater than \$150 million as of the end of the month prior to the month in which a rebalancing date occurs.

The Indonesia Index is the exclusive property of MVIS (a wholly owned subsidiary of the Adviser), which has contracted with Solactive AG to maintain and calculate the Indonesia Index. Solactive AG uses its best efforts to ensure that the Indonesia Index is calculated correctly. Irrespective of its obligations towards MVIS, Solactive AG has no obligation to point out errors in the Indonesia Index to third parties. VanEck Vectors Indonesia Index ETF is not sponsored, endorsed, sold or promoted by MVIS and MVIS makes no representation regarding the advisability of investing in the VanEck Vectors Indonesia Index ETF.

The Indonesia Index is reconstituted and rebalanced quarterly. MVIS may delay or change a scheduled rebalancing or reconstitution of the Indonesia Index or the implementation of certain rules at its sole discretion.

BLUESTAR ISRAEL GLOBAL INDEX®

The Israel Index is a rules based, modified capitalization, float adjusted weighted index comprised of equity securities, which may include depositary receipts, of publicly traded companies that are generally considered by the Index Provider to be Israeli companies. The Index Provider considers a range of factors such as domicile, country of company formation/founding, primary location of management, operations and/or research and development facilities, tax status, location of revenues and employees, among other things, when determining whether a company will be included in the Israel Index.

For a company to be considered part of the Israel Index, it must meet at least one quantitative criterion and/or at least two qualitative criteria, below, as decided upon by the BlueStar Index Advisory Committee. If a company meets this requirement, it will be considered an Israeli company and part of the universe of Israeli global equities.

Quantitative criteria:

- 1) The company's tax status is in Israel.
- 2) The company is headquartered in Israel.
- 3) The company generates at least 50% of its revenues or at least 50% of its operating expenses are derived from operations in Israel.

Qualitative criteria:

- 1) The company was founded or formed in Israel.
- 2) The company is listed on the Tel Aviv Stock Exchange.
- 3) The company has major management, operational, logistical, or R&D facilities in Israel.
- 4) The company has a majority of its board of directors or at least two executives domiciled in Israel.
- 5) The company's business results would be materially altered without its Israel based assets. These assets may include, but are not limited to: intellectual and human capital, or licenses to Israeli technology that materially affect revenue or R&D.
- 6) The company is a subsidiary or non-Israel operating branch of an Israeli company that meets at least one of the quantitative criteria described above.

The Israel Index is the exclusive property of BlueStar Indexes[®], and is calculated and maintained by Standard & Poor's based on a methodology developed by BlueStar Indexes in consultation with Standard & Poor's. The Israel Index is calculated on a real-time and end-of-day basis. Information on the Israel Index is freely available on the website of BlueStar Indexes at www.BlueStarIndexes.com.

The Israel Index is rebalanced and reconstituted semi-annually. BlueStar may delay or change a scheduled rebalancing or reconstitution of the Israel Index or the implementation of certain rules at its sole discretion.

MVIS® RUSSIA INDEX

The Russia Index is a rules based, modified capitalization weighted, float adjusted index intended to give investors a means of tracking the overall performance of publicly traded companies that are incorporated in or doing substantial business in Russia.

To be initially eligible for the Russia Index, (i) companies must be incorporated in Russia or have at least 50% of their revenues/ related assets in Russia and (ii) their stocks must have a market capitalization of greater than \$150 million as of the end of the month prior to the month in which a rebalancing date occurs.

The Russia Index is the exclusive property of MVIS (a wholly owned subsidiary of the Adviser), which has contracted with Solactive AG to maintain and calculate the Russia Index. Solactive AG uses its best efforts to ensure that the Russia Index is calculated correctly. Irrespective of its obligations towards MVIS, Solactive AG has no obligation to point out errors in the Russia Index to third parties. VanEck Vectors Russia ETF is not sponsored, endorsed, sold or promoted by MVIS and MVIS makes no representation regarding the advisability of investing in the VanEck Vectors Russia ETF.

The Russia Index is reconstituted and rebalanced quarterly. MVIS may delay or change a scheduled rebalancing or reconstitution of the Russia Index or the implementation of certain rules at its sole discretion.

MVIS® RUSSIA SMALL-CAP INDEX

The Russia Small-Cap Index is a rules based, modified capitalization weighted, float adjusted index intended to give investors a means of tracking the overall performance of publicly traded small-capitalization companies that are incorporated in or doing substantial business in Russia.

To be initially eligible for the Russia Small-Cap Index, (i) companies must be incorporated in Russia or have at least 50% of their revenues/related assets in Russia and (ii) their stocks must have a market capitalization of greater than \$150 million as of the end of the month prior to the month in which a rebalancing date occurs.

The Russia Small-Cap Index is the exclusive property of MVIS (a wholly owned subsidiary of the Adviser), which has contracted with Solactive AG to maintain and calculate the Russia Small-Cap Index. Solactive AG uses its best efforts to ensure that the Russia Small-Cap Index is calculated correctly. Irrespective of its obligations towards MVIS, Solactive AG has no obligation to point out errors in the Russia Small-Cap Index to third parties. VanEck Vectors Russia Small-Cap ETF is not sponsored, endorsed, sold or promoted by MVIS and MVIS makes no representation regarding the advisability of investing in VanEck Vectors Russia Small-Cap ETF.

The Russia Small-Cap Index is reconstituted semi-annually and rebalanced quarterly. MVIS may delay or change a scheduled rebalancing or reconstitution of the Russia Small-Cap Index or the implementation of certain rules at its sole discretion.

MVIS® VIETNAM INDEX

The Vietnam Index is a rules based, modified capitalization weighted, float adjusted index intended to give investors a means of tracking the overall performance of publicly traded companies that are incorporated in or doing substantial business in Vietnam.

To be initially eligible for the Vietnam Index, (i) companies must be incorporated in Vietnam or have at least 50% of their revenues/ related assets in Vietnam and (ii) their stocks must have a market capitalization of greater than \$150 million as of the end of the month prior to the month in which a rebalancing date occurs.

The Vietnam Index is the exclusive property of MVIS (a wholly owned subsidiary of the Adviser), which has contracted with Solactive AG to maintain and calculate the Vietnam Index. Solactive AG uses its best efforts to ensure that the Vietnam Index is calculated correctly. Irrespective of its obligations towards MVIS, Solactive AG has no obligation to point out errors in the Vietnam Index to third parties. VanEck Vectors Vietnam ETF is not sponsored, endorsed, sold or promoted by MVIS and MVIS makes no representation regarding the advisability of investing in VanEck Vectors Vietnam ETF.

The Vietnam Index is reconstituted and rebalanced quarterly. MVIS may delay or change a scheduled rebalancing or reconstitution of the Vietnam Index or the implementation of certain rules at its sole discretion.

LICENSE AGREEMENTS AND DISCLAIMERS

The Adviser has entered into a licensing agreement with MVIS to use each of the Africa Index, Brazil Small-Cap Index, Egypt Index, Indonesia Index, Russia Index, Russia Small-Cap Index and Vietnam Index (each an "MVIS Index," and together, the "MVIS Indices"). The Index Provider is a wholly owned subsidiary of the Adviser. Each of VanEck Vectors Africa Index ETF, VanEck Vectors Brazil Small-Cap ETF, VanEck Vectors Egypt Index ETF, VanEck Vectors Indonesia Index ETF, VanEck Vectors Russia ETF, VanEck Vectors Russia Small-Cap ETF and VanEck Vectors Vietnam ETF (each an "MVIS Index ETF," and together, the "MVIS Index ETFs") is entitled to use its Index pursuant to a sub-licensing arrangement with the Adviser.

Shares of the MVIS Index ETFs are not sponsored, endorsed, sold or promoted by MVIS. MVIS makes no representation or warranty, express or implied, to the owners of Shares of the MVIS Index ETFs or any member of the public regarding the advisability of investing in securities generally or in the Shares of the MIVS Index ETFs particularly or the ability of the MIVS Indices to track the performance of its respective securities market. Each of the MVIS Indices is determined and composed by MVIS without regard to the Adviser or the Shares of the MVIS Index ETFs. MVIS has no obligation to take the needs of the Adviser or the owners of Shares of the MVIS Index ETFs into consideration in determining or composing the respective Index. MVIS is not responsible for and has not participated in the determination of the timing of, prices at, or quantities of the Shares of the MVIS Index ETFs are to be converted into cash. MVIS has no obligation or liability in connection with the administration, marketing or trading of the Shares of the MIVS Index ETFs.

MVIS DOES NOT GUARANTEE THE ACCURACY AND/OR THE COMPLETENESS OF THE MVIS INDICES OR ANY DATA INCLUDED THEREIN AND MVIS SHALL HAVE NO LIABILITY FOR ANY ERRORS, OMISSIONS, OR INTERRUPTIONS THEREIN. MVIS MAKES NO WARRANTY, EXPRESS OR IMPLIED, AS TO RESULTS TO BE OBTAINED BY THE ADVISER, OWNERS OF SHARES OF THE MVIS INDEX ETFS OR ANY OTHER PERSON OR ENTITY FROM THE USE OF THE MVIS INDICES, OR MVIS INDEX ETFS OR ANY DATA INCLUDED THEREIN. MVIS MAKES NO EXPRESS OR IMPLIED WARRANTIES, AND EXPRESSLY DISCLAIMS ALL WARRANTIES OF MERCHANTABILITY OR FITNESS FOR A PARTICULAR PURPOSE OR USE WITH RESPECT TO THE MVIS INDICES OR ANY DATA INCLUDED THEREIN. WITHOUT LIMITING ANY OF THE FOREGOING, IN NO EVENT SHALL MVIS HAVE ANY LIABILITY FOR ANY SPECIAL, PUNITIVE, INDIRECT, OR CONSEQUENTIAL DAMAGES (INCLUDING LOST PROFITS), EVEN IF NOTIFIED OF THE POSSIBILITY OF SUCH DAMAGES.

The Shares of the MVIS Index ETFs are not sponsored, promoted, sold or supported in any other manner by Solactive AG nor does Solactive AG offer any express or implicit guarantee or assurance either with regard to the results of using the MVIS Indices and/or its trade mark or its price at any time or in any other respect. The MVIS Indices are calculated and maintained by Solactive AG. Solactive AG uses its best efforts to ensure that the MVIS Indices are calculated correctly. Irrespective of its obligations towards MVIS, Solactive AG has no obligation to point out errors in the MVIS Indices to third parties including but not limited to investors and/or financial intermediaries of the MVIS Index ETFs. Neither publication of the MVIS Indices by Solactive AG nor the licensing of the MVIS Indices or its trade mark for the purpose of use in connection with the MVIS Index ETFs constitutes a recommendation by Solactive AG to invest capital in the MVIS Index ETFs nor does it in any way represent an assurance or opinion of Solactive AG with regard to any investment in the MVIS Index ETFs. Solactive AG is not responsible for fulfilling the legal requirements concerning the accuracy and completeness of the prospectus of the MVIS Index ETFs.

The Adviser has entered into a licensing agreement with the Index Provider to use the India Index. The Fund is entitled to use the India Index pursuant to a sub-licensing arrangement with the Adviser.

VanEck Vectors® India Growth Leaders ETF is not sponsored, endorsed, sold or promoted by the Index Provider. The Index Provider's only relationship to Van Eck Associates Corporation ("Licensee") is the licensing of the India Index which is determined. composed and calculated by the Index Provider and Solactive AG, as Index Calculation Agent, without regard to Licensee. The Index Provider has no obligation to take the needs of Licensee or the owners of the Fund into consideration in determining, composing or calculating the India Index. THE INDEX PROVIDER SHALL NOT BE A PARTY TO THE TRANSACTION CONTEMPLATED HEREBY, AND IS NOT PROVIDING ANY ADVICE, RECOMMENDATION, REPRESENTATION OR WARRANTY REGARDING THE ADVISABILITY OF THIS TRANSACTION OR THE FUND OR THE ABILITY OF THE INDIA INDEX TO TRACK INVESTMENT PERFORMANCE. THE INDEX PROVIDER HEREBY EXPRESSLY DISCLAIMS ALL WARRANTIES, EXPRESS, STATUTORY OR IMPLIED. REGARDING THIS TRANSACTION AND ANY USE OF THE INDIA INDEX. INCLUDING BUT NOT LIMITED TO ALL IMPLIED WARRANTIES OF MERCHANTABILITY, FITNESS FOR A PARTICULAR PURPOSE OR USE, AND NON-INFRINGEMENT AND ALL WARRANTIES ARISING FROM COURSE OF PERFORMANCE, COURSE OF DEALING AND USAGE OF TRADE OR THEIR EQUIVALENTS UNDER THE LAWS OF ANY JURISDICTION. UNDER NO CIRCUMSTANCES AND UNDER NO THEORY OF LAW, TORT, CONTRACT, STRICT LIABILITY OR OTHERWISE, SHALL THE INDEX PROVIDER OR ANY OF ITS AFFILIATES BE LIABLE TO ANY PERSON FOR ANY DAMAGES, REGARDLESS OF WHETHER THEY ARE DIRECT, INDIRECT, SPECIAL, INCIDENTAL, OR CONSEQUENTIAL DAMAGES OF ANY CHARACTER, INCLUDING DAMAGES FOR TRADING LOSSES OR LOST PROFITS, OR FOR ANY CLAIM OR DEMAND BY ANY THIRD PARTY, EVEN IF THE INDEX PROVIDER KNEW OR HAD REASON TO KNOW OF THE POSSIBILITY OF SUCH DAMAGES, CLAIM OR DEMAND.

The India Index is not sponsored, promoted, sold or supported in any other manner by Solactive AG nor does Solactive AG offer any express or implicit guarantee or assurance either with regard to the results of using the India Index and/or the Index Price at any time or in any other respect. The India Index is calculated and published by Solactive AG. Solactive AG uses its best efforts to

LICENSE AGREEMENTS AND DISCLAIMERS (continued)

ensure that the India Index is calculated correctly. Irrespective of its obligations towards the Index Provider, Solactive AG has no obligation to point out errors in the India Index to third parties including but not limited to investors and/or financial intermediaries of the financial instrument. Neither publication of the India Index by Solactive AG nor the licensing of the India Index or for the purpose of use in connection with the financial instrument constitutes a recommendation by Solactive AG to invest capital in said financial instrument nor does it in any way represent an assurance or opinion of Solactive AG with regard to any investment in this financial instrument.

The Israel Index is the exclusive property of BlueStar Indexes, and is calculated and maintained by Standard & Poor's based on a methodology developed by BlueStar Indexes in consultation with Standard & Poor's. The Israel Index is calculated on an end-of-day basis. Information on the Israel Index is freely available on the website of BlueStar Indexes at www.BlueStarIndexes.com.

The VanEck Vectors Israel ETF is not sponsored, endorsed, sold or promoted by BlueStar. BlueStar makes no representation or warranty, express or implied, to the shareholders of VanEck Vectors Israel ETF or any member of the public regarding the advisability of acquiring, bidding, investing or trading in VanEck Vectors Israel ETF. BlueStar has licensed to the Adviser certain trademarks and trade names of BlueStar and of the Israel Index which is determined, composed and calculated by BlueStar without regard to Adviser or VanEck Vectors Israel ETF and BlueStar has no obligation to take the needs of Adviser or the owners of VanEck Vectors Israel ETF into consideration in determining, composing or calculating the Israel Index. BlueStar is not responsible for and has not participated in the determination of the timing of, prices at, or quantities of VanEck Vectors Israel ETF. BlueStar has no obligation or liability in connection with the administration, marketing or trading of VanEck Vectors Israel ETF.

The S&P 500® Index included in each Fund's performance table is a product of S&P Dow Jones Indices LLC and/or its affiliates and has been licensed for use by the Adviser. Copyright © 2020 S&P Dow Jones Indices LLC, a division of S&P Global, Inc., and/or its affiliates. All rights reserved. Redistribution or reproduction in whole or in part are prohibited without written permission of S&P Dow Jones Indices LLC. For more information on any of S&P Dow Jones Indices LLC's indices please visit www.spdji.com. S&P® is a registered trademark of S&P Global and Dow Jones® is a registered trademark of Dow Jones Trademark Holdings LLC. Neither S&P Dow Jones Indices LLC, Dow Jones Trademark Holdings LLC, their affiliates nor their third party licensors make any representation or warranty, express or implied, as to the ability of any index to accurately represent the asset class or market sector that it purports to represent and neither S&P Dow Jones Indices LLC, Dow Jones Trademark Holdings LLC, their affiliates nor their third party licensors shall have any liability for any errors, omissions, or interruptions of any index or the data included therein.

S&P DOW JONES INDICES DOES NOT GUARANTEE THE ADEQUACY, ACCURACY, TIMELINESS AND/OR THE COMPLETENESS OF THE INDEX OR ANY DATA RELATED THERETO, OR ANY COMMUNICATION INCLUDING BUT NOT LIMITED TO, ORAL OR WRITTEN COMMUNICATION (INCLUDING ELECTRONIC COMMUNICATIONS) WITH RESPET THERETO. S&P DOW JONES INDICES SHALL NOT BE SUBJECT TO ANY DAMAGES OR LIABILITY FOR ANY ERRORS, OMISSIONS, OR DELAYS THEREIN. S&P DOW JONES INDICES MAKES NO EXPRESS OR IMPLIED WARRANTIES, AND EXPRESSLY DISCLAIMS ALL WARRANTIES, OF MERCHANTABILITY OR FITNESS FOR A PARTICULAR PURPOSE OR USE OR AS TO RESULTS TO BE OBTAINED BY THE ADVISER, OR ANY OTHER PERSON OR ENTITY FROM THE USE OF THE INDEX, OR WITH RESPECT TO ANY DATA RELATED THERETO. WITHOUT LIMITING ANY OF THE FOREGOING, IN NO EVENT WHATSOEVER SHALL S&P DOW JONES INDICES BE LIABLE FOR ANY INDIRECT, SPECIAL, INCIDENTAL, PUNITIVE, OR CONSEQUENTIAL DAMAGES, INCLUDING BUT NOT LIMITED TO, LOSS OF PROFITS, TRADING LOSSES, LOST TIME, OR GOODWILL, EVEN IF THEY HAVE BEEN ADVISED OF THE POSSIBILITY OF SUCH DAMAGES, WHETHER IN CONTRACT, TORT, STRICT LIABILITY, OR OTHERWISE. THERE ARE NO THIRD PARTY BENEFICIARIES OF ANY AGREEMENTS OR ARRANGEMENTS BETWEEN S&P DOW JONES INDICES.

FINANCIAL HIGHLIGHTS

The financial highlights tables which follow are intended to help you understand the Funds' financial performance for the past five years or as indicated. Certain information reflects financial results for a single Fund share. The total returns in the table represent the rate that an investor would have earned (or lost) on an investment in a Fund (assuming reinvestment of all dividends and distributions). The information below has been audited by Ernst & Young LLP, the Trust's independent registered public accounting firm, whose report, along with the Funds' financial statements, are included in the Funds' Annual Report, which is available upon request.

Africa	Indov	

	For the Year Ended December 31,													
•	2019			2018			2017			2016			2015	•
Net asset value, beginning of year	\$ 20.08	•	\$	24.81	•	\$	20.09		\$	18.11	•	\$	26.20	•
Income from investment operations:		-			•									•
Net investment income	1.09	(a)		0.57	(a)		0.39	(a)		0.58			0.50	
Net realized and unrealized gain (loss) on														
investments	0.62			(4.96)			4.82			1.93			(8.20)	
Total from investment operations	1.71	•		(4.39)	•		5.21			2.51			(7.70)	•
Less:		•			•									•
Dividends from net investment income	(1.29)			(0.34)			(0.49)			(0.53)			(0.39)	
Net asset value, end of year	\$ 20.50	_	\$	20.08		\$	24.81		\$	20.09		\$	18.11	_
Total return (b)	8.52	%		(17.70)	%		26.02	%		13.94	%		(29.41)	%
Ratios/Supplemental Data														•
Net assets, end of year (000's)	\$50,224			\$55,223			\$75,678			\$66,296			\$59,766	
Ratio of gross expenses to average net assets	0.90	%		0.91	%		0.87	%		0.83	%		0.82	%
Ratio of net expenses to average net assets	0.79	%		0.78	%		0.84	%		0.79	%		0.79	%
Ratio of net expenses to average net assets														
excluding interest expense	0.78	%		0.78	%		0.78	%		0.78	%(d)		0.78	%
Ratio of net investment income to average net														
assets	5.13	%		2.44	%		1.73	%		2.85	%		2.05	%
Portfolio turnover rate (c)	46	%		23	%		38	%		45	%		33	%

Brazil Small-Cap ETF

For the Year Ended December 31,														
	2019			2018			2017			2016		2015		
\$	20.09	•	\$	23.33	•	\$	16.10		\$	10.44		\$	21.23	
		•			•									
	0.58	(a)		0.68	(a)		0.48	(a)		0.51			0.44	
	7.42			(3.34)			7.81			5.83			(10.83)	
	0.11	(e)		_			_			_			_	
	8.11	•		(2.66)	•		8.29			6.34			(10.39)	
		•			•									
	(0.70)			(0.58)			(1.06)			(0.68)			(0.40)	
\$	27.50	•	\$	20.09	•	\$	23.33		\$	16.10		\$	10.44	
	40.81	%(e)	_	(11.66)	%		51.71	%		60.92	%		(48.97)	%
														•
	\$97,624			\$88,397			\$108,484			\$82,898			\$65,264	
	0.73	%		0.73	%		0.68	%		0.69	%		0.72	%
	0.63	%		0.60	%		0.60	%		0.60	%		0.60	%
	0.59	%		0.59	%		0.59	%		0.59	%		0.59	%
	2.52	%		3.25	%		2.24	%		3.14	%		3.29	%
	38	%		45	%		53	%		44	%		57	%
	\$	\$ 20.09 0.58 7.42 0.11 8.11 (0.70) \$ 27.50 40.81 \$97,624 0.73 0.63 0.59 2.52	\$ 20.09 0.58 (a) 7.42 0.11 (e) 8.11 (0.70) \$ 27.50 40.81 %(e) \$97,624 0.73 % 0.63 % 0.59 % 2.52 %	\$ 20.09 \$ 0.58 (a) 7.42 0.11 (e) 8.11 (0.70) \$ 27.50 40.81 %(e) \$97,624 0.73 % 0.63 % 0.59 % 2.52 %	2019 2018 \$ 20.09 \$ 23.33 0.58 (a) 0.68 7.42 (3.34) 0.11 (e) 0.11 (e) - 8.11 (2.66) (0.70) \$ 27.50 (11.66) \$ 20.09 40.81 %(e) (11.66) \$97,624 (11.66) \$88,397 0.73 % (0.73) 0.73 0.63 % (0.60) 0.59 2.52 % (3.34) 3.25	2019 2018 \$ 20.09 \$ 23.33 0.58 (a) 0.68 (a) 7.42 (3.34) 0.11 (e) — 8.11 (2.66) (0.70) \$ 27.50 (11.66) \$ 20.09 40.81 %(e) (11.66) % \$97,624 (11.66) \$88,397 0.73 % (0.73 % (0.73 % (0.60 % (0.60 % (0.59 % (0.	2019 2018 \$ 20.09 \$ 23.33 0.58 (a) 0.68 (a) 7.42 (3.34) 0.11 (e) 8.11 (2.66) (0.70) (0.58) \$ 27.50 \$ 20.09 \$ 20.09 \$ \$ 97,624 \$88,397 0.73 % 0.73 % 0.63 % 0.60 % 0.59 % 0.59 % 2.52 % 3.25 %	2019 2018 2017 \$ 20.09 \$ 23.33 \$ 16.10 0.58 (a) 0.68 (a) 0.48 7.42 (3.34) 7.81 0.11 (e) 8.11 (2.66) 8.29 (0.70) (0.58) (1.06) \$ 27.50 \$ 20.09 \$ 23.33 40.81 %(e) (11.66) % 51.71 \$97,624 \$88,397 \$108,484 0.73 % 0.73 % 0.68 0.63 % 0.60 % 0.60 0.59 % 0.59 % 0.59 2.52 % 3.25 % 2.24	2019 2018 2017 \$ 20.09 \$ 23.33 \$ 16.10 0.58 (a) 0.68 (a) 0.48 (a) 7.42 (3.34) 7.81 0.11 (e) - - 8.11 (2.66) 8.29 (0.70) (0.58) (1.06) \$ 27.50 \$ 20.09 \$ 23.33 40.81 %(e) (11.66) 51.71 % \$97,624 \$88,397 \$108,484 0.73 % 0.73 % 0.68 % 0.63 % 0.60 % 0.60 % 0.59 % 0.59 % 0.59 % 2.52 % 3.25 % 2.24 %	2019 2018 2017 \$ 20.09 \$ 23.33 \$ 16.10 \$ 0.58 (a) 0.68 (a) 0.48 (a) 7.42 (3.34) 7.81 0.11 (e) - - 8.11 (2.66) 8.29 (0.70) (0.58) (1.06) \$ 27.50 \$ 20.09 \$ 23.33 \$ 40.81 %(e) (11.66) \$97,624 \$88,397 \$108,484 0.73 0.63 0.60 0.63 0.60 0.60 0.59 0.59 0.59 2.52 3.25 2.24	2019 2018 2017 2016 \$ 20.09 \$ 23.33 \$ 16.10 \$ 10.44 0.58 (a) 0.68 (a) 0.48 (a) 0.51 7.42 (3.34) 7.81 5.83 0.11 (e) — — — 8.11 (2.66) 8.29 6.34 (0.70) (0.58) (1.06) (0.68) \$ 27.50 \$ 20.09 \$ 23.33 \$ 16.10 40.81 %(e) (11.66) 51.71 % 60.92 \$97,624 \$88,397 \$108,484 \$82,898 0.73 % 0.73 % 0.68 % 0.69 0.63 % 0.60 % 0.60 % 0.60 0.59 % 0.59 % 0.59 % 0.59 2.52 % 3.25 % 2.24 % 3.14	2019 2018 2017 2016 \$ 20.09 \$ 23.33 \$ 16.10 \$ 10.44 0.58 (a) 0.68 (a) 0.48 (a) 0.51 7.42 (3.34) 7.81 5.83 0.11 (e) — — — 8.11 (2.66) 8.29 6.34 (0.70) (0.58) (1.06) (0.68) \$ 27.50 \$ 20.09 \$ 23.33 \$ 16.10 40.81 %(e) (11.66) 51.71 60.92 % \$97,624 \$88,397 \$108,484 \$82,898 0.73 % 0.68 % 0.69 % 0.63 % 0.60 % 0.60 % 0.60 % 0.59 % 0.59 % 0.59 % 0.59 % 2.52 % 3.25 % 2.24 % 3.14 %	2019 2018 2017 2016 \$ 20.09 \$ 23.33 \$ 16.10 \$ 10.44 0.58 (a) 0.68 (a) 0.48 (a) 0.51 7.42 (3.34) 7.81 5.83 0.11 (e) — — — 8.11 (2.66) 8.29 6.34 (0.70) (0.58) (1.06) (0.68) \$ 27.50 \$ 20.09 \$ 23.33 \$ 16.10 \$ \$ 40.81 %(e) (11.66) \$ 51.71 % 60.92 % \$97,624 \$88,397 \$108,484 \$82,898 0.73 0.63 0.60 0.60 % 0.63 0.60 0.60 % 0.69 % 0.59 0.59 0.59 % 0.59 % 2.52 3.25 3.25 2.24 % 3.14 %	2019 2018 2017 2016 2015 \$ 20.09 \$ 23.33 \$ 16.10 \$ 10.44 \$ 21.23 0.58 (a) 0.68 (a) 0.48 (a) 0.51 0.44 7.42 (3.34) 7.81 (5.83) (10.83) 0.11 (e) - - - - - 8.11 (2.66) 8.29 6.34 (10.39) (0.70) (0.58) (1.06) (0.68) (0.40) \$ 27.50 \$ 20.09 \$ 23.33 \$ 16.10 \$ 10.44 40.81 %(e) (11.66) % 51.71 % 60.92 % (48.97) \$97,624 \$88,397 \$108,484 \$82,898 \$65,264 0.73 % 0.73 % 0.68 % 0.69 % 0.72 0.63 % 0.60 % 0.60 % 0.60 % 0.60 0.59 % 0.59 % 0.59 % 0.59 % 0.59 2.52 % 3.25 % 2.24 % 3.14 % 3.29

- (a) Calculated based upon average shares outstanding.
- (b) Total return is calculated assuming an initial investment made at the net asset value at the beginning of year, reinvestment of any dividends and distributions at net asset value on the dividend/distributions payment date and a redemption at the net asset value on the last day of the year. The return does not reflect the deduction of taxes that a shareholder would pay on Fund dividends/distributions or the redemption of Fund Shares.
- (c) Portfolio turnover rates exclude securities received or delivered as a result of processing in-kind capital share transactions.
- (d) Excludes reimbursement from prior year custodial charge of 0.01%.
- (e) For the year ended December 31, 2019, 0.55% of total return, representing \$0.11 per share, consisted of a payment from the Adviser in connection with a reimbursement for an investment loss (See Note 3).

Egypt	Index	ETF
371		

	For the Year Ended December 31,													•	
		2019			2018			2017		2016				2015	•
Net asset value, beginning of year	\$ 28.28		•	\$	32.89	•	\$	26.02	•	\$	39.01		\$	59.95	
Income from investment operations:			•			•			•						•
Net investment income		0.59	(a)		0.60	(a)		0.81	(a)		1.17			0.04	
Net realized and unrealized gain (loss) on															
investments		0.93	(f)		(4.73)			6.31			(14.16)			(20.37)	
Total from investment operations		1.52	•		(4.13)	•		7.12	•		(12.99)			(20.33)	
Less:			•			•			•						
Dividends from net investment income		(0.60)			(0.48)			(0.25)			_			(0.61)	
Net asset value, end of year	\$	29.20		\$	28.28		\$	32.89		\$	26.02		\$	39.01	
Total return (b)		5.42	%		(12.56)	%		27.39	%		(33.30)	%		(33.89)	· %
Ratios/Supplemental Data															
Net assets, end of year (000's)		\$31,394			\$33,224			\$76,459			\$40,985			\$26,329	
Ratio of gross expenses to average net assets		1.11	%		1.19	%		1.09	%		1.14	%		1.07	%
Ratio of net expenses to average net assets		1.01	%		0.98	%		0.94	%		1.01	%		0.98	%
Ratio of net expenses to average net assets															
excluding interest expense		0.94	%		0.94	%		0.94	%		0.94	%		0.94	%
Ratio of net investment income to average net															
assets		1.88	%		1.73	%		2.82	%		1.17	%		0.60	%
Portfolio turnover rate (c)		76	%		41	%		41	%		56	%		57	%

India Growth Leaders ETF(d)

				aiu (alowill Ecuac		11 (a)				
•			For the	ne Y	ear Ended De	cen	nber 31,				
•	2019		2018		2017		2016		2	015	1
Net asset value, beginning of year	\$ 42.36	•	\$ 68.40	•	\$ 41.03	•	\$ 43.66		\$	44.53	,
Income from investment operations:		•				•		•			,
Net investment income (loss)	0.50	(a)	(0.02)	(a)	0.02	(a)	0.39			0.06	(a)
Net realized and unrealized gain (loss) on											
investments	(9.68)		(25.97)		27.42		(2.45)			0.42	
Total from investment operations	(9.18)	•	(25.99)		27.44		(2.06)			0.48	
Less:		•				•		•			'
Dividends from net investment income	(0.42)		(0.05)		(0.07)		(0.57)			(1.35)	
Net asset value, end of year	\$ 32.76		\$ 42.36		\$ 68.40	_	\$ 41.03		\$	43.66	_
Total return (b)	(21.65)	%	(38.00)	%	66.88	%	(4.70)	%		1.07	%
Ratios/Supplemental Data											
Net assets, end of year (000's)	\$122,038		\$187,439		\$405,246		\$183,627		\$	171,370	
Ratio of gross expenses to average net assets	0.86	%	0.83	%	0.72	%	0.78	%		0.78	%
Ratio of net expenses to average net assets	0.86	%	0.83	%	0.72	%	0.78	%		0.78	%
Ratio of net expenses to average net assets											
excluding interest expense	0.83	%	0.80	%	0.70	%	0.78	%(e)		0.75	%
Ratio of net investment income (loss) to average											
net assets	1.35	%	(0.03)	%	0.04	%	0.96	%		0.13	%
Portfolio turnover rate (c)	51	%	39	%	42	%	29	%		40	%

- (a) Calculated based upon average shares outstanding.
- (b) Total return is calculated assuming an initial investment made at the net asset value at the beginning of year, reinvestment of any dividends and distributions at net asset value on the dividend/distributions payment date and a redemption at the net asset value on the last day of the year. The return does not reflect the deduction of taxes that a shareholder would pay on Fund dividends/distributions or the redemption of Fund Shares.
- (c) Portfolio turnover rates exclude securities received or delivered as a result of processing in-kind capital share transactions.
- (d) Represents consolidated Financial Highlights.
- e) Excludes reimbursement from prior year custodial charge of 0.01%.
- (f) The amount shown for a share outstanding does not correspond with the aggregate net gain (loss) on investments for the period due to the timing of sales and repurchases of shares in relation to fluctuating market values of the investments of the Fund.

lonesia	

	For the Year Ended December 31,													•	
		2019			2018			2017			2016			2015	•
Net asset value, beginning of year	\$	21.85	•	\$	24.75	•	\$	21.31	•	\$	18.36	'	\$	24.32	•
Income from investment operations:						•									•
Net investment income		0.40	(a)		0.36	(a)		0.35	(a)		0.28			0.47	
Net realized and unrealized gain (loss) on															
investments		0.90			(2.78)			3.55			2.92			(5.98)	_
Total from investment operations		1.30		_	(2.42)			3.90			3.20			(5.51)	_
Less:															
Dividends from net investment income		(0.47)			(0.48)			(0.46)			(0.25)			(0.45)	_
Net asset value, end of year	\$	22.68		\$	21.85		\$	24.75		\$	21.31		\$	18.36	_
Total return (b)		5.97	%		(9.79)	%		18.35	%		17.49	%		(22.69)	%
Ratios/Supplemental Data															
Net assets, end of year (000's)		\$40,826			\$44,801			\$61,864			\$85,240			\$86,293	
Ratio of gross expenses to average net assets		0.80	%		0.75	%		0.73	%		0.68	%		0.72	%
Ratio of net expenses to average net assets		0.57	%		0.57	%		0.57	%		0.58	%		0.58	%
Ratio of net expenses to average net assets															
excluding interest expense		0.57	%		0.57	%		0.57	%		0.57	%		0.57	%
Ratio of net investment income to average net															
assets		1.78	%		1.61	%		1.53	%		1.05	%		1.65	%
Portfolio turnover rate (c)		10	%		14	%		14	%		12	%		11	%

					Is	rael ETF						
			For th	e Ye	ear l	Ended De	cem	ber	31,			•
	2019		2018			2017		2016			2015	,
Net asset value, beginning of year	\$ 28.05	_	\$ 30.37	_	\$	26.84		\$	28.81		\$ 29.56	
Income from investment operations:												
Net investment income	0.19	(a)	0.27	(a)		0.30	(a)		0.27		0.32	
Net realized and unrealized gain (loss) on												
investments	7.27		(2.38)			3.71			(1.80)		(0.69)	
Total from investment operations	7.46		(2.11)	_		4.01	•		(1.53)		(0.37)	
Less:		_		_			•					
Dividends from net investment income	(0.48)		(0.21)			(0.48)			(0.26)		(0.38)	
Distributions from net realized capital gains	_		_			_			_		_	
Return of capital	_		_			_			(0.18)		_	
Total dividends and distributions	(0.48)		(0.21)			(0.48)			(0.44)		(0.38)	
Net asset value, end of year	\$ 35.03		\$ 28.05		\$	30.37		\$	26.84		\$ 28.81	
Total return (b)	26.64	%	(6.94)	%		14.96	%		(5.34)	%	(1.27)	%
Ratios/Supplemental Data												
Net assets, end of year (000's)	\$57,808		\$46,285			\$42,521			\$36,236		\$46,091	
Ratio of gross expenses to average net assets	0.94	%	1.02	%		0.92	%		0.92	%	0.85	%
Ratio of net expenses to average net assets	0.62	%	0.60	%		0.59	%		0.60	%	0.59	%
Ratio of net expenses to average net assets												
excluding interest expense	0.59	%	0.59	%		0.59	%		0.59	%	0.59	%
Ratio of net investment income to average net												
assets	0.60	%	0.85	%		1.04	%		0.94	%	1.04	%
Portfolio turnover rate (c)	14	%	23	%		21	%		19	%	18	%

⁽a) Calculated based upon average shares outstanding.

⁽b) Total return is calculated assuming an initial investment made at the net asset value at the beginning of year, reinvestment of any dividends and distributions at net asset value on the dividend/distributions payment date and a redemption at the net asset value on the last day of the year. The return does not reflect the deduction of taxes that a shareholder would pay on Fund dividends/distributions or the redemption of Fund Shares.

⁽c) Portfolio turnover rates exclude securities received or delivered as a result of processing in-kind capital share transactions.

Russia ETF	
------------	--

	Tussia ETI												
			For th	e Y	ear Ended De	cem	nber 31,			_			
	2019		2018		2017		2016		2015	-			
Net asset value, beginning of year	\$ 18.79	•	\$ 21.14	•	\$ 21.09		\$ 14.69		\$ 15.17	-			
Income from investment operations:	,	•		•	,					-			
Net investment income	1.20	(a)	0.88	(a)	0.71	(a)	0.38		0.50				
Net realized and unrealized gain (loss) on													
investments	6.39		(2.26)		0.25		6.36		(0.46)				
Total from investment operations	7.59	•	(1.38)	•	0.96	_	6.74		0.04	-			
Less:		•		•						•			
Dividends from net investment income	(1.42)		(0.97)		(0.91)		(0.34)		(0.52)				
Net asset value, end of year	\$ 24.96		\$ 18.79		\$ 21.14		\$ 21.09		\$ 14.69	-			
Total return (b)	40.40	%	(6.47)	%	4.62	%	45.91	%	0.39	%			
Ratios/Supplemental Data													
Net assets, end of year (000's)	\$1,281,927		\$1,325,621		\$1,806,708		\$2,605,165		\$1,735,849				
Ratio of gross expenses to average net assets	0.67	%	0.65	%	0.72	%	0.79	%	0.72	%			
Ratio of net expenses to average net assets	0.67	%	0.65	%	0.67	%	0.65	%	0.63	%			
Ratio of net expenses to average net assets													
excluding interest expense and a portion of													
depositary receipt fees (d)	0.65	%	0.64	%	0.66	%	0.65	%	0.62	%			
Ratio of net investment income to average net													
assets	5.40	%	4.09	%	3.40	%	2.48	%	2.98	%			
Portfolio turnover rate (c)	15	%	20	%	15	%	22	%	33	%			

Russia	Small	-Can	FTF

	nussia Sinaii-Cap ETF												
	For the Year Ended December 31,												
	2019		2018			2017			2016			2015	,
Net asset value, beginning of year	\$ 27.61		\$	40.68		\$	38.04	•	\$	19.31	'	\$ 19.60	
Income from investment operations:													
Net investment income	1.53	(a)		1.17	(a)		1.17	(a)		0.77		0.38	
Net realized and unrealized gain (loss) on													
investments	8.45			(13.02)			2.94			18.77		(0.29)	
Total from investment operations	9.98			(11.85)			4.11			19.54		0.09	
Less:													
Dividends from net investment income	(1.65)			(1.22)			(1.47)			(0.81)		(0.38)	
Net asset value, end of year	\$ 35.94	_	\$	27.61		\$	40.68		\$	38.04		\$ 19.31	
Total return (b)	36.17	%		(29.09)	%		11.01	%		101.07	%	0.48	%
Ratios/Supplemental Data													
Net assets, end of year (000's)	\$35,336			\$32,677			\$58,312			\$88,755		\$35,392	
Ratio of gross expenses to average net assets	1.20	%		0.94	%		0.82	%		0.86	%	1.19	%
Ratio of net expenses to average net assets	0.77	%		0.76	%		0.76	%		0.75	%	0.69	%
Ratio of net expenses to average net assets													
excluding interest expense and a portion of													
depositary receipt fees (e)	0.75	%		0.75	%		0.75	%		0.73	%	0.67	%
Ratio of net investment income to average net													
assets	4.67	%		3.22	%		2.87	%		3.28	%	1.58	%
Portfolio turnover rate (c)	30	%		49	%		39	%		72	%	30	%

⁽a) Calculated based upon average shares outstanding.

⁽b) Total return is calculated assuming an initial investment made at the net asset value at the beginning of year, reinvestment of any dividends and distributions at net asset value on the dividend/distributions payment date and a redemption at the net asset value on the last day of the year. The return does not reflect the deduction of taxes that a shareholder would pay on Fund dividends/distributions or the redemption of Fund Shares.

⁽c) Portfolio turnover rates exclude securities received or delivered as a result of processing in-kind capital share transactions.

⁽d) Effective May 1, 2016, the ratio excludes depositary receipt fees in excess of 0.10% of average daily net assets.

⁽e) Effective May 1, 2016, the ratio excludes depositary receipt fees in excess of 0.08% of average daily net assets.

	For the Year Ended December 31,												,		
	2019			2018			2017			2016			2015		
Net asset value, beginning of year	\$	14.84	•	\$	17.45	•	\$	12.97		\$	14.78		\$	18.84	
Income from investment operations:			•			•									
Net investment income		0.14	(a)		0.17	(a)		0.20	(a)		0.39			0.55	
Net realized and unrealized gain (loss) on															
investments		1.19			(2.66)			4.46			(1.83)			(4.11)	
Total from investment operations		1.33	•		(2.49)	•		4.66			(1.44)			(3.56)	
Less:			•			•									
Dividends from net investment income		(0.12)			(0.12)			(0.18)			(0.37)			(0.50)	
Return of capital		_			_			_	(d)		_			_	
Total dividends		(0.12)	•		(0.12)	•		(0.18)			(0.37)			(0.50)	
Net asset value, end of year	\$	16.05		\$	14.84	_	\$	17.45		\$	12.97		\$	14.78	
Total return (b)		8.86	%		(14.15)	%		35.76	%		(9.78)	%		(18.87)	%
Ratios/Supplemental Data															
Net assets, end of year (000's)	\$4	442,960		9	\$317,669		(\$349,029		\$	257,549		(\$379,231	
Ratio of gross expenses to average net assets		0.66	%		0.68	%		0.66	%		0.66	%		0.67	%
Ratio of net expenses to average net assets		0.66	%		0.68	%		0.66	%		0.66	%		0.67	%
Ratio of net expenses to average net assets															
excluding interest expense		0.63	%		0.64	%		0.63	%		0.63	%		0.65	%
Ratio of net investment income to average net															
assets		0.89	%		0.98	%		1.37	%		2.14	%		3.29	%
Portfolio turnover rate (c)		33	%		49	%		50	%		47	%		67	%

⁽a) Calculated based upon average shares outstanding.

⁽b) Total return is calculated assuming an initial investment made at the net asset value at the beginning of year, reinvestment of any dividends and distributions at net asset value on the dividend/distributions payment date and a redemption at the net asset value on the last day of the year. The return does not reflect the deduction of taxes that a shareholder would pay on Fund dividends/distributions or the redemption of Fund Shares.

⁽c) Portfolio turnover rates exclude securities received or delivered as a result of processing in-kind capital share transactions.

⁽d) Amount represents less than \$0.005 per share.

PREMIUM/DISCOUNT INFORMATION

Information regarding how often the closing trading price of the Shares of each Fund was above (i.e., at a premium) or below (i.e., at a discount) the NAV of the Fund for the most recently completed year and the most recently completed quarter(s), as well as for each of the four previous calendar quarters, when available, can be found at www.vaneck.com.

GENERAL INFORMATION

CONTINUOUS OFFERING

The method by which Creation Units are created and traded may raise certain issues under applicable securities laws. Because new Creation Units are issued and sold by the Trust on an ongoing basis, a "distribution," as such term is used in the Securities Act, may occur at any point. Broker dealers and other persons are cautioned that some activities on their part may, depending on the circumstances, result in their being deemed participants in a distribution in a manner which could render them statutory underwriters and subject them to the prospectus delivery and liability provisions of the Securities Act.

For example, a broker dealer firm or its client may be deemed a statutory underwriter if it takes Creation Units after placing an order with the Distributor, breaks them down into constituent Shares, and sells such Shares directly to customers, or if it chooses to couple the creation of a supply of new Shares with an active selling effort involving solicitation of secondary market demand for Shares. A determination of whether one is an underwriter for purposes of the Securities Act must take into account all the facts and circumstances pertaining to the activities of the broker dealer or its client in the particular case, and the examples mentioned above should not be considered a complete description of all the activities that could lead to a categorization as an underwriter.

Broker dealers who are not "underwriters" but are participating in a distribution (as contrasted to ordinary secondary trading transactions), and thus dealing with Shares that are part of an "unsold allotment" within the meaning of Section 4(a)(3)(C) of the Securities Act, would be unable to take advantage of the prospectus delivery exemption provided by Section 4(a)(3) of the Securities Act. This is because the prospectus delivery exemption in Section 4(a)(3) of the Securities Act is not available in respect of such transactions as a result of Section 24(d) of the 1940 Act. As a result, broker dealer firms should note that dealers who are not underwriters but are participating in a distribution (as contrasted with ordinary secondary market transactions) and thus dealing with the Shares that are part of an overallotment within the meaning of Section 4(a)(3)(A) of the Securities Act would be unable to take advantage of the prospectus delivery exemption provided by Section 4(a)(3) of the Securities Act. Firms that incur a prospectus delivery obligation with respect to Shares are reminded that, under Rule 153 of the Securities Act, a prospectus delivery obligation under Section 5(b)(2) of the Securities Act owed to an exchange member in connection with a sale on the Exchange is satisfied by the fact that the prospectus is available at the Exchange upon request. The prospectus delivery mechanism provided in Rule 153 is only available with respect to transactions on an exchange.

In addition, certain affiliates of the Funds and the Adviser may purchase and resell Fund Shares pursuant to this Prospectus.

OTHER INFORMATION

The Trust was organized as a Delaware statutory trust on March 15, 2001. Its Declaration of Trust currently permits the Trust to issue an unlimited number of Shares of beneficial interest. If shareholders are required to vote on any matters, each Share outstanding would be entitled to one vote. Annual meetings of shareholders will not be held except as required by the 1940 Act and other applicable law. See the Funds' SAI for more information concerning the Trust's form of organization. Section 12(d)(1) of the 1940 Act restricts investments by investment companies in the securities of other investment companies, including Shares of a Fund. Registered investment companies are permitted to invest in the Funds beyond the limits set forth in Section 12(d)(1) subject to certain terms and conditions set forth in an SEC exemptive order issued to the Trust, including that such investment companies enter into an agreement with the Funds.

The Prospectus, SAI and any other Fund communication do not create any contractual obligations between the Funds' shareholders and the Trust, the Funds, the Adviser and/or the Trustees. Further, shareholders are not intended third party beneficiaries of any contracts entered into by (or on behalf of) any Fund, including contracts with the Adviser or other parties who provide services to the Fund.

Dechert LLP serves as counsel to the Trust, including the Funds. Ernst & Young LLP serves as the Trust's independent registered public accounting firm and will audit the Fund's financial statements annually.

ADDITIONAL INFORMATION

This Prospectus does not contain all the information included in the Registration Statement filed with the SEC with respect to the Funds' Shares. The Funds' Registration Statement, including this Prospectus, the Funds' SAI and the exhibits are available on the EDGAR database at the SEC's website (http://www.sec.gov), and copies may be obtained, after paying a duplicating fee, by electronic request at the following email address: publicinfo@sec.gov.

The SAI for the Funds, which has been filed with the SEC, provides more information about the Funds. The SAI for the Funds is incorporated herein by reference and is legally part of this Prospectus. Additional information about the Funds' investments is available in each Fund's annual and semi-annual reports to shareholders. In each Fund's annual report, you will find a discussion of the market conditions and investment strategies that significantly affected the Fund's performance during its last fiscal year. The SAI and the Funds' annual and semi-annual reports may be obtained without charge by writing to the Funds at Van Eck Securities Corporation, the Funds' Distributor, at 666 Third Avenue, 9th Floor, New York, New York 10017 or by calling the Distributor at the following number: Investor Information: 800.826.2333.

Shareholder inquiries may be directed to the Funds in writing to 666 Third Avenue, 9th Floor, New York, New York 10017 or by calling 800.826.2333.

The Funds' SAI is available at www.vaneck.com.

(Investment Company Act file no. 811-10325)

For more detailed information about the Funds, see the SAI dated May 1, 2020, as may be supplemented from time to time. Additional information about each of the Funds' investments is or will be available in each Fund's annual and semi-annual reports to shareholders. In each Fund's annual report, you will find a discussion of the market conditions and investment strategies that significantly affected each Fund's performance during its last fiscal year.

Call VanEck at 800.826.2333 to request, free of charge, the annual or semi-annual reports, the SAI, or other information about the Funds or to make shareholder inquiries. You may also obtain the SAI or a Fund's annual or semi-annual reports, when available, by visiting the VanEck website at www.vaneck.com.

Reports and other information about the Funds are available on the EDGAR Database on the SEC's internet site at http://www.sec.gov. In addition, copies of this information may be obtained, after paying a duplicating fee, by electronic request at the following email address: publicinfo@sec.gov.



Transfer Agent: State Street Bank and Trust Company SEC Registration Number: 333-123257 1940 Act Registration Number: 811-10325